

KCMS Application Developer's Guide

Sun Microsystems, Inc. 4150 Network Circle Santa Clara, CA 95054 U.S.A.

Part No: 816-1325-10 May 2002 Copyright 2002 Sun Microsystems, Inc. 4150 Network Circle, Santa Clara, CA 95054 U.S.A. All rights reserved.

This product or document is protected by copyright and distributed under licenses restricting its use, copying, distribution, and decompilation. No part of this product or document may be reproduced in any form by any means without prior written authorization of Sun and its licensors, if any. Third-party software, including font technology, is copyrighted and licensed from Sun suppliers.

Parts of the product may be derived from Berkeley BSD systems, licensed from the University of California. UNIX is a registered trademark in the U.S. and other countries, exclusively licensed through X/Open Company, Ltd.

Sun, Sun Microsystems, the Sun logo, docs.sun.com, AnswerBook, AnswerBook2, and Solaris are trademarks, registered trademarks, or service marks of Sun Microsystems, Inc. in the U.S. and other countries. All SPARC trademarks are used under license and are trademarks or registered trademarks of SPARC International, Inc. in the U.S. and other countries. Products bearing SPARC trademarks are based upon an architecture developed by Sun Microsystems. Inc.

The OPEN LOOK and Sun^{TM} Graphical User Interface was developed by Sun Microsystems, Inc. for its users and licensees. Sun acknowledges the pioneering efforts of Xerox in researching and developing the concept of visual or graphical user interfaces for the computer industry. Sun holds a non-exclusive license from Xerox to the Xerox Graphical User Interface, which license also covers Sun's licensees who implement OPEN LOOK GUIs and otherwise comply with Sun's written license agreements.

Federal Acquisitions: Commercial Software-Government Users Subject to Standard License Terms and Conditions.

DOCUMENTATION IS PROVIDED "AS IS" AND ALL EXPRESS OR IMPLIED CONDITIONS, REPRESENTATIONS AND WARRANTIES, INCLUDING ANY IMPLIED WARRANTY OF MERCHANTABILITY, FITNESS FOR A PARTICULAR PURPOSE OR NON-INFRINGEMENT, ARE DISCLAIMED, EXCEPT TO THE EXTENT THAT SUCH DISCLAIMERS ARE HELD TO BE LEGALLY INVALID.

Copyright 2002 Sun Microsystems, Inc. 4150 Network Circle, Santa Clara, CA 95054 U.S.A. Tous droits réservés

Ce produit ou document est protégé par un copyright et distribué avec des licences qui en restreignent l'utilisation, la copie, la distribution, et la décompilation. Aucune partie de ce produit ou document ne peut être reproduite sous aucune forme, par quelque moyen que ce soit, sans l'autorisation préalable et écrite de Sun et de ses bailleurs de licence, s'il y en a. Le logiciel détenu par des tiers, et qui comprend la technologie relative aux polices de caractères, est protégé par un copyright et licencié par des fournisseurs de Sun.

Des parties de ce produit pourront être dérivées du système Berkeley BSD licenciés par l'Université de Californie. UNIX est une marque déposée aux Etats-Unis et dans d'autres pays et licenciée exclusivement par X/Open Company, Ltd.

Sun, Sun Microsystems, le logo Sun, docs.sun.com, AnswerBook, AnswerBook2, et Solaris sont des marques de fabrique ou des marques déposées, ou marques de service, de Sun Microsystems, Inc. aux Etats-Unis et dans d'autres pays. Toutes les marques SPARC sont utilisées sous licence et sont des marques de fabrique ou des marques déposées de SPARC International, Inc. aux États-Unis et dans d'autres pays. Les produits portant les marques SPARC sont basés sur une architecture développée par Sun Microsystems, Inc.

L'interface d'utilisation graphique OPEN LOOK et SunTM a été développée par Sun Microsystems, Inc. pour ses utilisateurs et licenciés. Sun reconnaît les efforts de pionniers de Xerox pour la recherche et le développement du concept des interfaces d'utilisation visuelle ou graphique pour l'industrie de l'informatique. Sun détient une licence non exclusive de Xerox sur l'interface d'utilisation graphique Xerox, cette licence couvrant également les licenciés de Sun qui mettent en place l'interface d'utilisation graphique OPEN LOOK et qui en outre se conforment aux licences écrites de Sun.

CETTE PUBLICATION EST FOURNIE "EN L'ETAT" ET AUCUNE GARANTIE, EXPRESSE OU IMPLICITE, N'EST ACCORDEE, Y COMPRIS DES GARANTIES CONCERNANT LA VALEUR MARCHANDE, L'APTITUDE DE LA PUBLICATION A REPONDRE A UNE UTILISATION PARTICULIERE, OU LE FAIT QU'ELLE NE SOIT PAS CONTREFAISANTE DE PRODUIT DE TIERS. CE DENI DE GARANTIE NE S'APPLIQUERAIT PAS, DANS LA MESURE OU IL SERAIT TENU JURIDIQUEMENT NUL ET NON AVENU.





Contents

Preface 13

New Features

1 Introduction In This Chapter KCMS Architecture Applications 22 "C" API 22 KCMS Framework 23 **Profiles** 23 Graphics and Imaging Libraries Color Management Modules KCMS File System **Profiles** 27 In This Chapter What Is a Profile? What Is Your Interest in Profiles? Profile Types 29 Device Color Profile 30 Color Space Profile Effects Color Profile Complete Color Profile KCMS API Functional Overview 31

19

```
Typical Profile Operations Using the KCMS API
                                             32
   Getting and Setting Profile Attributes
   Loading and Saving Profiles
   Example: Using Profiles to Convert Color Data
                                                33
   Associating Profiles with Devices
   Using Color Space Profiles
Advanced Profile Operations Using the KCMS API
                                                37
                     37
   Operation Hints
   Content Hints
   Freeing Profiles
                    38
   Managing Profile Memory
   Optimizing Profiles
   Characterizing and Calibrating Profiles
                                         39
Data Structures
                 41
In This Chapter
                 41
Macros
Constants
            41
Data Types
             42
   KcsAttributeBase
                          42
   KcsAttributeName
                          43
                          43
   KcsAttributeType
   KcsAttributeValue
                           44
   KcsAttrSpace
   KcsCalibrationData
   KcsCallbackFunction
                                  49
   KcsCharacterizationData
   KcsColorSample
                        49
   KcsComponent
   KcsCreationDesc
                        51
   KcsCreationType
                        52
   KcsErrDesc
   KcsEvalSpeed
                     52
   KcsFileId
```

KcsFunction
KcsIdent 54
KcsLoadHints

54

KcsMeasurementBase KcsMeasurementSample KcsOperationType KcsOptimizationType KcsPixelLayout KcsPixelLayoutSpeeds 65 KcsProfileDesc KcsWindowProfile KcsProfileId 67 KcsProfileType KcsSampleType KcsStatusId

Functions 71

71 In This Chapter

KcsAvailable() 71 KcsConnectProfiles() 72 KcsCreateProfile() 75 KcsEvaluate() KcsFreeProfile() 79 KcsGetAttribute() KcsGetLastError() KcsLoadProfile() 83 KcsModifyLoadHints() 87 KcsOptimizeProfile() 89 KcsSaveProfile() KcsSetAttribute() 92 KcsSetCallback() KcsUpdateProfile() 97

KCMS Profile Attributes 103

In This Chapter 103 Using the Attribute Name 103 Interpreting the Attribute Value Required and Optional Attributes 104 Names of CMM-Specific Attributes 104 Required ICC Attributes

107 Input Profile 108 Display Profile 109 Output Profile Additional Profile Formats 110 List of All Attributes Attribute Types 114 Constants 114 Signatures 115 Color Space Signature 118 119 Other Enums 121 Arrays of Numbers Attribute Type Definitions 128 **Attribute Types** 128 CMM-Specific Attribute Definitions 132

6 Warning and Error Messages 135

Attribute Definitions

In This Chapter 135
Warnings 135
Errors 136
Localizing Status Messages 140

Glossary 141

Index 151

Tables

TABLE 1-1	Optional Imaging and Graphics Libraries 23
TABLE 1-2	KCMS Directories 24
TABLE 2-1	KCMS and ICC Profile Format Equivalents 29
TABLE 2-2	KCMS API Functions 31
TABLE 3-1	KcsFunction Bit Constants 53
TABLE 3-2	Bit Positions and Masks for Load Hints 54
TABLE 3-3	Bit Mask Values for Load Hints 56
TABLE 3-4	KcsSampleType Constants 68
TABLE 4-1	KcsAvailable() Arguments 72
TABLE 4-2	KcsAvailable() Return Strings 72
TABLE 4-3	KcsConnectProfiles() Arguments 73
TABLE 4-4	KcsConnectProfiles() Return Strings 73
TABLE 4-5	KcsCreateProfile() Arguments 75
TABLE 4-6	KcsCreateProfile() Return Strings 76
TABLE 4-7	KcsEvaluate() Arguments 77
TABLE 4-8	KcsEvaluate() Return Strings 77
TABLE 4-9	KcsFreeProfile() Arguments 79
TABLE 4-10	KcsConnectProfiles() Return Strings 79
TABLE 4-11	KcsGetAttribute() Arguments 80
TABLE 4-12	KcsGetAttribute() Return Strings 80
TABLE 4-13	KcsGetLastError() Arguments 83
TABLE 4-14	KcsGetLastError() Return Strings 83
TABLE 4-15	KcsLoadProfile() Arguments 84
TABLE 4-16	KcsConnectProfiles() Return Strings 85
TABLE 4-17	KcsModifyLoadHints() Arguments 87
TABLE 4-18	KcsModifyLoadHints() Return Strings 88

TABLE 4-19	KcsOptimizeProfile() Arguments 89	
TABLE 4-20	KcsOptimizeProfile() Return Strings 90	
TABLE 4-21	KcsSaveProfile() Arguments 91	
TABLE 4-22	KcsSaveProfile() Return Strings 91	
TABLE 4-23	KcsSetAttribute() Arguments 93	
TABLE 4-24	KcsConnectProfiles() Return Strings 93	
TABLE 4-25	KcsSetCallback() Arguments 96	
TABLE 4-26	KcsSetCallback() Return Strings 96	
TABLE 4-27	KcsUpdateProfile() Arguments 98	
TABLE 4-28	KcsUpdateProfile() Return Strings 99	
TABLE 5-1	Attributes Required Depending on Interpretation	106
TABLE 6-1	Warning Codes 135	
TABLE 6-2	Error Codes 136	

Figures

FIGURE 1-1	KCMS Architecture 21	
FIGURE 2–1	Converting Color Data From a Scanner to a Monitor 33	
FIGURE 2–2	Building a CCP From Two DCPs 34	
FIGURE 2–3	Profile Load Hint Operations 35	
FIGURE 3–1	24-bit Color Component-Interleaved Data for RGB Pixel Image	64

Examples

```
Simple Color Data Conversion
EXAMPLE 2-1
            Connecting a DCP and CSP
EXAMPLE 2-2
            KcsAttributeValue
EXAMPLE 3-1
EXAMPLE 3-2
            KcsCallbackFunction()
            Load Hint Bit Mask Combinations
EXAMPLE 3-3
EXAMPLE 3-4
            Component-Interleaved, 3-by-7 Layout
EXAMPLE 4-1
            KcsConnectProfiles()
            KcsCreateProfile()
EXAMPLE 4-2
EXAMPLE 4-3
            KcsEvaluate()
            KcsFreeProfile()
EXAMPLE 4-4
EXAMPLE 4-5
            KcsGetAttribute()
            KcsGetLastError()
                                   83
EXAMPLE 4-6
EXAMPLE 4-7
            KcsLoadProfile()
EXAMPLE 4-8
            KcsModifyLoadHints()
                                       88
EXAMPLE 4-9
            KcsOptimizeProfile()
EXAMPLE 4-10 KcsSaveProfile()
EXAMPLE 4-11 KcsSetAttribute()
EXAMPLE 4-12 KcsSetCallback()
EXAMPLE 4-13 KcsUpdateProfile()
EXAMPLE 5-1
            \verb"icSigNumTag" and \verb"icSigListTag"
                                               105
```

Preface

The KCMS Application Developer's Guide describes the Kodak Color Management System (KCMSTM) framework C-language application programming interface (API). The KCMS framework enables the accurate reproduction, and improves the appearance of, digital color images on desktop computers and associated peripherals. With the framework's "C" API, you can write applications that perform correct color conversions and manipulations.

Who Should Use This Guide

The intended audience of this guide is the professional programmer who is fluent in the C programming language and writing an application that:

- Uses color data
- Prints images
- Is an imaging tool
- Uses PhotoCD

Note – Although the KCMS API is a "C" language interface to the KCMS framework, you can write your application in other languages such as C++ by following the guidelines for making C-language calls.

Before You Read This Guide

Check the following documentation for any corrections or updates to the information in this guide.

See the online SUNWrdm packages for information on bugs and issues, engineering news, and patches. For Solaris installation bugs and for late-breaking bugs, news, and patch information, see the Solaris 9 Installation Guide.

For SPARCTM systems, consult any updates your hardware manufacturer provided.

Although you do not have to be a color scientist to write applications with the KCMS API, a certain amount of color literacy is helpful. Table P-1 lists two white papers that contain some basic information on color and KCMS. The files are located on-line in the /usr/openwin/demo/kcms/docs/directory.

TABLE P-1 KCMS White Papers

File Name	Title
kcms-wp.ps	An Introduction to the Kodak Color Management System
kcms-wp-solaris.ps	Kodak Color Management System

The KCMS framework this guide describes uses the International Color Consortium (ICC) format as the default format for color manipulation. For details on ICC, you should read the International Color Consortium Profile Format Specification. The ICC profile format specification is located by default in the icc.ps file in the opt/SUNWsdk/kcms/doc directory. This is the specification to which this version of KCMS conforms. For the most current version of the ICC specification, see the web site at http://www.color.org.

Related Books

The following manuals will help you further understand the Driver Developer Kit (DDK) portion of the KCMS software product.

- KCMS CMM Developer's Guide
- KCMS CMM Reference Manual
- KCMS Test Suite User's Guide

The following manuals will help you further understand the Calibrator Tool portion of the KCMS software product.

■ Solaris Advanced User's Guide

In Chapter 10, "Customizing Your Environment," there is a section called "Calibrating Your Monitor." The section tells you how to adjust your viewing environment and how to calibrate your monitor with Calibrator Tool.

■ KCMS Calibrator Tool Loadable Interface Guide

This guide will help you further understand the API to the Calibrator Tool. You can tailor the Calibrator Tool for your specific calibrator hardware and software with this API.

How This Guide Is Organized

This guide consists of the following chapters and appendix:

- Chapter 1 explains the KCMS architecture and programming environment.
- Chapter 2 explains profiles, which are the focus of your programming efforts with the KCMS framework.
- Chapter 3 describes the data structures of the KCMS framework.
- Chapter 4 details each KCMS "C" API function.
- Chapter 5 details each profile attribute (tag).
- Chapter 6 describes status codes (error and warning messages) returned by the KCMS framework functions.

KCMS Naming Conventions

The KCMS "C" API naming conventions shown in Table P–2 are used throughout the KCMS framework and this guide.

TABLE P-2 API Naming Conventions

Item	Convention	Examples
Attribute names	ICC profile format attribute names begin with "ic"—ic <attributename></attributename>	icHeader

TABLE P–2 API Naming Conventions (Continued)

Item	Convention	Examples
Data	ICC profile format data structures	icTextDescription
structures	begin with "ic". All other data	KcsCalibrationData
Typedefs	structures, typedefs, and constants are KCMS specific and begin with	
Constants	"Kcs"—Kcs <typedefname></typedefname>	
Functions	Each significant word in a function name is capitalized. Intervening spaces are removed—Kcs <functionname>()</functionname>	<pre>KcsConnectProfiles()</pre>
Macros	Macros are KCMS specific and are capitalized—KCS_ <macro_name></macro_name>	KCS_DEFAULT_ATTRIB_COUNT
Status codes	All status codes are capitalized and have the format KCS_ <status_code></status_code>	KCS_PROF_ID_BAD

Note – Historically KCMS was referred to by the abbreviation *KCS* (or *Kcs*). This abbreviation has been carried forward as the prefix in KCMS data type names, for example, KcsCalibrationData.

Equivalent Terms in This Guide

For historic reasons, this guide uses several equivalent Kodak and ICC terms. The terms evolved at different times. Development of the ICC specification introduced new ICC terms with meanings the same as (or similar to) already existing Kodak terms.

You should be familiar with the terms listed in Table P–3, as you will encounter them in the ICC specification and KCMS color management documentation, as well as in the KCMS header files and example programs. The terms are defined as they are introduced in this guide.

TABLE P-3 Equivalent ICC and Kodak Terms

Kodak Term	ICC Term
attribute	tag
device color profile (DCP)	input, display, or output profile

TABLE P-3 Equivalent ICC and Kodak Terms	(Continued)
Kodak Term	ICC Term
effects color profile (ECP)	abstract profile
complete color profile (CCP)	device link profile
reference color space (RCS)	profile connection space (PCS)

Note – The text in this guide uses the term *attribute* instead of *tag*, (but code examples and header files may use *tag* for the historic reasons previously mentioned).

Accessing Sun Documentation Online

The docs.sun.comSM Web site enables you to access Sun technical documentation online. You can browse the docs.sun.com archive or search for a specific book title or subject. The URL is http://docs.sun.com.

Typographic Conventions

The following table describes the typographic changes used in this book.

TABLE P-4 Typographic Conventions

Typeface or Symbol	Meaning	Example
AaBbCc123	The names of commands, files, and directories; on-screen computer output	Edit your .login file. Use ls -a to list all files. machine_name% you have mail.
AaBbCc123	What you type, contrasted with on-screen computer output	machine_name% su Password:
AaBbCc123	Command-line placeholder: replace with a real name or value	To delete a file, type rm <i>filename</i> .

 TABLE P-4 Typographic Conventions
 (Continued)

Typeface or Symbol	Meaning	Example
AaBbCc123	Book titles, new words, or terms, or	Read Chapter 6 in <i>User's Guide</i> .
	words to be emphasized.	These are called <i>class</i> options.
		You must be <i>root</i> to do this.

Shell Prompts in Command Examples

The following table shows the default system prompt and superuser prompt for the C shell, Bourne shell, and Korn shell.

TABLE P-5 Shell Prompts

Shell	Prompt
C shell prompt	machine_name%
C shell superuser prompt	machine_name#
Bourne shell and Korn shell prompt	\$
Bourne shell and Korn shell superuser prompt	#

New Features

Multithread Safe

In this release, KCMS supports multithread programs; it is multithread safe (MT safe). If your application uses multithread capabilities you do not need to put locks around KCMS library calls.

Introduction

In This Chapter

This chapter introduces you to the Kodak Color Management System (KCMS) product. It describes each of the components of the KCMS architecture and tells you about programming requirements and hints when writing your KCMS application.

KCMS Architecture

The KCMS architecture provides a way to encapsulate specific color management functions in color profiles. Figure 1–1 illustrates the architecture of the KCMS environment. Each segment filled with gray is supplied by Sun. These are the default components. The other segments, filled with white, are components that you can add to your development environment.

Each component is discussed further in the following sections.

Note – Sun supplies the XIL™ imaging library. KCMS is integrated into this library.

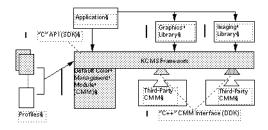


FIGURE 1-1 KCMS Architecture

Applications

At the top of the hierarchy are applications. Using the KCMS "C" API to the KCMS framework, you can write an application that:

- Uses color data
- **Prints**
- Is an imaging tool
- Uses PhotoCD

Applications connect color profiles to provide a variety of new forms, thus minimizing the task of predefining all possibilities. With the 14 available KCMS API functions, your application can load, create, and update profiles, connect and optimize profiles, and then process data through the result. (For a summary description of each KCMS API function, see "KCMS API Functional Overview" on page 31.)

"C" API

The KCMS "C" API provides functions for your application to communicate with the KCMS framework and color management modules (CMMs). The API is a portable programming interface that allows applications to manipulate color profiles and to use them to correct color data.

Note - The SDK API is sometimes referred to as the "C" API to distinguish it from the DDK "C++" framework interface used to develop CMMs.

The "C" API consists of:

- A set of callable functions
- Header files

A shared library and dynamically loaded code modules required for the Solaris environment

KCMS Framework

The KCMS framework loads and saves profiles, gets and sets KCMS profile attributes, and directs requests for color management to the right CMM at the right time. It is particularly vital in calls that involve more than one CMM. The KCMS framework also maintains attributes and executes certain default behaviors and functionality.

Color management is performed by the framework and the CMMs. You can concentrate on dealing with profiles because the KCMS framework makes color management details transparent to the caller.

Profiles

Profiles are files that tell the KCMS framework how to convert input color data to the appropriate color-corrected output color data. They are the focus of your programming efforts. For example, your application might load profiles, read profile attributes, connect profiles, optimize profiles, and apply profiles to color data.

See Chapter 2 for detailed information.

Graphics and Imaging Libraries

Table 1-1 lists some of the imaging and graphics libraries available to use with the KCMS framework.

TABLE 1-1 Optional Imaging and Graphics Libraries

Library	Description
PEXlib	PHIGS Extensions to the X Library
XIElib	X Imaging Extension Library
XIL	Solaris Foundation Imaging Library
Xlib	X11 Window System Library

You can mix KCMS calls with any calls from these libraries. If the library you choose supports color management, your application may not need to make direct calls to the KCMS framework. The library may already make those direct KCMS calls. The XIL Imaging Library, for example, supports color management and includes integrated KCMS functions.

Refer to the documentation for the imaging and graphics library of your choice to determine if that library already supports color management.

Color Management Modules

A color management module (CMM) is the component that ultimately does the color correction. Different CMMs use different techniques for evaluating color data, which can result in differences in quality, profile size, and speed of color manipulation.

Because CMMs are loaded at run-time and CMM interfaces are extendable, an application that uses the "C" API can take advantage of the improvements in existing technologies and the latest color-correction technology, along with hardware acceleration. To do so, you just change or adding new CMMs, profiles, or both. You can do this without changing the code or rebuilding your application.

The default CMM is Kodak-supplied. You can write your own CMM (third-party CMM) or override portions of the default CMM. To write your own CMM you must purchase the Solaris Device Developer's Kit (DDK) that includes the following KCMS CMM manuals:

- KCMS CMM Developer's Guide
- KCMS CMM Reference Manual
- KCMS Test Suite User's Guide

KCMS File System

The software product's directory structure indicates the types and locations of files. Table 1–2 shows you the top-level directories.

TABLE 1-2 KCMS Directories

Directory	Subdirectory	Content
/usr/openwin	bin	Configuration and networking binaries
	demo/kcms	KCMS demonstration programs
	demo/kcms/images/tiff	Sample TIFF images
	demo/kcms/docs	KCMS user white papers
	lib	libkcs.so; main KCMS library

TABLE 1-2 KCMS Directories (Continued)

Directory	Subdirectory	Content
	share/etc/gpiutils	CMM libraries
	share/etc/devhandlers	Dynamically loadable modules and third-party CMMs
	share/etc/devdata/profiles	Device profiles provided with KCMS
	include/kcms	Various library header files
	man/man1	KCMS command/utility manual pages

Profiles

In This Chapter

This chapter provides an overview of profiles. It discusses their contents, format, and KCMS profile classifications. It proceeds to describe how you typically use KCMS API functions in your application to manipulate profiles. The chapter provides an illustrated example, threading together some of the most frequently used operations. Finally, the chapter presents more advanced programming techniques your application can perform using the API.

What Is a Profile?

A profile (also called a color profile) provides the KCMS framework with information on how to convert input color data to the appropriate color-corrected output color data.

Profiles contain the following types of information:

- Color spaces in which the input and output data appear (for example, RGB, CMYK, or CIEXYZ).
- Specific color space parameters (for example, primary color chromaticities and tables that correct the response of each color component or *channel*).
- Data determined by the specific conditions in which colors are expected to be viewed (for example, the lighting conditions and type of media that will be used).
- Tables of data or equation parameters that a CMM uses to transform color data.

CMM-specific information. Each profile is owned by a specific CMM. Although all
profiles have common, public information, there may be private data in an
individual profile format for use by that particular CMM.

What Is Your Interest in Profiles?

Profiles are the focus of your programming efforts. Typically, you write applications to load profiles, read profile attributes, connect profiles, optimize profiles, and apply profiles to color data. To perform these types of operations, you incorporate KCMS API functions into your application. See "KCMS API Functional Overview" on page 31 for a summary of all the API functions.

Typically, you use the API to combine or connect existing profiles to create profiles, rather than to generate new ones. Creating new profiles is the left to the CMM developer.

Profile Format

When you write applications that use the KCMS API, you do not need to understand the details of the profile file format. However, you might be interested to know that KCMS, by default, uses the International Color Consortium (ICC) profile format. The ICC format is an emerging default de facto standard supported by a wide range of computer and color device vendors. This is extremely advantageous for users, as this standard allows a single profile to work over multiple platforms.

Note – The ICC format is endorsed by many regular members. The founding members are Adobe Systems Inc., Agfa-Gevaert N.V., Apple Computer Inc., Eastman Kodak Company, FOGRA (Honorary), Microsoft Corporation, Silicon Graphics, Inc., Sun Microsystems Inc., and Taligent Inc.

The KCMS framework uses the ICC format as the default profile format. For details on the ICC profile format, see the ICC profile format specification. By default, it is located on-line in the SUNWsdk/kcms/doc directory. For the latest version of the ICC specification, see the web site at http://www.color.org.

CMM Specifics

Each color profile is owned by or associated with a specific CMM. Each CMM may have a different way of performing its color-correction technology. For example, a CMM may incorporate a unique way to calibrate its profiles.

In general, your application does not need to know which CMM owns a profile. In the case where the profile owner is not present and the profile is a valid ICC profile, the default CMM can provide the functionality necessary to use that profile.

The KCMS API functions your application calls are device-independent interfaces to the KCMS framework. The manner in which these API functions are preformed may differ depending on the underlying CMM and its particular color correction technology, but your application interface does *not* change. It always calls the API functions in the standard way. What you might want to be aware of, however, is that occasionally your application may receive CMM-specific error codes.

For more information on CMMs, see the DDK document, KCMS CMM Developer's Guide.

Profile Types

The KCMS framework supports several types of color profiles. Before describing these types, there are some terminology differences between the ICC specification and the KCMS framework you should be aware of. Table 2–1 identifies these differences, which are mostly historical.

TABLE 2-1 KCMS and ICC Profile Format Equivalents

KCMS Profile Format	ICC Equivalent
device color profile (DCP)	any input, display, or output profile
color space profile (CSP)	color space conversion profile
effects color profile (ECP)	abstract profile
complete color profile (CCP)	device link profile

Device Color Profile

A *device color profile* (DCP) represents the behavior of a specific digital color device, such as a flatbed or film scanner, a computer monitor, or a printer. Each DCP specifies device color appearance under a specific set of conditions (for example, lighting type, media type, and so on). Because device behavior tends to change over time, calibration software may adjust a DCP whenever its device is calibrated. *Calibration* fine tunes a specific device's color response by bring it back to normal using lookup tables. Typically calibration changes the profile data so that it can be color managed to produce the same color response as other devices of the same make and model. In other cases, depending on the device's method of calibration, the device itself is changed to match the profile.

The ICC specification separates DCPs into three categories: input, output, and display. This separation can be confusing when a device, such as a printer includes input device data. The data can be considered an input profile, an output profile, or both. This occurs in print simulation where the printer is an input device to a display or other output device.

Conceptually, it may be easier to separate profiles into these three categories only in terms of how data can and cannot be sent from and to the *profile connection space* (PCS). The PCS is the common junction where profiles are connected together.

KCMS does not make this syntactical separation. Rather it considers all input, output, and display profiles as device profiles and makes no assumptions about what profiles can and cannot be connected together. The connection of the profiles is then evaluated at connection time based on the data contained within the profile.

Color Space Profile

A *color space profile* (CSP) defines a color space. Colors are defined in terms directly related to spectral response. A CSP does not depend on the behavior of a particular color device. CSPs contain information about assumed viewing conditions in the data expressed for that color space. Typically, the color space can be relative to CIEXYZ values, defined by the Commission Internationale de l'Eclairage (CIE). The equivalent ICC term for color space profile is *color space conversion profile*. (See Table 2–1.)

Effects Color Profile

An *effects color profile* (ECP) represents a condition that changes the appearance of colors, such as a specific kind of lighting or a simulated anomalous color vision (color blindness). In addition, an ECP can be applied for artistic purposes, such as making colors appear lighter or darker. The equivalent ICC term for effects color profile is *abstract* profile. (See Table 2–1.)

Complete Color Profile

The preceding three profile types do not contain enough information for the KCMS framework to convert color data from one form to another. Useful color transformations can only happen when your application uses the KCMS API to connect two or more profiles together to form a *complete color profile* (CCP). A CCP is a connected sequence of profiles with a DCP or a CSP at either end, and possibly one or more ECPs or DCPs in between. The equivalent ICC term for complete color profile is *device link profile*. (See Table 2–1.)

KCMS API Functional Overview

The KCMS API consists of 14 interfaces for manipulating profiles. Table 2–2 alphabetically lists and briefly describes each function.

TABLE 2-2 KCMS API Functions

Function	Description
KcsAvailable()	Determines if the KCMS framework has been installed on the system (for cross-platform compatibility).
<pre>KcsConnectProfiles()</pre>	Combines existing profiles to create a new profile or restricts functionality of a single profile for better efficiency.
<pre>KcsCreateProfile()</pre>	Creates an empty profile containing neither attributes nor CMM-specific data.
KcsEvaluate()	Applies a color profile to input color data to produce color-corrected output data.
<pre>KcsFreeProfile()</pre>	Releases all resources a loaded profile is using (for example, memory).
<pre>KcsGetAttribute()</pre>	Finds the value of a particular attribute of a given profile.
<pre>KcsGetLastError()</pre>	Finds information about the most recent error.
<pre>KcsLoadProfile()</pre>	Loads a profile and its resources into the system and returns the profile Id.
KcsModifyLoadHints()	Applies a new set of load hints to a profile already loaded.
<pre>KcsOptimizeProfile()</pre>	Optimizes a profile by reducing its size, increasing its speed, or increasing its accuracy.
<pre>KcsSaveProfile()</pre>	Saves a loaded profile and any changes to its attributes or profile data.
<pre>KcsSetAttribute()</pre>	Creates, modifies, or deletes a specific attribute in a profile.
KcsSetCallback()	Associates a callback function with any of the API functions that support callbacks.
<pre>KcsUpdateProfile()</pre>	Changes the profile data in the loaded profile according to the supplied measurement data.

Typical Profile Operations Using the KCMS API

Your application can make function calls to the KCMS API to perform various tasks. Typically, applications want to use profiles to convert color data from one device type to another. This involves functions such as loading the profiles, getting and setting attributes, and saving the results. This section describes some of the typical API functions.

Getting and Setting Profile Attributes

The KCMS API provides a way to get profile information by examining the profile's *attribute set*. Each attribute has a value, which is data associated with the attribute. The API provides the following attribute calls:

- KcsGetAttribute()—gets a specific attribute value associated with a profile.
 See "KcsGetAttribute()" on page 79 for detailed information.
- KcsSetAttribute() —modifies an attribute. (This is not always possible because some attributes are read-only.) See "KcsSetAttribute()" on page 92 for detailed information.

For more information on profile attributes, see Chapter 5.

Loading and Saving Profiles

Profiles are typically stored as files on disks, although they can be imbedded in an image located across a network or in read-only memory in a printer.

Profiles are loaded with the KcsLoadProfile() function (see "KcsLoadProfile()" on page 83) and are saved with the KcsSaveProfile() function (see "KcsSaveProfile()" on page 90). KcsLoadProfile() takes the three arguments listed below. KcsSaveProfile() takes the first two arguments listed.

- A profile identifier (Id)
- A profile description
- Hints about loading the profile

The *profile Id* is returned to the calling program from KcsLoadProfile() for use with other API functions. In the case of KcsSaveProfile(), the profile identifier is passed back into the KCMS framework library to indicate the profile to be saved.

The profile description is a union of many different types, each of which represents a way to supply a location where the profile data should be stored. The type and the associated fields in the union are required to complete a profile description. The type field indicates which of the union's fields to use.

A calling application can request that the KCMS framework load only specific parts of a profile, (for example, just its attributes). The caller uses the KcsModifyLoadHints() function to provide these load hints, which change the load status of the profile. Hints are described by the KcsLoadHints data type discussed on "KcsLoadHints" on page 54. Load hints that request specific operations and specific content be loaded for a profile are described in "Operation Hints" on page 37.

Example: Using Profiles to Convert Color Data

Figure 2-1 shows how color data is converted between a scanner device and a monitor device.

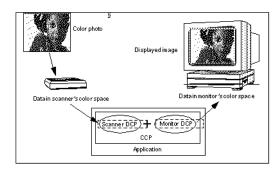


FIGURE 2–1 Converting Color Data From a Scanner to a Monitor

In the figure, the devices do not perform their own color correction. Rather, the color data is converted from the form provided by the scanner (Scanner DCP) to a form appropriate for display on the monitor (Monitor DCP). To convert the color data, your application would follow the steps below:

- 1. Load the scanner and monitor profiles. See "Loading Scanner and Monitor Profiles" on page 34.
- 2. Connect the scanner profile to the monitor profile to get a complete profile. See "Connecting Scanner to Monitor Profiles" on page 34.
- 3. Evaluate color data through the complete profile. See "Evaluating Color Data Through the Complete Profile" on page 35.

Example 2–1 shows the sequence of calls that perform this conversion. For more information on the KcsConnectProfiles() function, see "Using Color Space Profiles" on page 36 and the detailed function description on "KcsConnectProfiles()" on page 72.

EXAMPLE 2–1 Simple Color Data Conversion

Loading Scanner and Monitor Profiles

As shown in Example 2–1, the first color-conversion step is to use the KcsLoadProfile() function. KcsLoadProfile() loads the profile associated with a specific device, effect, partial, or complete profile, and it allocates any system resources the profile requires. For a detailed description of KcsLoadProfile(), see "KcsConnectProfiles()" on page 72.

Connecting Scanner to Monitor Profiles

As shown in Example 2–1 and Figure 2–2, the next color-conversion step is to connect a pair of DCPs to form a CCP. KcsConnectProfiles() provides this functionality. Continuing with the example illustrated in Figure 2–1, a CCP is built by connecting the scanner's DCP to the monitor's DCP. The resulting CCP converts scanner data to monitor data.

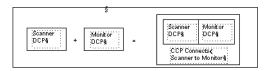


FIGURE 2-2 Building a CCP From Two DCPs

Evaluating Color Data Through the Complete Profile

The final color-conversion step is to use the KcsEvaluate() function. KcsEvaluate() applies a color transformation based on the supplied CCP. One of the following operations is associated with the evaluation. These operations are illustrated in Figure 2–3.

- OpForward
- OpReverse
- OpSimulate
- OpGamutTest

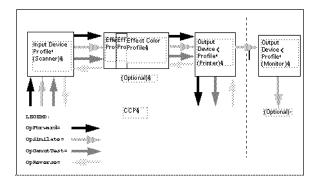


FIGURE 2-3 Profile Load Hint Operations

OpForward

The forward operation is used to transform color from the scanner form to the monitor form.

OpReverse

The reverse operation is used to transform color from the monitor form to the scanner form. This is useful if your application modifies some colors in monitor space, to keep the greatest number of colors that can be converted back and stored in the scanner's color space.

A more familiar use of the reverse operation is to transform the color from printer to monitor form to see what the data looks like from the printer.

OpSimulate

The simulate operation is used to simulate the effect of running color data through a CCP, but retaining it in the form of the last device profile. For example, the simulate operation can produce monitor data that simulates the result of printed data.

OpGamutTest

The gamut-test operation is used to determine if each color in the source data is within the gamut of the destination device. Physical devices have a range of colors they can produce. This range of colors is known as the *gamut* of the device.

Using A Callback Function When Evaluating

KcsEvaluate() can take a long time to execute, especially if the input image or graphic contains millions of pixels. Therefore, your application can provide a callback function using KcsSetCallback(), which KcsEvaluate() calls when necessary. The callback function can, for example, provide feedback to request that processing be cancelled. If the callback returns a non-KCS SUCCESS status, the processing stops.

Associating Profiles with Devices

The KcsSaveProfile() function, when supplied a KcsProfileDesc structure, associates that color profile with the supplied structure. Typically, a configuration or calibration program calls the KcsSaveProfile() function. The profile associated with the KcsDescription structure represents the last calibrated condition of the device. For more information on KcsSaveProfile(), see "KcsSaveProfile()" on page 90.

Many events can change the condition of a device. For example, as room lighting changes, so does the viewer's perception of a monitor's colors. Or, consider a color printer. When different kinds of paper are used in the printer, the printer's color condition changes. As conditions change, a user may associate a different profile with the device.

Using Color Space Profiles

Another possible use of KcsConnectProfiles() is to connect a DCP and a CSP, creating a new CCP. Refer to Figure 2–1. If the scanner DCP in that figure is connected to the CSP (instead of the Monitor DCP shown that converts for the CIEXYZ color space), the resulting CCP will convert color data produced by the scanner into CIEXYZ format.

Example 2–2 shows the sequence of calls that creates and applies the CCP. Note that this example is very similar to Example 2–1. The difference is the second call to KcsLoadProfile(). In Code Example 2-2, KcsLoadProfile() loads the CIEXYZ profile description instead of the monitor description.

EXAMPLE 2–2 Connecting a DCP and CSP

```
/*Load scanner's DCP. */
KcsLoadProfile(&inProfile, &scannerDescription, KcsLoadAllNow);
if(status != KCS SUCCESS) {
```

EXAMPLE 2–2 Connecting a DCP and CSP (Continued)

```
status = KcsGetLastError(&errDesc);
    KcsFreeProfile(profileid);
    exit(1);
/*Load CSP for CIEXYZ color space. */
KcsLoadProfile(&outProfile,&CIEXYZdescription, KcsLoadAllNow);
if(status != KCS SUCCESS) {
   status = KcsGetLastError(&errDesc);
   KcsFreeProfile(profileid);
/*Connect two profiles to form a CCP.*/
profileSequence[0] = inProfile;
profileSequence[1] = outProfile;
KcsConnectProfiles(&completeProfile,2, profileSequence,
       KcsLoadAllNow, &failedProfileIndex);
if(status != KCS SUCCESS) {
   status = KcsGetLastError(&errDesc);
   KcsFreeProfile(profileid);
    exit(1);
}
/*Apply the CCP to input color data.*/
KcsEvaluate(completeProfile, KcsOperationForward,
        &inbufLayout, &outbufLayout);
```

Advanced Profile Operations Using the KCMS API

This section discusses advanced profile topics.

Operation Hints

KcsEvaluate() takes an additional argument that describes the operation to be performed on the profile. This argument is an operation hint. For example, your application can tell KcsEvaluate () to convert data in the forward direction (KcsOpForward), such as from the scanner to the printer. Data also can be converted in the reverse direction, such as from the monitor to the scanner. The reverse operation (KcsOpReverse), when it is available in a profile, inverts the function performed by KcsOpForward. However, KcsEvaluate () rarely performs an exact inverse, because

information is lost when color data is transformed. In other words, if your application performs a KcsOpForward and then a KcsOpReverse of a profile on the same buffer, the result is almost equivalent to what it started with before KcsOpForward. Some quality may be lost.

Only one of these operation hint bits can be set at a time for KcsEvaluate(), unlike general load hints for which any combination can be set at the same time. As part of the KcsLoadHints data type, the operation hints signify the required set of operations available to use with the profile. By contrast, KcsEvaluate() uses only the single operation that the application wants to perform.

See "Operation Hint Constants" on page 57 for more information on operation hints.

Content Hints

Your application can also specify hints about the content of the data being processed. Consider, for example, a photographic image data or computer-generated graphic image data. A CMM can use these hints to do a better job of converting the data such as adjusting the gamut-mapping technique.

See "Content Hint Constants" on page 58 for more information on content hints.

Freeing Profiles

After creating a complete color profile (CCP), your application can use it more than once. For example, it can use the CCP to convert images page-by-page during printing and to process individual rasters or tiles in a large image. When your application no longer needs the profile, it can call K()csFreeProfile() to free the profile's resources. The profiles in the profile sequence used to create a CCP can be freed without affecting the CCP.

Managing Profile Memory

The KCMS API expects the application to allocate memory required for the data returned by the KCMS framework. In general, the application allocates a C structure and passes a pointer to that structure into the KCMS framework.

The one exception to this is the profile. The KCMS framework returns and accepts a profile Id only. Your application must manage the memory allocated for the Id. To inform the KCMS framework that it should release the memory associated with the profile Id, your application must call the KcsFreeProfile() function.

Optimizing Profiles

Once a color profile has been loaded, a CMM may be able to optimize it. Using the KcsOptimizeProfile() function, your application can optimize a profile (an individual profile or a CCP) in two ways:

- First, your application can optimize a profile to make it more accurate (by eliminating intermediate round-off errors, for instance), smaller (by merging sequences of look-up tables, for instance), or faster (by precomputing some results). The application specifies whether size, speed, accuracy, or some combination is more important.
- Second, by using load hints to limit a profile's operations, your application also may affect its optimization. This is valuable, for instance, if you want to write color data with a DCP that will be used later to read the data. The size of the DCP can be significantly reduced (depending on the CMM in use) by restricting the profile to the forward operation only.

Because optimization can take a long time, your application can provide a callback similar to the one used with KcsEvaluate().

After your application optimizes a profile, it must call KcsSaveProfile() to save the profile for future use. Then it can use this profile with KcsLoadProfile() to avoid the slow performance of KcsOptimizeProfile().

Saving an optimized profile has some potential implications. The optimization may indirectly affect future operations on the profile. For example, if the profile is optimized for size, portions of the profile needed only for highest accuracy may be discarded, resulting in compromised accuracy.

Characterizing and Calibrating Profiles

Characterization establishes a norm for a particular device across a range of samples of the device. This form of profile is typically supplied by a profile vendor. To obtain an optimally accurate DCP for a particular device, calibration is required.

Calibration makes measurements of an individual device and applies them to the base DCP. This causes the updated DCP to represent the actual color device the customer is using.

The KCMS API provides two API functions, KcsCreateProfile() and KcsUpdateProfile(), to create new blank profiles and then to update them with characterization data or calibration data.

The first step your application should take in building a new profile is to create an empty profile using KcsCreateProfile(). Then it can fill the empty profile with KcsSetAttribute() to describe the device being characterized. For example, it can supply monitor chromaticities and white-point values. Measurement data is required for KcsUpdateProfile() to complete the creation of the new profile. Once updated, your application should save the profile with KcsSaveProfile() to the desired KcsProfileDesc location.

Updating profiles typically is a CMM-dependent operation. Using measurement data at the KCMS framework interface level frees you from details of the profile format and the process by which the CMM turns the measurement data into its methodology for color manipulation.

The default CMM supports characterization and calibration of monitors and scanners.

Data Structures

In This Chapter

This chapter details data structures in the KCMS "C" API that are common to many functions. These data structures are categorized by macros, constants, and data type definitions. Data structures are listed alphabetically and defined in the kcs.h, kcstypes.h, and kcsstats.h header files.

Data structures relevant only to attributes are defined in Chapter 5.

Macros

The following macros are used in the API:

```
#define KCS_DEFAULT_ATTRIB_COUNT(data_type
((sizeof (KcsAttributeValue) -
sizeof (KcsAttributeBase)) / sizeof (data_type))
```

Constants

The following constants are used in the API:

```
#define KcsAttrStrLength 256
#define KcsExtendableArray 4
#define KcsExtendablePixelLayout 4
```

```
#define KcsExtendableMeasSet 4
#define KcsForceAlign 0x7FFFFFFF
#define KcsMaxSamples 4
#define KcsMaxPatches 8
```

Data Types

KcsAttributeBase

The KcsAttributeBase structure defines a common subset of information in the KcsAttributeValue structure. Nothing in KcsAttributeBase is extendable.

The type field determines the data type in which the attribute value is stored. It is the icSigxxxType as defined in the icc.h and kcstypes.h header files.

The countSupplied field specifies the number of allocated elements in the array. For example, if type is set to KcsDoubleValue and countSupplied is set to 2, the attribute value is large enough to hold two doubles, which are stored in the first two elements of the doubleVal array of KcsAttributeValue (see "KcsAttributeValue" on page 44).

When the type field is set to KcsString, KcsDateTimeStamp, or an ic type defined in the header file icc.h, the countSupplied field must be set to 1 because strings are treated as a single token.

 ${f Note}$ — KcsDateTimeStamp, KcsDoubleValue, and KcsString are equated to ic types in the header.

To determine how many values of a particular data type that can fit in a KcsAttributeValue structure, use the KCS_DEFAULT_ATTRIB_COUNT macro. It returns the number of values of the specified data type that will fit in the structure. Your application must set the countSupplied field of the KcsAttributeBase

structure to the number of values to get or set before it calls KcsGetAttribute() or KcsSetAttribute(). Upon return of KcsGetAttribute(), the countAvailable field specifies the number of values in the profile.

The sizeOfType field is the value, array or structure indicated by type:

```
attrValuePtr->base.type = icSigHeaderType;
attrValuePtr->base.sizeOfType = sizeof(icHeader);
OR
attrValuePtr->base.type = icSigMeasurementType;
attrValuePtr->base.sizeOfType = sizeof(icMeasurement);
```

The KcsAttrStrLength field is defined in the kcstypes.h header file as the maximum string length of 256.

KcsAttributeName

typedef long KcsAttributeName;

KcsAttributeName is used in several functions as the attribute argument.

KcsAttributeType

```
typedef enum KcsAttributeType s {
     /* InterColor types map to KcsTypes... */
                                                   /* Original; different than ictext! */
     KcsString
                                         = 2,
      KcsDateTimeStamp
                                                   /* Original. Different from 'dtim'*/
                                         = icSigUInt8ArrayType, /* 'ui08' */
= icSigUInt16ArrayType, /* 'ui16' */
     KcsUByte
     KcsUShort
                                                                        /* 'ui32' */
     KcsULong
                                         = icSigUInt32ArrayType,
      /* Signed types follow the InterColor convention... */
                                                                        /* 'si08' */
                                         = icSigSInt8ArrayType,
     KcsBvte
                                                                         /* `si16' */
                                         = icSigSInt16ArrayType,
     KcsShort
                                                                          /* 'si32' */
      KcsLong
                                         = icSigSInt32ArrayType,
                                                                          /* `sf64' */
     KcsDouble
                                          = icSigSFlt64ArrayType,
      /* A few KCMS-specific */
                                                                         /* 'play' */
     KcsPixelLayoutSupported
                                         = icSigPixelLayoutSType,
                                                                          /* 'lias' */
      KcsAlias
                                         = icSigAliasType,
      /* To avoid conflict with the icTagTypeSignature enum in */
      /* icc.h, the following list of enums is commented out.*/
      /* They do represent valid KcsAttributeType enums. */
```

```
/* Old pre-ICC types. */
    KcsAttrTypeMax
                                           = KcsForceAlign
} KcsAttributeType;
```

KcsAttributeType is the data type of one field in the KcsAttributeBase structure. It is the name of the data type in which the attribute value is stored. It is an enumerated type. See "KcsAttributeBase" on page 42 for more information.

KcsAttributeValue

```
typedef struct KcsAttributeValue s {
      KcsAttributeBase
                                                     base;
     union KcsAttributeValueValue s {
                                     dateTimeVal;
          struct tm
                                     longVal [KcsExtendableArray];
          long
          double
                                     doubleVal[KcsExtendableArray];
          char
                                    byteVal[KcsExtendableArray];
                                   uByteVal[KcsExtendableArray];
          unsigned char
          short
                                     shortVal[KcsExtendableArray];
          unsigned short
                                     uShortVal[KcsExtendableArray];
          unsigned long
                                     uLongVal[KcsExtendableArray];
          KcsPixelLayoutSpeeds
                                     layoutVal[KcsExtendablePixelLayout];
           /* ICC 3.0 values */
          icText
                                     icText;
          icData
                                    icData;
          icCurve
                                     icCurve;
           icUcrBg
                                     icUcrBg;
                               icNamedColor2;
           icNamedColor2
                                   icScreening;
          icScreening
          icSignature
                                   icSignature;
          icTextDescription icTextDescription; icProfileSequenceDescription
          icMeasurement
                                   icMeasurement;
                                    icProfileSequenceDescription;
                                    icInt8Array;
          icInt8Array
          icInt16Array
                                   icInt16Array;
          icInt32Array
                                   icInt32Array;
                                   icInt64Array;
          icInt64Array
                                   icUInt8Array;
icUInt16Array;
icUInt32Array;
          icUInt8Array
          icUInt16Array
           icUInt32Array
                                    icUInt64Array;
           icUInt64Array
          icS15Fixed16Array
                                   icS15Fixed16Array;
          icU16Fixed16Array
                                   icU16Fixed16Array
          icHeader
                                     icHeader
      } KcsAttributeValueValue;
} KcsAttributeValue;
```

The KcsAttributeValue structure is the data type of one argument in:

- KcsGetAttribute()
- KcsSetAttribute()

A variable of data type KcsAttributeValue holds the value of an attribute. An attribute's value fits in a normal KcsAttributeValue structure. However, your application may have to extend the KcsAttributeValue structure if the number of values an attribute contains is greater than the number in the default size of the structure. The "C" API macro KCS DEFAULT ATTRIB COUNT returns the values that a variable of this type can hold. (For more information on KCS DEFAULT ATTRIB COUNT, see the description of KcsAttributeBase on "KcsAttributeBase" on page 42.) For example, to have more values in an attribute than the value returned from the macro, your application can extend the structure by allocating more memory and then casting it as a pointer to a KcsAttributeValue structure. Because it is specified as an array at the end of the structure, and C does not check array bounds, your application can allocate a piece of memory larger than KcsAttributeValue and treat the extra memory as an extension of the val arrays. This allows your application to access the values using the array operator (myAttributeValuePtr->val.doubleVal[i]).

For example, the following code shows you how to get the colorant from a profile.

EXAMPLE 3-1 KcsAttributeValue

```
/* Get the colorants */
/* Red */
KcsAttributeValue
                   *attrValuePtr:
attrValuePtr = (KcsAttributeValue *)malloc(sizeof(KcsAttributeBase) +
               sizeof(icXYZNumber) );
attrValuePtr->base.type = icSigXYZArrayType;
attrValuePtr->base.countSupplied = 1;
status = KcsGetAttribute(profileid, icSigRedColorantTag, attrValuePtr);
if(status != KCS SUCCESS) {
     status = KcsGetLastError(&errDesc);
     printf("GetAttribute error: %s\n", errDesc.desc);
     KcsFreeProfile(profileid);
     exit(1);
XYZval = (icXYZNumber *)attrValuePtr->val.icXYZ.data;
printf("Red X=%f Y=%f Z=%f\n", icfixed2double(XYZval->X, icSigS15Fixed16ArrayType),
            icfixed2double(XYZval->Y, icSiqS15Fixed16ArrayType), icfixed2double(XYZval->Z,
            icSigS15Fixed16ArrayType));
/* Green */
status = KcsGetAttribute(profileid, icSiqGreenColorantTag, attrValuePtr);
if(status != KCS SUCCESS) {
```

EXAMPLE 3-1 KcsAttributeValue (Continued)

```
status = KcsGetLastError(&errDesc);
     printf("SetAttribute error: %s\n", errDesc.desc);
     KcsFreeProfile(profileid);
     exit(1);
}
XYZval = (icXYZNumber *)attrValuePtr->val.icXYZ.data;
printf("Green X=%f Y=%f Z=%f\n", icfixed2double(XYZval->X, icSiqS15Fixed16ArrayType),
            icfixed2double(XYZval->Y, icSigS15Fixed16ArrayType), icfixed2double(XYZval->Z,
            icSigS15Fixed16ArrayType));
/* Blue */
status = KcsGetAttribute(profileid, icSigBlueColorantTag, attrValuePtr);
if(status != KCS SUCCESS) {
    status = KcsGetLastError(&errDesc);
     printf("SetAttribute error: %s\n", errDesc.desc);
     KcsFreeProfile(profileid);
     exit(1);
}
XYZval = (icXYZNumber *)attrValuePtr->val.icXYZ.data;
printf("Blue X=%f Y=%f Z=%f\n", icfixed2double(XYZval->X, icSigS15Fixed16ArrayType),
            icfixed2double(XYZval->Y, icSigS15Fixed16ArrayType), icfixed2double(XYZval->Z,
            icSigS15Fixed16ArrayType));
free(attrValuePtr);
```

If an attribute returns just one long value, use the following code fragment:

```
KcsAttributeValue myAttributeValue;
myAttributeValue.base.countSupplied = 1;
KcsGetAttribute(myProfile, myAttributeName, &myAttributeValue);
```

KcsAttrSpace

```
typedef enum {
     KcsSpaceUnknown,
                                                   /* Unknown* /
                                                   /* RGB */
     KcsRGB,
                                                   /* Photo CD Ycc */
     KcsPhotoCDYcc,
                                                   /* uvL */
     KcsUVLStar,
     KcsCMY,
                                                   /* CMY */
                                                   /* CMYK */
     KcsCMYK,
                                                   /* RCS */
     KcsRCS,
     KcsGray,
                                                   /* Gray scale*/
                                                   /* CIEXYZ */
     KcsCIEXYZ,
     KcsCIELAB,
                                                   /* CIELAB */
                                                   /* CIELUV */
     KcsCIELUV,
                                                   /* Log Exposure interchange space */
     KcsLogExp,
     KcsAttrEnd,
     KcsAttrSpaceMax = KcsForceAlign
```

```
}KcsAttrSpace;
```

KcsAttrSpace defines the inputSpace and outputSpace fields of the KcsMeasurementBase structure. (See the format of this structure on "KcsMeasurementBase" on page 59.)

KcsCalibrationData

```
typedef struct KcsCalibrationData s {
     KcsMeasurementBase aBase:
     union {
                                 /* Place holder */
            long Pad;
     } oBase;
     union {
          KcsMeasurementSample
                                     patch[KcsExtendableMeasSet];
     } val;
 } KcsCalibrationData;
```

KcsCalibrationData holds a set of data used by KcsUpdateProfile() to update a profile that has been calibrated or, in the case of scanners, characterized. (For more information on calibration and characterization, see "Characterizing and Calibrating Profiles" on page 39. Also see the description of the KcsUpdateProfile() function on "KcsUpdateProfile()" on page 97.

The KcsCalibrationData structure contains aBase, oBase (currently not used) and val.

The field aBase is a KcsMeasurementBase structure. It contains fields that apply to all the calibration measurements.

The field val is a union that may contain a KcsMeasurementSample extendable structure, or some other measurement structure that another CMM may require. The KcsMeasurementSample structure is expected by the default KCMS CMM. (See the detailed description of KcsMeasurementSample on "KcsMeasurementSample" on page 60.) When your application allocates memory for a KcsCalibrationData structure, it must allocate sufficient memory to extend the KcsMeasurementSample structure so that the structure can contain the number of measurements corresponding to the field countSupplied in the KcsMeasurementBase structure. In addition, the color space of these measurements must correspond to the enumerated values in the inputSpace and outputSpace fields of the KcsMeasurementBase structure. These spaces and the expected range of values for the measurements are defined in Chapter 4.

KcsCallbackFunction

```
typedef KCS CALLBK (KcsStatusId) (KCS PTR KcsCallbackFunction)
 (KcsProfileId
                                  profile,
     unsigned long
                                  current,
```

```
unsigned long final,
KcsFunction callingFunc,
void KCS PTR userDefinedData);
```

KcsCallbackFunction is the data type of one argument to KcsSetCallback(). It is a pointer to a function returning KcsStatusId.

Note – The profile field is currently undefined.

A KcsCallbackFunction variable holds a pointer to a callback that your application supplies. The C API does not supply it. The callback tells your application how far certain lengthy operations (such as KcsEvaluate() and KcsOptimizeProfile()) have progressed. If these operations are too slow, your application can provide a way to terminate them. It can use K()csSetCallback() for each function for which a callback is needed.

Example 3–2 demonstrates a callback to the potentially time-consuming KcsOptimizeProfile() function. In the example, KcsSetCallback() sets myCallbackFunc, a variable of type KcsCallbackFunction, as the callback that KcsOptimizeProfile() calls. While executing, KcsOptimizeProfile() periodically calls myCallbackFunc, passing it the following arguments:

- profile—a reference to the profile.
- current—an integer value that tells your application how many times (minus one) KcsOptimizeProfile() has called myCallbackFunc(). The first time myCallbackFunc is called, KcsOptimizeProfile() sets the value of current to 0; the second time it sets current to 1, and so on.
- final—a positive integer that indicates the number of times (plus one) myCallbackFunc will ultimately be called (assuming your application does not cancel the operation before completion). Your application can set this argument if it knows how many times it wants myCallbackFunc to be called. It should use final to get a percent complete number or an indication of an endless loop. When current = final, the optimization is terminated.
- callingFunc—the identity of the function currently executing.
- userDefinedData—a pointer that can be any user-definable item.

EXAMPLE 3–2 KcsCallbackFunction()

EXAMPLE 3–2 KcsCallbackFunction() (Continued)

```
/ \\ \star \; \texttt{KcsOptimizeProfile will call myCallbackFunc periodically. This is a}
 * simple progress monitoring function; your own progress monitoring
 * function will probably be far more sophisticated. */
KcsStatusId myCallbackFunc (KcsProfileId profile,
          unsigned long current, unsigned long final,
          KcsCallbackFunction CallingFunc, void* userDefinedData);
     printf("The call is %d percent complete.\n", (current*100)/final);
     return(KCS_SUCCESS);
}
```

If the application returns KCS SUCCESS from the callback function, the API allows the operation in progress to continue. If the callback function returns any other KcsStatusId value, the operation terminates, returning the status value returned from the callback function as its own status. The API provides a status value, KCS OPERATION CANCELLED, that the callback function can use to indicate that the operation was terminated by the user.

KcsCharacterizationData

```
typedef struct KcsCharacterizationData s {
     KcsMeasurementBase
                               aBase;
                               /* Place holder */
     union {
           long pad;
     } oBase;
     union {
          KcsMeasurementSample
                                 patch[KcsExtendableArray];
     } val;
 } KcsCharacterizationData;
```

KcsUpdateProfile() uses data in KcsCharacterizationData to recharacterize a profile. Note that monitor device profiles do not require a KcsCharacterizationData structure to be recalibrated by the default KCMS CMM, because the profiles use white-point and colorants. However, scanner device profiles do require one. Another CMM may require that this structure be defined for updating a monitor profile.

The field descriptions for this structure are the same as those for KcsCalibrationData.

KcsColorSample

```
typedef enum {
      KcsBlack,
```

```
KcsWhite,
   KcsNeutral,
   KcsFluorescent,
   KcsChromatic,
   KcsSampleTypeEnd = KcsForceAlign
} KcsColorSample;
```

KcsColorSample defines the sampleType field in KcsMeasurementSample. (For the format of the KcsMeasurementSample structure, see "KcsMeasurementSample" on page 60.

KcsComponent

KcsComponent describes the data structure used in KcsPixelLayout for a channel or component of color. There is one KcsComponent for each channel. For example, three of these structures are required to describe RGB data; four are required to describe CMYK data.

The addr field defines the actual memory address of the first pixel of the channel or component.

The compType field defines the data type of a channel. For example, given RGB data in which each of the 3 channels of the input data is represented as an unsigned 8-bit number, your application specifies KcsCompUFixed with a component depth of 8.

The compDepth field specifies the number of bits used to represent the component. With respect to memory layout, neither the range of values represented nor the data encoding is relevant. The memory layout determines how the data is accessed. Interpreting the data is a higher-level operation.

The bitOffset field, if set to 0, signifies that the component is byte-aligned. If it is not set to 0, non-byte-based components are described. This allows, for example, a 5-5-5 RGB pixel encoding (that is, 5 bits for each channel).

The rowOffset field is the offset between the beginning of a component for one pixel and the beginning of the same component for the pixel in the same column of the next row. It is expressed in units of bits or, if compDepth is a multiple of 8, in bytes.

Similarly, the coloffset field is the offset between the beginning of a component for one pixel and the beginning of the same component for the pixel in the next column of the same row. The pixels need not be contiguous in memory. The offset is expressed in units of bits or, if compDepth is a multiple of 8, in bytes.

The maxRow and maxCol fields specify the number of rows and columns to process. If your application wants to apply the profile to the entire bitmap, it must specify the number of rows and columns (y-size and x-size) of the entire bitmap.

The rangeStart and rangeEnd fields specify values representing minimum and maximum intensities.

See "KcsPixelLayout" on page 62 and Figure 3-1 for more information on how component data is stored in memory.

KcsCreationDesc

```
typedef struct KcsCreationDesc s {
     KcsCreationType
     KcsProfileDesc
                                              KCS_PTR profileDesc;
     union {
               struct id f {
                    KcsIdent
                                              cmmId;
                    KcsIdent
                                              cmmVersionId;
                    KcsIdent
                                             profileId;
                    KcsIdent
                                             profileVersionId;
                } id;
                long pad[4];
                                              /* maximum size of union */
     } desc;
 } KcsCreationDesc;
```

This structure is used as an argument to the KcsCreateProfile() function. It contains all of the necessary information to describe the CMM and the profile format used when creating the empty profile and the location of that profile.

type indicates which member of the desc union your application must use to create the profile. This union is intended to be extendible for future use.

profileDesc is a pointer to a KcsProfileDesc structure describing the source from which the profile is created. If this entry is NULL, the profile is created internally and a KcsProfileDesc must be supplied to save the profile to an external store.

The members of the id structure are all 4-byte signatures that specify the identification (cmmId) and version (cmmVersionId) of the CMM to be used. The members also specify the identification (profileId) and version (profileVersionId) of profile format to be used.

If the id structure field members are not available or are set to 0, the default profile format and default CMM are used.

KcsCreationType

This enumerated type is used to indicate which member of the KcsCreationDesc union to use in creating a profile.

KcsErrDesc

KcsErrDesc contains useful information about an error.

The statId field contains the KcsStatusId. If the error was an I/O error, the sysErrNo field of KcsErrDesc contains the error number returned by the operating system. The desc field contains the description for the particular statId, for example, "Internal Color Processor Error." or "No description for this status id number."

KcsEvalSpeed

```
typedef long KcsEvalSpeed;
```

KcsEvalSpeed is a metric in KcsPixelLayoutSpeeds that estimates how fast a CMM performs evaluations for a particular pixel layout on a standard machine for the given platform. The metric is measured in pixels per second, where a pixel is comprised of all channels of data. For example, a pixel is 24 bits for an 8-bit RGB and 32 bits for an 8-bit CMYK.

KcsFileId

```
typedef int KcsFileId;
```

KcsFileId is a field of the KcsProfileDesc data structure (see
"KcsProfileDesc" on page 65). It identifies an open file to read with
KcsLoadProfile(), or to write with KcsSaveProfile().

To get a KcsFileId, your application can use the open (2) () system call.

If the load hints specify anything other than KcsLoadNow, or if your application intends to save the profile, the file associated with KcsFileId must be left open.

KcsFunction

typedef unsigned long KcsFunction;

KcsFunction is the data type of one argument in the signature of a callback function ("KcsCallbackFunction" on page 47) and a data type of one argument in KcsSetCallback(). A variable of this data type indicates the function currently executing.

The bits in this integer have particular meanings, as listed in Table 3-1.

TABLE 3-1 KcsFunction Bit Constants

Definition		Function
#define KcsEvalFunc	(1<<0)	KcsEvaluate()
#define KcsFreeFunc	(1<<1)	<pre>KcsFreeProfile()</pre>
#define KcsGetAttrFunc	(1<<2)	KcsGetAttribute()
#define KcsLoadFunc	(1<<3)	<pre>KcsLoadProfile()</pre>
#define KcsConnectFunc	(1<<4)	<pre>KcsConnectProfiles()</pre>
#define KcsOptFunc	(1<<5)	<pre>KcsOptimizeProfile()</pre>
#define KcsModLoadHintsFunc	(1<<6)	<pre>KcsModifyLoadHints()</pre>
#define KcsSaveFunc	(1<<7)	<pre>KcsSaveProfile()</pre>
#define KcsSetAttrFunc	(1<<8)	<pre>KcsSetAttribute()</pre>
#define KcsUpdateFunc	(1<<9)	<pre>KcsUpdateProfile()</pre>
#define KcsCreateFunc	(1<<10)	<pre>KcsCreateProfile()</pre>
#define KcsAllFunc	(0xFFFFFF	All Function Calls
	, 51111111	

KcsIdent

typedef long KcsIdent;

KcsIdent is a type used throughout the "C" API. A KcsIdent variable holds identifiers and version numbers used by the KCMS framework and CMMs. It is typically encoded as 4 bytes in the readable ASCII range. For example, a KCMS CMM might be identified by 0x4B434D53 (a long) or KCMS (a char). This is identical to the ICC typedef icSig defined in the icc.h header file.

KcsLoadHints

typedef unsigned long KcsLoadHints;

KcsLoadHints is a data type of one argument in the following functions:

- KcsConnectProfiles()
- KcsCreateProfile()
- KcsOptimizeProfile()
- KcsLoadProfile()
- KcsModifyLoadHints()

KcsLoadHints gives the KCMS framework a hint as to how a profile's allocated resources should be managed. It lets the caller supply information to the KCMS framework about what, how, when, and where to load and unload the profile. It consists of a set of bit definitions that allow the application to supply more than one option. KcsLoadHints also lets the application mix the operation hints and content hints for greater flexibility.

Table 3–2 shows the bits positions (31–0) of an unsigned long representing KcsLoadHints and KcsOperationType. See Table 3–3 for more information on the bit mask values.

TABLE 3-2 Bit Positions and Masks for Load Hints

Load Hint	Bit Position	Bit Mask
OpForward	0	KcsMaskOp
OpReverse	1	
OpSimulate	2	
OpGamutTest	3	

Load Hint	Bit Position	Bit Mask
	4	Reserved
	5	
	6	
	7	
	8	
	9	
HeapSys (1) / HeapApp (0)	10	KcsMaskLoadWhere
KcsAttributes	11	KcsMaskAttr
UnloadNow	12	KcsMaskUnloadWhen
UnloadWhenFreed	13	
UnloadWhenNeeded	14	
UnloadAfterUse	15	
ContColorimetric	16	KcsMaskCont
ContImage	17	
ContGraphics	18	
	19	Reserved
	20	
	21	
	22	
	23	
LoadNow(1) / LoadNever (0)	24	KcsMaskLoadWhen
LoadWhenNeeded	25	
LoadWhenIdle	26	
	27	Reserved
	28	
	29	
	30	
StartOverWithThis	31	KcsMaskLogical

Table 3–3 lists the values for the load hint bit masks.

TABLE 3-3 Bit Mask Values for Load Hints

Load Hint Bit Masks	Values	Description
KcsMaskOp	<pre>#define KcsOpForward (0x00000001) #define KcsOpReverse (0x00000002) #define KcsOpSimulate (0x00000004) #define KcsOpGamutTest (0x00000008) #define KcsOpAll (0x000003FF)</pre>	See "Operation Hint Constants" on page 57.
KcsMaskEffect	#define KcsEffect (0x00000200)	
KcsMaskLoadWhere	<pre>#define KcsHeapApp (0) #define KcsHeapSys (0x00000400)</pre>	Load it into application heap. Load it into system heap.
KcsMaskAttr	#define KcsAttributes (0x00000800)	Load attributes.
VaaMaakiini oodubon	#define KcsUnloadNow (0x00001000)	Unload it now.
KcsMaskUnloadWhen#define KcsUnloadNow (0x00001000)#define KcsUnloadWhenFreed (0x00002000)#define KcsUnloadWhenNeeded (0x00004000)#define KcsUnloadAfterUse (0x00008000)	ornead it during a carrie	
	Unload it when the CMM needs the memory for something else.	
		Unload it just after the CMM needs to reference it.
KcsMaskCont	<pre>#define KcsContUnknown (0x00000000) #define KcsContGraphics (0x00010000) #define KcsContImage (0x00020000) #define KcsContColorimetric (0x00040 #define KcsContAll (0x00FF0000)</pre>	See "Content Hint Constants" on page 58.
KcsMaskLoadWhen	#define KcsLoadNever (0x0000000)	Never load it.
Residential	#define KcsLoadNow (0x01000000)	Load it now.
<pre>#define KcsLoadWhenNeeded (0x02000000) #define KcsLoadWhenIdle (0x04000000)</pre>	Load it just before CMM needs to reference it.	
	,,,,,,,,,,,,,,,,,,,,,,,,,,,,,,,,,,,,,,,	Load it when the system has a free moment.
KcsMaskLogical	#define KcsStartOverWithThis (0x1000 #define KcsAddToCurrentHints (0x0000	start with this one
	macrine Resaddiocurrentnints (0X0000	Logically add this Hint with the others already set.

Example 3–3 shows some combinations of the masks.

EXAMPLE 3–3 Load Hint Bit Mask Combinations

```
#define KcsLoadAllNow
 (KcsAll|KcsLoadNow|KcsUnloadWhenFreed|KcsStartOverWithThis)
 #define KcsLoadAllWhenNeeded
 (KcsAll|KcsLoadWhenNeeded|KcsUnloadWhenFreed|KcsStartOverWithThis)
#define KcsLoadAttributesNow
 (KcsAttributes | KcsLoadNow | KcsUnloadWhenFreed | KcsStartOverWithThis)
 #define KcsLoadMinimalMemory
 (KcsAll|KcsLoadWhenNeeded|KcsUnloadAfterUse|KcsStartOverWithThis)
 #define KcsPurgeMemoryNow
 (KcsAll|KcsLoadWhenNeeded|KcsUnloadNow|KcsStartOverWithThis)
```

Typically you might use two of these bit mask combinations:

KcsLoadAttributesNow and KcsLoadAllNow. KcsLoadAttributesNow loads the profile attributes only. KcsLoadAllNow loads the entire profile (header, attributes, and operations that can be performed on CCPs to transform color data).

Operation Hint Constants

Four operation hint constants describe the operations in Table 3–2 that can be performed on CCPs to transform color data (are also referred to as transforms). These are

- forward
- reverse
- simulate
- gamut-test

Operations Performed

Ordinarily, an application transforms data in the forward direction, for example, from a scanner to a printer. Your application can specify KcsOpForward to achieve this.

Your application also may be able to convert the data in the reverse direction, for example, from a monitor to a scanner. To do this, it specifies KcsOpReverse. The reverse direction can be useful if, for instance, you are given colors in the monitor device color space and you want to transform the data back to the original scanner color space.

KcsOpSimulate lets your application simulate the effect of running data through a complete profile, but leaves it in the color space of the last device profile in the connected sequence of profiles. For instance, suppose you have a CCP consisting of scanner ⇒ printer ⇒ monitor profiles. Your application can use the CCP with the simulate operation on monitor data to produce monitor data that simulates the result of printing the data. For this to work, it must have connected a destination device to a source \Rightarrow destination combination. In this situation, the scanner is the source device, the printer is the first destination device, and the monitor is the connected destination device.

Note – A typical color monitor can display colors that a printer cannot print. Similarly, many printers are capable of printing colors that cannot be displayed on a color monitor. KcsOpSimulate lets users preview what a graphic or image will look like (approximately) when printed.

KcsOpGamutTest lets your application determine if each source color is in the gamut of the destination device. The resulting image contains 0 for a pixel with in-gamut color and FF for a pixel with out-of-gamut color.

Constraints When Using Operation Hints

Because of constraints in the CMM or in the specific profile, not all of the above operations may be supported. Also, some CMMs may offer additional custom operations. Your application can use KcsGetAttribute() and supply the KcsAttrSupportedOperations attribute to determine which operations are supported by a given profile.

Specifying any single or combination of operation load hints to the KcsLoadProfile() function has no effect. KCMS equates this to KcsOpAll. When the application calls KcsConnectProfiles(), KCMS automatically loads all the transforms to support the full range of operations.

Your application cannot specify KcsOpAll as an argument to KcsEvaluate().

Content Hint Constants

The *content hint* constants let your application specify hints about what kind of data is being processed. A CMM can use these hints to better convert the data as your application requests. For instance, these hints may be used to adjust the gamut-mapping technique (the approach used to map the colors falling outside a device's capability to colors that the device can produce).

The "C" API defines the following constants:

- KcsContImage describes photographic data, photorealistic data, or some 3-D rendering schemes. In this kind of data, fine gradations of luminance and relative color differences are important.
- KcsContGraphics describes computer-generated color data, which is likely to have large flat regions of highly saturated colors. In graphics data, an attempt is made to maintain the brightness and distinctness of the colors.
- KcsContColorimetric describes colors in terms of CIE specifications intended to be reproduced without modification. This is important when specific spot colors have been selected.

 KcsContUnknown describes color data content that is not known by the application. The CMM provides a general default for this case.

Note – ICC content hints are called *rendering hints*. Currently, the following rendering hints defined are:

```
icPerceptual = KcsContImage
icRelativeColorimetric = KcsContColormetric
icSaturation = KcsContGraphics
icAbsoluteColorimetric = <no equivalent>
```

If your application has input color data that matches more than one of these content hints (for example, a complicated page layout), it can specify KcsContUnknown to produce adequate results. For best results, your application may have to divide color data into different parts (for example, separate graphics and images parts). After dividing, your application can process each part separately, applying the appropriate content hint to each part.

If your application specifies KcsContAll as an argument to KcsConnectProfiles(), the resultant profile has the full range of content hints available to it. If it does not, the resultant profile is restricted to the content hints supplied by the function.

CMMs can define additional custom content hints, for example:

- To indicate what kind of output is being produced, such as a photograph or a computer-generated graphic.
- To indicate that speed is more important than color image quality; therefore, compromised color is acceptable.

KcsMeasurementBase

```
typedef struct KcsMeasurementBase_s {
     unsigned long
                                   countSupplied;
     KcsAttrSpace
                                  inputSpace;
                                 outputSpace;
     KcsAttrSpace
     unsigned long
                                 numInComp;
     unsigned long
                                  numOutComp;
     unsigned long
                                   pad;
 } KcsMeasurementBase;
```

KcsMeasurementBase defines a common subset of information in the KcsCharacterizationData and KcsCalibrationData structures. Nothing in KcsMeasurementBase is extendable.

The countSupplied field represents the number of allocated color patches, or samples in the measurement set.

The inputSpace and outputSpace fields represent the input and output color spaces, respectively, for the measurement set.

The numInComp and numOutComp fields represent the number of input components (such as 3 for RGB) and the number of output components, respectively.

KcsMeasurementSample

KcsMeasurementSample holds a single measurement. Both the KcsCalibrationData and the KcsCharacterization data structures contain extendable arrays of KcsMeasurementSample structures. Each measurement has an input, an output, a measurement weight, standard deviation and sample type. The input and output color spaces are specified by fields in the KcsMeasurementBase structure, which is part of both the KcsCalibration and KcsCharacterization structures.

The weight field should contain a value greater than 0.0 and less than or equal to 1.0. This is to provide information about the importance of this color measurement. The KcsUpdateProfile() function may or may not use this field when performing the steps needed to update the profile. Hence, it is to be considered a hint. The default setting should be the value 1.0.

The standardDeviation field is used to record this value when the sample is the result of statistical averaging of multiple measurements.

The sampleType field is used to indicate that a sample is from a black, white, neutral, chromatic, or fluorescent color. The default value is chromatic.

To calibrate or characterize device profiles, the default KCMS CMM needs color measurements that contain both input and output values. The input and output fields hold the input and output values of a color measurement. For RGB monitors, the input values are a series of RGB values and the output values are measured luminants of the RGB value.

KcsMaxSamples equals 4, which allows up to four components of color to be stored in a measurement, for example, a CMYK color value. However, a three-component color value such as RGB or XYZ also can be stored. In such a case leave input [3] or output [3] undefined.

KcsOperationType

typedef unsigned long KcsOperationType;

KcsOperationType specifies the set of operations possible on a profile and the contents of the data on which the profile acts. It is an argument in these functions:

- KcsConnectProfiles()
- KcsOptimizeProfile()
- KcsEvaluate()

When used in KcsConnectProfiles() and KcsOptimizeProfile(), KcsOperationType limits the range of operations in a profile, thereby potentially speeding performance and reducing profile size. The operation hints and content hints are assigned positions in the load hints that let the application limit what resources are used from the initial loading of the profile.

When used in KcsEvaluate(), KcsOperationType indicates which kind of evaluation operation to perform. In this case, the operation type can specify only one operation; for example, your application cannot evaluate in the forward and simulate directions at the same time.

To help your application set the operation hints and content hints, the "C" API provides the following constants:

#define	KcsOpForward	(0x0000001)
#define	KcsOpReverse	(0x00000002)
#define	KcsOpSimulate	(0x0000004)
#define	KcsOpGamutTest	(0x0000008)
#define	KcsOpAll	(0x000003FF)
#define	KcsContUnknown	(0x0000000)
#define	KcsContGraphics	(0x00010000)
#define	KcsContImage	(0x00020000)
#define	KcsContColorimetric	(0x00040000)
#define	KcsContAll	(0x00FF0000)

KcsOptimizationType

typedef unsigned long KcsOptimizationType;

 ${\tt KcsOptimizationType} \ is \ the \ data \ type \ of \ 1 \ of \ the \ arguments \ to \ the \ {\tt KcsOptimizeProfile()} \ function.$

KcsOptimizationType indicates the types of optimization that should be performed on a profile. It can have any of the following values, alone or in combination. Note that these are only hints.

```
#define KcsOptNone (0)
#define KcsOptAccuracy (1<<0)
#define KcsOptSpeed (1<<1)
#define KcsOptSize (1<<2)
```

- KcsOptAccuracy—profile produces more accurate output colors when it is input to the KcsEvaluate() function.
- KcsOptSpeed—profile runs faster when it is input to the KcsEvaluate() function.
- KcsOptSize—profile uses as little space as possible.

KcsPixelLayout

The KcsPixelLayout structure describes both the source data buffer (the layout of the data to be converted) and the destination data buffer (the receptacle of the converted data) used by KcsEvaluate().

KcsPixelLayout describes a wide variety of pixel layouts in memory including:

- Component-interleaved data Color components of a pixel (for example, the red, green, and blue channels of an RGB image) are stored in consecutive memory addresses. (This is also called pixel-interleaved data.) See Figure 3–1 for a detailed diagram of this pixel layout.
- Row-interleaved data Image data is stored by row and, within each row, by sub-rows for each component.
- Planar or band-interleaved data Image data is stored by component, allowing the components to be stored in independently contiguous memory areas.

KcsPixelLayout can also hold *palette color*, or a *colormap* by allowing the application to describe the palette instead of the data itself, as well as allowing the application to describe a single pixel.

If an application stores its image data in a form that is not representable using the KcsPixelLayout structure, the application must convert the data into one of the representable forms before calling the KcsEvaluate() function.

The numbofComp field specifies the number of components (channels). For example, your application specifies the value 3 for RGB data or 4 for CMYK data.

The component field is an array of base type KcsComponent. It holds the information needed to describe a component (see "KcsComponent" on page 50 for more information). The KcsExtendableArray constant equals 4 by default. For ease of use, 4 was chosen because it can accommodate most applications, such as CMYK and RGB. It holds the upper limit. Having the open-ended array at the end of the structure allows your application to allocate a larger structure and to extend it past 4, if needed.

Use the following definitions to index the array:

RGB		KcsRGB_R	0
		KcsRGB_G	1
	#define	KcsRGB_B	2
CMY [K]	#define	KcsCMYK_C	0
	#define	KcsCMYK_M	1
	#define	KcsCMYK_Y	2
	#define	KcsCMYK_K	3
YCC	#define	KcsYCbC_Y	0
	#define	KcsYCbC_Cb	1
	#define	KcsYCbC_Cy	2
XYZ	#define	KcsCIEXYZ_X	0
	#define	KcsCIEXYZ_Y	1
	#define	KcsCIEXYZ_Z	2
хуҮ	#define	KcsCIExyY_x	1
	#define	KcsCIExyY_y	2
	#define	KcsCIExyY_Y	0
CIEuvL	#define	KcsCIEuvL_u	1
	#define	KcsCIEuvL_v	2
	#define	KcsCIEuvL_L	0
CIEL*u*v	#define	KcsCIELuv_L	0
	#define	KcsCIELuv_u	1
	#define	KcsCIELuv_v	2
CIEL*a*b*	#define	KcsCIELab_L	0
	#define	KcsCIELab_a	1
	#define	KcsCIELab_b	2
HSV	#define	KcsHSV_H	0
	#define	KcsHSV_S	1
	#define	KcsHSV_V	2
HLS	#define	KcsHSV_H	0
	#define	KcsHSV_L	1
	#define	KcsHSV_S	2
GRAY	#define	KcsGRAY_K	0

Note – A color space profile (CSP) must exist to support each color space listed above. See "Color Space Profile" on page 30 for a description of a CSP.

Two structures of type KcsPixelLayout are needed to describe the source data and destination data. Source and destination structures can point to the same data. If the CMM in use does not support this, or if there is some other mismatch between the CMM and the layout structures, KcsEvaluate() returns KCS_LAYOUT_UNSUPPORTED. For example, a CMM may not be able to support the way the source data and the destination data overlap in memory.

Your application can use a pixel layout structure to define any rectangular region of a larger image. Example 3–4 and Figure 3–1 illustrate the component-interleaved, 3-by-7 pixel layout supported in the API.

Example 3–4 uses pseudo-code to show how the pixel layout structure fields are set up.

EXAMPLE 3-4 Component-Interleaved, 3-by-7 Layout

```
numberOfComponents = 3 (Red, Green, and Blue)
     component[KcsRGB R].compType = KcsCompUFixed
     component[KcsRGB R].compDepth = 8 (bits per component)
     component[KcsRGB_R].colOffset = 4 (bytes)
     component[KcsRGB R].rowOffset = 12 (bytes)
     component[KcsRGB R].maxRow = 7 (pixels)
     component[KcsRGB_R].maxCol = 3 (pixels)
     component[KcsRGB_R].bitOffset = 0 (components are byte-aligned)
    component[KcsRGB R].addr = (address of red channel)
    component[KcsRGB G].compType = KcsCompUFixed
    component[KcsRGB G].compDepth = 8 (bits per component)
     component[KcsRGB_G].colOffset = 4 (bytes)
     component[KcsRGB_G].rowOffset = 12 (bytes)
     component[KcsRGB G].maxRow = 7 (pixels)
     component[KcsRGB G].maxCol = 3 (pixels)
     component[KcsRGB_G].bitOffset = 0 (components are byte-aligned)
     component[KcsRGB_G].addr = (address of green channel)
     component[KcsRGB B].compType = KcsCompUFixed
     component[KcsRGB_B].compDepth = 8 (bits per component)
     component[KcsRGB B].colOffset = 4 (bytes)
     component[KcsRGB_B].rowOffset = 12 (bytes)
     component[KcsRGB_B].maxRow = 7 (pixels)
     component[KcsRGB B].maxCol = 3 (pixels)
     component[KcsRGB B].bitOffset = 0 (components are byte-aligned
     component[KcsRGB_B].addr = (address of blue channel)
}
```

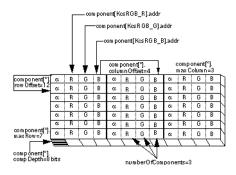


FIGURE 3-1 24-bit Color Component-Interleaved Data for RGB Pixel Image

KcsPixelLayoutSpeeds

```
typedef struct KcsPixelLayoutSpeeds_s {
      KcsPixelLayout
                                         supportedLayout;
     KcsEvalSpeed
                                       speed;
 }KcsPixelLayoutSpeeds;
```

KcsPixelLayoutSpeeds, used in the KcsAttributeValue structure, defines the relationship between a CMM's support of a pixel layout and how efficiently it uses that layout. Some CMMs are optimized for certain layouts. This allows the application to maximize a CMM's performance based on the information returned by KcsPixelLayoutSpeeds.

KcsProfileDesc

```
typedef struct KcsProfileDesc_s {
     KcsProfileType
                                       type;
     union {
          struct file_f {
                                  offset;
                                                  /* Offset into the file */
               long
               KcsFileId
                                  openFileId;
                                                  /* File descriptor */
          } file;
          struct memPtr_f {
                                                  /* Pointer to start of memory */
               void
                                  *memPtr;
               long
                                  offset;
                                                  /* Offset to the profile */
                                                  /* Size of the profile */
               long
                                  size;
          } memPtr;
#ifdef KCS ON SOLARIS
          struct solarisFile f {
                                  *fileName;
                                                  /* Name of the file */
               char
                                                  /* Host name */
               char
                                  *hostName;
               int
                                  oflag;
                                                  /* How to open it, see open(2) */
```

```
mode t
                                 mode;
                                                 /* This is a u long, see open(2) */
         } solarisFile;
         struct xWindow f {
              Display
                                *dpy;
                                                /* Display pointer */
                                                /* Screen number */
              int
                                screen:
                                *visual;
                                                /* Pointer to windows visual */
              Visual
                                                /* Reserved for KCMS internal use */
              long
                                reserved;
         } xwin;
#endif KCS_ON_SOLARIS
         long pad[4];
                                                 /* Maximum size of union */
    } desc;
} KcsProfileDesc;
```

KcsProfileDesc is a data structure that describes a profile and the kind of mechanism in which to load and save that profile. The mechanism is platform independent. A profile can reside in the file system, on a remote network device, in a piece of hardware or its device driver, in a contiguous piece of memory, and so on. KcsProfileDesc is a union to minimize space and to allow for future flexibility. Thus, the actual definition can be augmented to provide additional locations where a profile may reside in the system.

The types of profiles supported by each type are summarized below. See "KcsProfileType" on page 67 for more information on these profiles.

KcsFileProfile

The calling application opens the file and passes the KCMS framework a KcsFileId, openFileId, and an offset from the start of the file to the start of the profile data. This profile type is most likely used for profiles embedded in other files, such as TIFF.

KcsMemoryProfile

The calling application has loaded the profile into program memory. The offset value determines where the profile data starts relative to memPtr. The size value is the profile's size in bytes.

KcsSolarisProfile

The calling application supplies the name of a file, fileName, and its location, hostName. The KcsSolarisProfile loadable module searches for the name supplied in fileName. It searches the following directories in the order listed:

- 1. The current directory
- 2. Directories listed by the KCMS_PROFILES environment variable, which is a colon-separated list of directories
- 3. /etc/openwin/devdata/profiles

4. /usr/openwin/etc/devdata/profiles

If hostName is non-NULL, the KcsSolarisProfile loadable module first checks if the name supplied is the name of the current machine. If it is not the the current machine's name, the KcsSolarisProfile loadable module opens a connection to the RPC daemon, kcms server (1) () and tries to locate the profile on a remote machine. The RPC daemon searches only in the last two directories for the profile (#3 and #4), and only reads remote profiles.

The application does not need to supply the full name of the file; the KcsSolarisProfile loadable module automatically adds the following suffixes.

.mon	Monitor
.spc	Color space
.inp	Input (scanner)
.out	Output (printer)

KcsWindowProfile

The calling application supplies X11 Window System information and then the KcsWindowProfile loadable module matches a corresponding profile with the Display*, screen number, and Visual*.

Remote display capabilities are handled using the RPC daemon kcms server(1)(). The location and name of the host is derived from the X11 display pointer. Remote profiles have read-only permissions.

KcsProfileId

```
typedef long KcsProfileId;
```

KcsProfileId is a data type used in all API functions, except KcsSetCallback(). A KcsProfileId variable identifies a particular loaded profile in the KCMS framework. It is an opaque data type. Your application should not manipulate this variable directly, because the results of doing so are unpredictable. The KcsLoadProfile() and KcsConnectProfile() functions return a KcsProfileId.

KcsProfileType

```
typedef enum {
                                                      = 0x46696C65, /* File */
= 0x4D426C00, /* MBl */
      KcsFileProfile
      KcsMemoryProfile
```

Each KcsProfileType entry is a 4-byte hexadecimal value that is translated into a 4-byte ASCII string. This string is used as a key to determine which KCMS CMM module to use when loading or saving the profile into KCMS.

KcsFileProfile and KcsMemoryProfile are always included with KCMS. KcsSolarisProfile and KcsWindowProfile are dynamically loaded when needed.

See "KcsProfileDesc" on page 65 for details on using each type.

The type of color measurements depends on the specific device type. The default KCMS CMM supports scanner and monitor profile updates. For each of these devices, the color measurements are different. See Chapter 4 for a complete specification of the measurements passed to KcsUpdateProfile() for each device type.

KcsSampleType

typedef unsigned long KcsSampleType;

KcsSampleType is the data type of a field in the KcsComponent structure. It is an enumerated constant with any of the values shown in Table 3–4. A variable of type KcsSampleType holds the data type of samples of each color channel.

The "C" API uses the KcsSampleType value with the compDepth field of KcsComponent. The compDepth field specifies the number of bits for each channel. For example, an RGB color space has three channels. If each represents its color in 8 fixed-point bits, the value of KcsSampleType is KcsCompUFixed.

 TABLE 3-4 KcsSampleType Constants

Enumerated Constant	Data Type of Channel
#define KcsCompFixed 1	Signed fixed-point sample
#define KcsCompUFixed 2	Unsigned fixed-point sample
#define KcsCompFloat 3	Floating point
#define KcsCompName 4	A named color space component

KcsStatusId

Every function in the "C" API returns a status code that indicates success or the reason for failure. A status code is an error or warning message. The KcsStatusId enumerated type is a list of all available status codes. KcsStatusId is defined in kcsstats.h.

See Chapter 6, for a complete list of all the enumerated constants and their meanings.

Functions

In This Chapter

This chapter describes in detail each "C" API function you can use in applications. It describes each function's signature, use, arguments, and return values. For several functions, the chapter provides code examples. The functions are defined in the kcs.h header file and are presented in alphabetical order.

All constants, definitions, macros, and data types are defined in Chapter 3, Chapter 5, and in the ICC profile format specification. By default, the ICC specification is located on-line in the SUNWsdk/kcms/doc directory. For the latest version of the specification, see the web site at http://www.color.org.

These API functions support error and warning messages returned by the operating system. See Chapter 6, for all error and warning messages returned by these functions.

KcsAvailable()

KcsStatusId
 KcsAvailable(long *response)

Purpose

The KcsAvailable() function determines if the KCMS framework has been installed on the system. This function is provided primarily for cross-platform compatibility.

Arguments

TABLE 4-1 KcsAvailable() Arguments

Argument	Description	
response	A pointer to a long for temporary use in the KcsAvailable() function.	

Returns

TABLE 4-2 KcsAvailable() Return Strings

KCS SUCCESS

KCS SUCCESS is always returned in the Solaris environment.

KcsConnectProfiles()

KcsStatusId

Purpose

Use KcsConnectProfiles () to combine several existing profiles into a new complete profile, or to restrict the functionality of a single existing profile to make it more efficient.

If KcsConnectProfiles() returns successfully, it generates a new profile from the sequence of existing profiles. The reference (profile Id) to this new profile is stored in the resultProfileId argument. With this reference, you can free the resources of the existing profiles in profileSequence if they are no longer required. Use KcsFreeProfile() to release the resources.

Note — If you have minimized a profile's load operation or state with operationLoadSet or with KcsOptimizeProfile() ("KcsOptimizeProfile()" on page 89), only that load operation or state is saved with KcsSaveProfile(). Therefore, operations not included in the profile are not available the next time the profile is loaded.

If the last profile in a sequence to be connected includes a gamut transform, the operation hint KcsOpGamutTest (see "Operation Hint Constants" on page 57) may be requested for that profile. The result of KcsEvaluate() with this gamut hint is a bit map image that contains 1 bit for each pixel in the original image. In the bit map, 0 means the color is in the gamut of the device requested by the final profile, and FF means the color is out of gamut (that is, the color cannot be represented by the device).

Arguments

TABLE 4-3 KcsConnectProfiles() Arguments

Argument	Description
resultProfileId	The identifier of the profile returned if this function executes successfully.
profileCount	The number of profiles to be connected.
profileSequence	An array of the Ids of the profiles to be connected.
operationLoadSet	One or more flags symbolizing the kind of information in the resultant profile. It also describes what, how, when, and where to load and unload the resulting resultProfileId. See "KcsLoadHints" on page 54 for more information.
failedProfileIndex	KcsConnectProfiles() returns an integer in failedProfileIndex. This value has meaning only when KcsConnectProfiles() returns a value other than KCS_SUCCESS. If the function fails, this index helps you identify which input profile caused the failure. If the index = 0, the first profile in profileSequence failed; if index = 1, the second profile in profileSequence failed, and so on. A common problem when making the resultant profile is that the profiles specified in profileSequence could not be connected. In this case, the index returns an integer symbolizing the latter profile in a failed connection pair. For example, if the first profile and second profile in the sequence were mismatched, the index contains 1 (for the second profile).

Returns

TABLE 4-4 KcsConnectProfiles() Return Strings

```
KCS_SUCCESS
KCS_PROF_ID_BAD
KCS_MEM_ALLOC_ERROR
KCS_CONNECT_PRECISION_UNACCEPTABLE
```

KCS_CONNECT_OPT_FORCED_DATA_LOSS

Example

EXAMPLE 4–1 KcsConnectProfiles()

```
KcsProfileDesc
                              scannerDesc, monitorDesc, completeDesc;
KcsProfileId
                             scannerProfile, monitorProfile;
KcsProfileId
                            profileSequence[2], completeProfile;
KcsStatusId
                           status:
KcsErrDesc
                            errDesc;
u long
                      failedProfileNum;
KcsOperationType=(KcsOpForward+KcsContImage);
/*file names input a program arguments */
scannerDesc.type = KcsSolarisProfile;
scannerDesc.desc.solarisFile.fileName = argv[1];
scannerDesc.desc.solarisFile.hostName = NULL;
scannerDesc.desc.solarisFile.oflag = O RDONLY;
scannerDesc.desc.solarisFile.mode = 0;
monitorDesc.type = KcsSolarisProfile;
monitorDesc.desc.solarisFile.fileName = argv[2];
monitorDesc.desc.solarisFile.hostName = NULL;
monitorDesc.desc.solarisFile.oflag = O_RDONLY;
monitorDesc.desc.solarisFile.mode = 0;
status = KcsLoadProfile(&scannerProfile, &scannerDesc, KcsLoadAllNow);
if(status != KCS_SUCCESS) {
    KcsGetLastError(&errDesc);
    printf("Scanner LoadProfile error: %s\n", errDesc.desc);
    exit(1);
status = KcsLoadProfile(&monitorProfile, &monitorDesc, KcsLoadAllNow);
if(status != KCS_SUCCESS) {
    KcsGetLastError(&errDesc):
    printf("Monitor LoadProfile error: %s\n", errDesc.desc);
    exit(1);
/* See if we can combine them */
profileSequence[0] = scannerProfile;
profileSequence[1] = monitorProfile;
status = KcsConnectProfiles(&completeProfile, 2, profileSequence, op,
         &failedProfileNum);
```

EXAMPLE 4–1 KcsConnectProfiles() (Continued)

```
if(status != KCS_SUCCESS) {
   KcsGetLastError(&errDesc);
   printf("ConnectProfile error: %s\n", errDesc.desc);
   fprintf(stderr, "Failed in profile number %d\n", failedProfileNum);
    exit(1);
```

KcsCreateProfile()

```
KcsStatusId
KcsCreateProfile(KcsProfileId *resultProfileId,
        KcsCreationDesc *desc)
```

Purpose

Use KcsCreateProfile() to create an empty profile. The profile will contain neither attributes nor CMM-specific data.

Note - Currently, your application cannot call KcsGetAttribute() for a list of the installed and available CMMs. The workaround is to load all available profiles and call K()csGetAttribute() for each individual CMM type.

Arguments

TABLE 4-5 KcsCreateProfile() Arguments

Argument	Description
resultProfileId	The reference to the resultant profile, returned if the function executes successfully.
desc	This is a pointer to a KcsCreationDesc (see "KcsCreationDesc" on page 51) structure that describes the static store used to save the profile and an extendable union of profile information used to create the profile. The id member of the union describes which CMM and version to use, and the profile format and version to use.
	If desc is NULL the default CMM and profile format are used.

Returns

TABLE 4-6 KcsCreateProfile() Return Strings

```
KCS_SUCCESS

KCS_MEM_ALLOC_ERROR
```

Example

```
EXAMPLE 4-2 KcsCreateProfile()
```

```
KcsProfileDesc
                                              desc;
KcsCreationDesc
                                                c_desc;
KcsProfileId
                                             profileid;
KcsStatusId
                                            status;
/* The filename is a command line argument */
/* Create a new profile with the default CMM */
desc.type = KcsSolarisProfile;
desc.desc.solarisFile.fileName = argv[1];
desc.desc.solarisFile.hostName = NULL;
desc.desc.solarisFile.oflag = O RDWR|O CREAT|O TRUNC;
desc.desc.solarisFile.mode = 0666;
c desc.profileDesc = &desc;
c desc.desc.id.cmmId = 0;
c desc.desc.id.cmmVersionId = 0;
c desc.desc.id.profileId = 0;
c desc.desc.id.profileVersionId = 0;
status = KcsCreateProfile(&profileid, &c_desc);
if(status != KCS_SUCCESS) {
    KcsGetLastError(&errDesc);
    printf("CreateProfile error: %s\n", errDesc.desc);
```

Note - Other required fields in the profile must be set with KcsSetAttribute().

KcsEvaluate()

Purpose

Use KcsEvaluate() to apply a color profile to input color data to produce color-corrected output data.

See "KcsPixelLayout" on page 62 for more information about using pixel layouts in this context.

Arguments

TABLE 4-7 KcsEvaluate() Arguments

Argument	Description
profile	The identifier of the profile to be applied to the input data. (If the operation specified when the profile was created in KcsConnectProfiles() does not match the operation specified in KcsEvaluate(), the status string KCS_EVAL_ONLY_ONE_OP_ALLOWED is returned. If, for example, your application wants to evaluate forward (specifies KcsOpForward in KcsEvaluate()) with a profile it creates with KcsConnectProfiles() to simulate (uses KcsOpSimulate in KcsConnectProfiles()), this particular status string would be returned.
operation	The kind of data to be operated on, and the kind of profile evaluation to be performed on, the data. (See "Operation Hint Constants" on page 57 and "Content Hint Constants" on page 58 more information.) Note that only 1 bit can be set for KcsEvaluate().
srcData	The description of the source color data to be transformed by the profile.
destData	The description of the area (the destination) to which the transformed data is written.

Returns

TABLE 4-8 KcsEvaluate() Return Strings

```
KCS SUCCESS
KCS_OPERATION_CANCELLED
KCS_PROF_ID_BAD
KCS_MEM_ALLOC_ERROR
KCS_EVAL_ONLY_ONE_OP_ALLOWED
KCS_EVAL_TOO_MANY_CHANNELS
KCS_EVAL_BUFFER_OVERFLOW
KCS_LAYOUT_INVALID
```

```
KCS_LAYOUT_UNSUPPORTED
KCS_LAYOUT_MISMATCH
```

Example

EXAMPLE 4-3 KcsEvaluate()

KcsFreeProfile()

Purpose

Use KcsFreeProfile() to release all resources a loaded profile is using. A loaded profile uses memory and additional types of resources.

The KCMS framework does not automatically save profile changes when your application terminates. To save profile changes, your application must call KcsSaveProfile().

Note — If the application passes a KcsFileProfile type of KcsProfileDesc as an argument, KcsFreeProfile() does not close the KcsFileId contained in the file entry of the KcsProfileDesc union.

Arguments

TABLE 4-9 KcsFreeProfile() Arguments

Argument	Description
profile	The identifier of a loaded profile.

Returns

TABLE 4-10 KcsConnectProfiles() Return Strings

```
KCS SUCCESS
KCS_PROF_ID_BAD
```

Example

```
EXAMPLE 4-4 KcsFreeProfile()
KcsProfileId
                                    profile;
 /* Complete all processing. */
KcsFreeProfile(profile);
```

KcsGetAttribute()

```
KcsStatusId
KcsGetAttribute(KcsProfileId profile, KcsAttributeName name,
         KcsAttributeValue *value)
```

Purpose

Use KcsGetAttribute() to find the value of a particular attribute of the given profile. (See Chapter 5 for more information on attributes.)

Arguments

TABLE 4-11 KcsGetAttribute() Arguments

Argument	Description
profile	The identifier of the loaded profile.
name	The attribute name. See "List of All Attributes" on page 112 for the names of all the attributes KCMS allows your application to specify in a call to this function.
value	A pointer to the structure to hold the value of the profile's attribute. Your application needs to set the countSupplied field in the value argument. If your application does not set it, the warning KCS_ATTR_LARGE_CT_SUPPLIED or the error KCS_ATTR_CT_ZERO_OR_NEG may be returned.

Returns

TABLE 4-12 KcsGetAttribute() Return Strings

```
KCS_SUCCESS

KCS_PROF_ID_BAD

KCS_ATTR_NAME_OUT_OF_RANGE

KCS_ATTR_CT_ZERO_OR_NEG

KCS_ATTR_LARGE_CT_SUPPLIED (warning)
```

Example

EXAMPLE 4-5 KcsGetAttribute()

EXAMPLE 4-5 KcsGetAttribute() (Continued) void print header(icHeader *hdr) char charstring[5]; printf("Size in bytes = $d\n"$, hdr->size); printf("CMM Id = $0x%x\n"$, hdr->cmmId); printf("Major version number = 0x%x\n", hdr->version>>24); printf("Minor version number = 0x%x\n", (hdr->version&0x00FF0000)>>16); switch(hdr->deviceClass) { case icSigInputClass : printf("deviceClass = input\n"); break; case icSigDisplayClass : printf("deviceClass = display\n"); break; case icSigOutputClass : printf("deviceClass = output\n"); break: case icSigLinkClass : printf("deviceClass = link\n"); break: case icSigAbstractClass : printf("deviceClass = abstract\n"); break; case icSigColorSpaceClass : printf("deviceClass = colorspace\n"); break; default : printf("Unknown\n"); break; } memset(charstring, 0 ,5); memcpy(charstring, &hdr->colorSpace, 4); printf("colorspace = %s\n", charstring); memset(charstring, 0 ,5); memcpy(charstring, &hdr->pcs, 4); printf("profile connection space = %s\n", charstring); printf("date = %d/%d/%d, ", hdr->date.day,hdr->date.month, hdr->date.year); printf("time = %d:%d:%d\n", hdr->date.hours,hdr->date.minutes, hdr->date.seconds); memset(charstring, 0 ,5); memcpy(charstring, &hdr->magic, 4);

printf("magic number = %s\n", charstring);

switch(hdr->platform) {

EXAMPLE 4–5 KcsGetAttribute() (Continued)

```
case icSigMacintosh :
   printf("platform = Macintosh\n");
   break;
case icSigMicrosoft :
   printf("platform = Microsoft\n");
   break;
case icSigSolaris :
   printf("platform = Solaris\n");
   break;
case icSigSGI :
   printf("platform = SGI\n");
   break:
case icSigTaligent :
   printf("platform = Taligent\n");
   break;
default :
   printf("Unknown\n");
   break;
if(hdr->flags && icEmbeddedProfileTrue)
   printf("Embedded profile.\n");
   printf("Non-embedded profile\n");
if(hdr->flags && icUseWithEmbeddedDataOnly)
   printf("If this profile is embedded, it is not allowed to strip
                it out and use it independently.\n");
else
   printf("OK to strip embedded profile out and use> > # end of Para
```

KcsGetLastError()

```
KcsStatusId
  KcsGetLastError (KcsErrDesc *errDesc)
```

Purpose

Use KcsGetLastError() to find information about the most recent error.

Arguments

TABLE 4-13 KcsGetLastError() Arguments

Argument	Description	
errDesc	A pointer to the structure holding information about the last error.	
	If an operating-system-defined error occurs, the sysErrNo field is set.	
	The desc field contains the description of the particular statld. This is either a string in Table 6–1 or Table 6–2, or the literal string "Internal Color Processor Error" or "No description for this status id number". See "Localizing Status Messages" on page 140, in Chapter 6, for information on using KcsGetLastError() to localize KcsStatusId.	

Returns

TABLE 4-14 KcsGetLastError() Return Strings

KCS SUCCESS

Example

```
EXAMPLE 4-6 KcsGetLastError()
KcsErrDesc
                          errDesc;
status = KcsLoadProfile(&profile, &profileDesc,
            KcsLoadAttributesNow);
 if (status != KCS_SUCCESS) {
    status = KcsGetLastError(&errDesc);
    fprintf(stderr,"%s KcsLoadProfile failed error = %s\n",
                errDesc.desc);
     exit(1);
 }
```

KcsLoadProfile()

```
KcsStatusId
KcsLoadProfile(KcsProfileId *profile,
        KcsProfileDesc *desc, KcsLoadHints loadHints)
```

Purpose

Use KcsLoadProfile() to load a profile and all of its resources into the system.

The function uses desc to determine where to get the data to generate the profile's resources in the system. (See "KcsProfileDesc" on page 65 for an in-depth description of KcsProfileDesc.) It uses profile to return a reference to the loaded profile. This reference is needed by other API functions.

Your application can determine the length of the data read from the file by calling KcsGetAttribute() and supplying the icHeader attribute. The value of size in the icHeader structure is the size of the profile. (For the format of the icHeader structure, see "icHeader" on page 132.)

With the loadHints argument, KcsLoadProfile() allows the application to suggest how the KCMS framework manages the memory and other resources associated with a loaded profile. Although this is a flexible mechanism, these caveats apply:

- The load hints are merely hints, which means the KCMS framework can ignore them. However, because the functionality of various CMMs loaded by the KCMS framework cannot always be determined, your application should supply the load hints anyway. Furthermore, even if a CMM loaded by the KCMS framework does not support a particular load hint in its current release, it may support it in future releases.
- If the application supplies a hint that indicates that the profile is to be loaded at a time other than now, it must keep the described mechanism open to allow for data access at a future and somewhat arbitrary time. For example, if the application specifies KcsLoadWhenNecessary and the desc argument describes a file, and the application uses a KcsFileId, it cannot close the file until it first frees the profile. This allows the KCMS framework to read any necessary data to load the profile at any time.

Note – If you use the KcsFileId entry in the file part of the KcsProfileDesc union, KcsFileId marks the *current position* within an open file. After a call to KcsLoadProfile(), the current position is undefined. The application must reset the pointer before doing any other I/O.

After your application is finished with the profile, it should call KcsFreeProfile() to release the resources allocated by the profile.

Arguments

TABLE 4-15 KcsLoadProfile() Arguments

Argument	Description
profile	The identifier of the profile returned after the profile is loaded into memory. This value serves as an argument to all other functions, such as KcsEvaluate().
desc	The location of the profile's static storage, needed to obtain the data required to generate the profile's resources. It is specified as a union of independent static storage mechanisms. The KcsProfileDesc structure (see "KcsProfileDesc" on page 65) has a field that identifies which storage mechanism to use.

TABLE 4-15 KcsLoadProfile() Arguments (Continued)

Argument	Description
loadHints	The set of bits describing what, how, when, and where to load and unload profile. See "KcsLoadHints" on page 54 for information on the KcsLoadHints data type. Also see "Operation Hint Constants" on page 57 for constraints on the operations your application can specify to this function.

Returns

TABLE 4-16 KcsConnectProfiles() Return Strings

```
KCS SUCCESS
KCS_MEM_ALLOC_ERROR
KCS_IO_READ_ERR
KCS_IO_SEEK_ERR
KCS_SOLARIS_FILE_NOT_OPENED
KCS SOLARIS FILE RO
KCS_SOLARIS_FILE_LOCKED
KCS_SOLARIS_FILE_NAME_NULL
KCS X11 DATA NULL
KCS_X11_PROFILE_NOT_LOADED
KCS_X11_PROFILE_RO
```

Example

EXAMPLE 4-7 KcsLoadProfile()

```
scannerFd, monitorFd, completeFd;
KcsProfileDesc scannerDesc, monitorDesc, completeDesc;
KcsProfileId scannerProfile, monitorProfile;
KcsProfileId profileSequence[2], completeProfile;
KcsStatusId status;
KcsAttributeValue attrValue;
KcsAttributeName i;
KcsOperationType op = (KcsOpForward+KcsContImage);
\verb"u_long" failedProfileNum";
extern void
                 kcs_timer(int);
if (argc > 4) {
fprintf(stderr,"Usage : kcstest profile_1 profile_2 [save_profile]\n");
exit(1);
}
```

```
#ifdef FILE DESC
   /* Open up the files from disk */
   scannerDesc.type = KcsFileProfile;
   scannerFd = open(argv[1], O_RDONLY);
   if (scannerFd == -1) {
   perror("Failed to open scanner profile");
   exit(1);
   scannerDesc.desc.file.openFileId = scannerFd;
   scannerDesc.desc.file.offset = 0;
   monitorDesc.type = KcsFileProfile;
   monitorFd = open(argv[2], O RDONLY);
   if (monitorFd == -1) {
   perror("Failed to open monitor profile");
   exit(1);
   monitorDesc.desc.file.openFileId = monitorFd;
   monitorDesc.desc.file.offset = 0;
#endif
#ifdef FILE NAME
   scannerDesc.type = KcsSolarisProfile;
   scannerDesc.desc.solarisFile.fileName = argv[1];
   scannerDesc.desc.solarisFile.hostName = NULL;
   scannerDesc.desc.solarisFile.oflag = O RDONLY;
   scannerDesc.desc.solarisFile.mode = 0;
   monitorDesc.type = KcsSolarisProfile;
   monitorDesc.desc.solarisFile.fileName = argv[2];
   monitorDesc.desc.solarisFile.hostName = NULL;
   monitorDesc.desc.solarisFile.oflag = O_RDONLY;
   monitorDesc.desc.solarisFile.mode = 0;
#endif
   /* Load the profiles */
   printf("Load scanner profile\n");
   kcs timer(START);
   status = KcsLoadProfile(&scannerProfile, &scannerDesc, KcsLoadAllNow);
   kcs timer(STOP);
   if (status != KCS SUCCESS) {
    fprintf(stderr,"Scanner KcsLoadProfile failed error = 0x%x\n", status);
#ifdef FILE DESC
   close(scannerFd);
   close(monitorFd);
#endif
   exit(1);
   printf("Load monitor profile\n");
   kcs timer(START);
   status = KcsLoadProfile(&monitorProfile, &monitorDesc, KcsLoadAllNow);
```

EXAMPLE 4-7 KcsLoadProfile() (Continued)

```
kcs_timer(STOP);
   if (status != KCS SUCCESS) {
   fprintf(stderr,"MonitoKcsLoadProfile failed error = 0x%x\n", status);
#ifdef FILE DESC
   close(scannerFd);
   close(monitorFd);
#endif
   exit(1);
    }
```

KcsModifyLoadHints()

```
KcsStatusId
KcsModifyLoadHints(KcsProfileId profile,
         KcsLoadHints newHints)
```

Purpose

KcsModifyLoadHints() applies a new set of load hints to a profile already loaded. If, for example, your application no longer needs to simulate a profile and available memory is limited, it can use this function to unload the simulation portion of the profile immediately, making more memory available for it to run.

Typically you would use this function to load the operation hints (transforms) for a profile whose attributes only were previously loaded. (For details on operation hints, see "Operation Hint Constants" on page 57.)

Note – Remember that the load hints are just that—hints to the KCMS framework. Although the KCMS framework tries to accomplish what is specified, and typically does, it cannot guarantee everything exactly as hinted. It is subject to what the CMM supports.

Arguments

TABLE 4-17 KcsModifyLoadHints() Arguments

Argument	Description
profile	The identifier of the loaded profile.

TABLE 4-17 KcsModifyLoadHints() Arguments (Continued)

Argument	Description
newHints	The set of bits describing what, how, when, and where to load and unload profile. See "KcsLoadHints" on page 54 for more information.

Returns

TABLE 4-18 KcsModifyLoadHints() Return Strings

```
KCS_SUCCESS
KCS_PROF_ID_BAD
KCS MEM ALLOC ERROR
```

Example

```
EXAMPLE 4-8 KcsModifyLoadHints()
```

```
KcsProfileId
                                     profileid;
KcsErrDesc
                                   errDesc;
KcsProfileDesc
                                      profileDesc;
KcsProfileId
                                      profile;
KcsStatusId
                                    status;
KcsLoadHints
                                    newhints;
/* profile name is a command line argument */
profileDesc.type = KcsSolarisProfile;
profileDesc.desc.solarisFile.fileName = argv[1];
profileDesc.desc.solarisFile.hostName = NULL;
profileDesc.desc.solarisFile.mode = 0;
profileDesc.desc.solarisFile.oflag = NULL;
status = KcsLoadProfile(&profile, &profileDesc, KcsLoadAttributesNow);
if (status != KCS SUCCESS) {
    status = KcsGetLastError(&errDesc);
    fprintf(stderr,"%s KcsLoadProfile failed error = %s\n",
            argv[optind], errDesc.desc);
    exit(1);
}
/* suppose it was determined that this is the profile we want to *
 * use for evaluating data. We want to load it all in now. */
newhints = KcsLoadAllNow;
status = KcsModifyLoadHints(profile, newhints);
if (status != KCS_SUCCESS) {
    status = KcsGetLastError(&errDesc);
    fprintf(stderr," ModifyHints failed error = %s\n", errDesc.desc);
```

```
(Continued)
EXAMPLE 4-8 KcsModifyLoadHints()
```

```
exit(1);
```

KcsOptimizeProfile()

KcsStatusId

KcsOptimizeProfile(KcsProfileId profile, KcsOptimizationType optimizationType, KcsLoadHints operationLoadSet)

Purpose

Use KcsOptimizeProfile() to optimize the profile by:

- Reducing the profile's size
- Increasing the profile's speed
- Increasing the profile's accuracy

Optimization is CMM dependent. The CMM always interprets the load hints in terms of the particular situation.

Note – If your application has minimized a profile's load operation or state with operationLoadSet or with KcsOptimizeProfile(), only that load operation or state is saved with KcsSaveProfile(). Therefore, operations not included in the profile are not available the next time the profile is loaded.

Arguments

TABLE 4-19 KcsOptimizeProfile() Arguments

Argument	Description
profile	The identifier of the profile.
optimizationType	The kinds of optimization (size, speed, and accuracy) your application wants to perform on the profile. (See "KcsOptimizationType" on page 61 for more information.) When a combination of values is specified, it is up to the CMM to determine which value is more important.
operationLoadSet	One or more flags symbolizing the kind of information wanted in profile. It also describes what, how, when, and where to load and unload profile. See "KcsLoadHints" on page 54 for more information.

Returns

TABLE 4-20 KcsOptimizeProfile() Return Strings

```
KCS_SUCCESS

KCS_OPERATION_CANCELLED

KCS_MEM_ALLOC_ERROR

KCS_PROF_ID_BAD
```

Example

```
EXAMPLE 4-9 KcsOptimizeProfile()
```

KcsSaveProfile()

```
KcsStatusId
  KcsSaveProfile (KcsProfileId profile, KcsProfileDesc *desc)
```

Purpose

Use KcsSaveProfile() to save a loaded profile, and any changes to its attributes or profile data, to the mechanism described by desc.

If supported by the mechanism, a profile's state can be saved at an offset. For example, if the mechanism indicates a file, the following two situations are applicable:

- Your application creates a file containing only one profile. In this case most typically the offset is 0.
- Your application creates a file containing one profile plus some application data (like a TIFF file). Your application must ensure that the profile fits into the file format and does not overwrite data nor is itself overwritten. It can determine the length of the data read from the file by calling KcsGetAttribute() and

supplying the icHeader attribute. The value of size in the icHeader structure is the size of the profile. For the format of the icHeader structure, see "icHeader" on page 132.

KcsSaveProfile() writes information, but does not free the profile. Even after saving the profile, the application can continue to use it. In fact, the application must call KcsFreeProfile() to free all resources associated with the profile.

Arguments

TABLE 4-21 KcsSaveProfile() Arguments

Argument	Description
profile	The identifier of the loaded profile. Typically, your application obtains this value when it calls KcsLoadProfile() or KcsConnectProfiles().
desc	The location of the profile's static storage mechanism, needed to obtain the data required to generate the profile's resources. It is specified as a union of independent static storage mechanisms. This argument has a field that identifies which storage mechanism to use. If this field is NULL, the profile is saved through the same mechanism from which it was loaded. (See "KcsProfileId" on page 67 for more information.)

Returns

TABLE 4-22 KcsSaveProfile() Return Strings

```
KCS SUCCESS
KCS_IO_WRITE_ERR
KCS_IO_READ_ERR
KCS_IO_SEEK_ERR
KCS_SOLARIS_FILE_NOT_OPENED
KCS SOLARIS FILE RO
KCS_SOLARIS_FILE_LOCKED
KCS_SOLARIS_FILE_NAME_NULL
KCS_X11_DATA_NULL
KCS_X11_PROFILE_NOT_LOADED
KCS X11 PROFILE RO
```

Example

EXAMPLE 4-10 KcsSaveProfile()

```
KcsProfileDesc
                                      desc;
{\tt KcsProfileId}
                                     profileid;
 KcsStatusId
                                     status;
 KcsErrDesc
                                     errDesc;
 /*see example kcms_update.c for a full example code */
desc.type = KcsSolarisProfile;
 desc.desc.solarisFile.fileName = argv[1];
 desc.desc.solarisFile.hostName = NULL;
 desc.desc.solarisFile.mode = 0;
 desc.desc.solarisFile.oflag = O_RDWR
 status = KcsSaveProfile(profileid, &desc);
 if(status != KCS SUCCESS) {
     status = KcsGetLastError(&errDesc);
     fprintf(stderr,"KcsSaveProfile failed error = %s\n", errDesc.desc);
 KcsFreeProfile(profileid);
```

Note – If you are saving a *new* profile, use the following assignments instead of the assignments in Example 4–10.

```
desc.desc.solarisFile.mode = 0666;
desc.desc.solarisFile.oflag = 0 RDWR | 0 CREAT | 0 TRUNC;
```

KcsSetAttribute()

Purpose

Use KcsSetAttribute() to create, to modify, or to delete a specific attribute in a profile. See Chapter 5 for details on attributes.

Note - KcsSetAttribute() cannot be used to modify the value of the icSigProfileSequenceDescriptionTag attribute. The attribute is read only.

Arguments

TABLE 4-23 KcsSetAttribute() Arguments

Argument	Description
profile	The identifier of the profile.
name	The name of the attribute to be created, modified, or deleted. If this attribute is already used in the profile, this function overwrites its value. If this attribute does not already exist, the function creates it. See "List of All Attributes" on page 112 for the names of all the attributes KCMS allows your application to specify in a call to this function.
value	A pointer to the value for the attribute. If the attribute already exists, value becomes the attribute's new value. If the attribute does not already exist, this function creates it and sets its original value to value. To delete an existing attribute, set value to NULL.

Note – For this function to execute correctly, your application must check what needs to be set in the KcsAttributeBase structure (part of the KcsAttributeValue structure). A valid type and number of tokens found in the attribute must be set.

Returns

TABLE 4-24 KcsConnectProfiles() Return Strings

```
KCS SUCCESS
KCS_MEM_ALLOC_ERROR
KCS_PROF_ID_BAD
KCS ATTR NAME OUT OF RANGE
KCS_ATTR_TYPE_UNKNOWN
KCS_ATTR_NEG_CT_SUPPLIED
KCS_ATTR_LARGE_CT_SUPPLIED
```

Example

EXAMPLE 4-11 KcsSetAttribute()

```
#include "kcms utils.h"
#define SAMPLE WORDS "A profile created using kcms create"
KcsProfileId
                                profileid;
KcsStatusId
                               status;
KcsAttributeValue
                                     attrValue;
```

EXAMPLE 4-11 KcsSetAttribute() (Continued)

```
KcsAttributeValue
                                     *attrValue2;
KcsAttributeValue
                                     *attrValuePtr;
KcsErrDesc
                             errDesc:
                      sizemeas, size, nvalues, i, j;
int
time t
                         clocktime;
struct tm
                            *datetime:
size t
                         rc;
char
                        *description;
char
                        attr[256];
double
                          test double[3];
/* Fill out the measurement structures - The illuminant must be D50 */
test double[0] = 0.9642;
test double[1] = 1.0;
test double[2] = 0.8249;
/* open or create a profile, then set some attributes */
if ((description = (char *)malloc(strlen(SAMPLE_WORDS) + 1)) == NULL) {
   perror("malloc failed : ");
    KcsFreeProfile(profileid);
    exit(1);
memset(description, 0, strlen(SAMPLE_WORDS) + 1);
strcpy(description, SAMPLE WORDS);
/\star the function used below can be found in kcms_utils.c in appendix \star/
if ((attrValue2 = string2icTextAttrValue(description)) == NULL) {
    fprintf(stderr, "conversion to AttrValue failed \n");
    KcsFreeProfile(profileid);
    exit(1);
if (KcsSetAttribute(profileid, icSigProfileDescriptionTag, attrValue2)
   != KCS SUCCESS) {
    KcsGetLastError(&errDesc);
    printf("Set Attribute error: %s\n", errDesc.desc);
    exit(1);
free(attrValue2);
free(description);
size = sizeof(KcsAttributeBase) + sizeof(icHeader);
attrValuePtr = (KcsAttributeValue *)malloc(size);
/* Build the header */
attrValuePtr->base.type = icSigHeaderType;
attrValuePtr->base.sizeOfType = sizeof(icHeader);
attrValuePtr->base.countSupplied = 1;
KcsGetAttribute(profileid, icSigHeaderTag, attrValuePtr);
attrValuePtr->val.icHeader.size = 0;
/* The following three values do not have to be set if you do a
* GetAttribute on the header, since the Create should set them for you.
 \star If you do not do a GetAttribute of the header, you must set these:
   attrValuePtr->val.icHeader.cmmId = 0x4b434d53;
   attrValuePtr->val.icHeader.version =icVersionNumber;
```

EXAMPLE 4-11 KcsSetAttribute() (Continued)

```
attrValuePtr->val.icHeader.magic = icMagicNumber;
* /
attrValuePtr->val.icHeader.deviceClass = icSigDisplayClass;
attrValuePtr->val.icHeader.colorSpace = icSigRgbData;
attrValuePtr->val.icHeader.pcs = icSigXYZData;
/* Get the time from the system */
clocktime = time(NULL);
datetime = localtime(&clocktime);
attrValuePtr->val.icHeader.date.seconds =
        (icUInt16Number) datetime->tm sec;
attrValuePtr->val.icHeader.date.minutes =
        (icUInt16Number)datetime->tm min;
attrValuePtr->val.icHeader.date.hours =
        (icUInt16Number) datetime->tm hour:
attrValuePtr->val.icHeader.date.day =
        (icUInt16Number) datetime->tm_mday;
attrValuePtr->val.icHeader.date.month =
        (icUInt16Number)datetime->tm_mon + 1;
attrValuePtr->val.icHeader.date.year =
        (icUInt16Number) datetime->tm_year;
attrValuePtr->val.icHeader.platform = icSigSolaris;
attrValuePtr->val.icHeader.flags =
        icEmbeddedProfileFalse | icUseAnywhere;
strcpy(description,"SUNW ");
memcpy(&attrValuePtr->val.icHeader.manufacturer, description, 4);
attrValuePtr->val.icHeader.model = 0;
attrValuePtr->val.icHeader.attributes[0] = 0;
attrValuePtr->val.icHeader.attributes[1] = 0;
attrValuePtr->val.icHeader.renderingIntent = icPerceptual;
attrValuePtr->val.icHeader.illuminant.X =
        double2icfixed(test_double[0], icSigS15Fixed16ArrayType);
attrValuePtr->val.icHeader.illuminant.Y =
        double2icfixed(test double[1], icSigS15Fixed16ArrayType);
attrValuePtr->val.icHeader.illuminant.Z =
        double2icfixed(test double[2], icSiqS15Fixed16ArrayType);
rc = KcsSetAttribute(profileid, icSigHeaderTag, attrValuePtr);
if(rc != KCS SUCCESS) {
    rc =KcsGetLastError(&errDesc);
    fprintf(stderr, "unable to set header: %s\n", errDesc.desc);
    KcsFreeProfile(profileid);
    return(-1)
```

KcsSetCallback()

```
KcsStatusId
KcsSetCallback (KcsFunction function,
         KcsCallbackFunction callback, void *userDefinedData)
```

Purpose

Use KcsSetCallback() to associate a callback function with any set of API functions that supports callbacks. Those functions are listed in KcsFunction (see Table 3–1). If KcsSetCallback() is not called for particular values of KcsFunction, no callback is issued.

This function allocates resources. To release those resources, your application must set all callback functions to NULL, for example,

KcsSetCallback(KcsAllFunc, NULL, NULL);

Arguments

TABLE 4-25 KcsSetCallback() Arguments

Argument	Description
function	A set of API functions. See Table 3–1 for the list of functions.
callback	The application-supplied function to be called when the variable function needs to report progress.
userDefinedData	Any user-defined data.

Returns

TABLE 4-26 KcsSetCallback() Return Strings

```
KCS_SUCCESS
KCS_MEM_ALLOC_ERROR
```

Example

```
status = KcsSetCallback(KcsOptFunc + KcsEvalFunc,
           (KcsCallbackFunction) myProgressCallback, NULL);
if (status != KCS SUCCESS) {
    fprintf(stderr, "Callback function call failed\n");
printf("Optimizing the complete profile \n");
status = KcsOptimizeProfile(completeProfile, KcsOptSpeed, KcsLoadAllNow);
/* check status here*/
/* set up the pixel layout */
status = KcsEvaluate(completeProfile, op, &pixelLayoutIn, &pixelLayoutIn);
/* check status here*/
/* This is my callback function */
int myProgressCallback(KcsProfileId profileid, unsigned long current,
        unsigned long total, KcsFunction operation, void *userDefinedData)
    int
                   pcent;
   pcent = (int) (((float)current/ (float)total) *100.0);
   fprintf(stderr,"Optimize+Evaluate is %3d percent complete\n", pcent);
   fflush(stderr);
   return(KCS SUCCESS);
/* Free callback resources*/
KcsSetCallback (KcsOptFunc+KcsEvalFunc, NULL, NULL);
```

KcsUpdateProfile()

```
KcsStatusId
KcsUpdateProfile(KcsProfileId profile,
        KcsCharacterizationData *charact,
         KcsCalibrationData *calib, void *CMMSpecificData)
```

Purpose

Use KcsUpdateProfile() to change the profile data in the loaded profile according to the supplied measurement data.

The data supplied to this call depends on the type of device the profile represents. The default CMM currently supports scanners and monitors. Printer profiles are not currently supported. The "C" API also will be used for printers, when implemented by the default or alternative CMMs. The data required for this call depends on whether the profile is calibrated or characterized.

Characterization refers to defining the generic color response of all devices of the same make and model (normally by making measurements on a number of sample devices to find an average response). Characterization requires colorimetric measurements. Example 4–13 shows how these measurements are used to update a profile.

Calibration refers to fine-tuning a specific device's color response. It changes the profile data so that it can be color managed to produce the same color response as other devices of the same make and model.

The charact argument to this function refers to a set of color sample measurements where *sample* is a color patch on a test target.

For a scanner, the test target is a target that is scanned. In this case, each color sample in the measurement set consists of an input that is the CIEXYZ value of the color patch, as measured. The sample output is the RGB value that the scanner produced when scanning the color patch. In addition, each sample contains fields for the sample weight, standard deviation, and sample type. The weight is a hint indicating the importance of the sample color. The default should equal 1.0. The standard deviation is used to indicate the statistics of a set of measurements of the sample color that have been reduced to a single sample. The sample type is used to indicate that a color sample represents either black, white, other, neutral, or chromatic color. For best results, the sample type field should be correctly set for each color sample. For example, the KcsFluorescent sample type can be used to tag special color samples with this property. The sample type is a hint passed by the KCMS framework to the CMM.

Note that CIEXYZ values are to be scaled in the range 0.0 to 100.0 and that RGB values are to be scaled in range 0.0 to 1.0. For additional details, see "KcsCharacterizationData" on page 49.

For a monitor, the charact argument is not used. Pointer *charact should be set to NULL when KcsUpdateProfile() is called for a monitor profile. Characterization data consists of the following profile attributes:

- icSigRedColorantTag
- icSigGreenColorantTag
- icSigBlueColorantTag
- icSigMediaWhitePointTag

These attributes must be set and valid prior to calling KcsUpdateProfile(). Your application must use KcsSetAttribute() to set these attributes.

Arguments

TABLE 4-27 KcsUpdateProfile() Arguments

Argument	Description
profile	The identifier of the profile to be updated.

TABLE 4-27 KcsUpdateProfile() Arguments (Continued)

Argument	Description
*charact	A set of color sample measurements where sample is a color patch on a test target.
*calib	The linearization tables needed to calibrate the profile. These tables are required to calibrate all device types. They are also required when calling <code>KcsUpdateProfile()</code> to characterize a scanner or monitor. Both the input and output spaces are <code>KcsRGB</code> for a scanner and monitor. The RGB samples are scaled in the range of 0.0 to 1.0.
*CMMSpecificData	A pointer to any additional data needed by a specific CMM to update the profile. Refer to the CMM documentation for any specific data required. For use with the default CMM, your application should set this argument to NULL.

Returns

TABLE 4-28 KcsUpdateProfile() Return Strings

```
KCS SUCCESS
KCS_MEM_ALLOC_ERROR
KCS_CC_UPDATE_NEEDS_MORE_DATA
KCS CC UPDATE INVALID DATA
```

Example

To call KcsUpdateProfile() successfully, the profile must contain a small number of attributes that identify the type of device the profile represents. It is assumed that the profile already contains these attributes.

An example is given of how to allocate and fill out the arguments required to call KcsUpdateProfile().

EXAMPLE 4-13 KcsUpdateProfile()

```
#pragma ident "@(#) kcms_update.c"
 /* kcs update.c */
 #include <stdio.h>
#include <stdlib.h>
#include <unistd.h>
#include <fcntl.h>
#include <math.h>
#include <kcms/kcs.h>
 #include <kcms/kcstypes.h>
#include <kcms/kcsattrb.h>
 float
                  Luminance_float_out[3][256];
```

EXAMPLE 4-13 KcsUpdateProfile() (Continued)

```
/* test code to check profile calibration * /
main(int argc, char **argv)
KcsCalibrationData
                              *calData;
KcsProfileDesc
                             x desc, desc;
KcsProfileId
                            profileid;
KcsStatusId
                             status;
KcsAttributeValue
                             attrValue;
KcsErrDesc
                              errDesc:
int
                             levels = 256, channels = 3;
int
                              sizemeas, nvalues, i, j;
FILE
                              *simfile;
float
                              input val;
size t
/* Read in the measured calibration data from a file */
/* file lum out should be located in demo directory with this program */
if ((simfile = fopen("lum_out", "r")) == NULL) {
    fprintf(stderr,"cannot open output luminance file\n");
    exit(1);
for (i=0; i<channels; i++)</pre>
    for (j=0; j<levels; j++)
           Luminance_float_out[i][j] = 0.0;
nvalues = levels * channels;
rc = fread(Luminance float out, sizeof(float), nvalues, simfile);
fclose(simfile);
/* Fill out the measurement structures */
sizemeas = (int) (sizeof(KcsMeasurementBase) + sizeof(long) + levels);
calData = (KcsCalibrationData *) malloc(sizemeas);
calData->base.countSupplied = levels;
calData->base.numInComp = 3;
calData->base.numOutComp = 3;
calData->base.inputSpace = KcsRGB;
calData->base.outputSpace = KcsRGB;
for (i=0; i < levels; i++) {
    calData->val.patch[i].weight = 1.0;
    calData->val.patch[i].standardDeviation = 0.0;
    calData->val.patch[i].sampleType = KcsChromatic;
    calData->val.patch[i].input[KcsRGB_R] = (float)i/255;
    calData->val.patch[i].input[KcsRGB_G] = (float)i/255;
    calData->val.patch[i].input[KcsRGB B] = (float)i/255;
    calData->val.patch[i].input[3] = 0.0;
    calData->val.patch[i].output[KcsRGB R] = Luminance float out[0][i];
    calData->val.patch[i].output[KcsRGB G] = Luminance float out[1][i];
    calData->val.patch[i].output[KcsRGB B] = Luminance float out[2][i];
```

EXAMPLE 4-13 KcsUpdateProfile() (Continued)

```
calData->val.patch[i].output[3] = 0.0;
calData->val.patch[0].sampleType = KcsBlack;
calData->val.patch[255].sampleType = KcsWhite;
if (!argv[1]) {
    fprintf(stderr, "Usage kcms update profile in [profile out]\n");
    exit(1);
    }
 /* Let the library open the file */
x_desc.type = KcsSolarisProfile;
x desc.desc.solarisFile.fileName = argv[optind];
x desc.desc.solarisFile.hostName = NULL;
x desc.desc.solarisFile.oflag = O RDWR;
x_desc.desc.solarisFile.mode = 0;
status = KcsLoadProfile(&profileid, &x_desc, KcsLoadAllNow);
if(status != KCS SUCCESS) {
   status = KcsGetLastError(&errDesc);
    printf("LoadProfile error: %s\n", errDesc.desc);
status = KcsUpdateProfile(profileid, NULL, calData, NULL);
if(status != KCS SUCCESS) {
    status = KcsGetLastError(&errDesc);
    printf("UpdateProfile error: %s\n", errDesc.desc);
    KcsFreeProfile(profileid);
    exit(1);
if (argv[2]) {
    /* Save to an output file */
    desc.type = KcsSolarisProfile;
    desc.desc.solarisFile.fileName = argv[2];
    desc.desc.solarisFile.hostName = NULL;
    desc.desc.solarisFile.oflag = O RDWR|O CREAT|O TRUNC;
```

KCMS Profile Attributes

In This Chapter

This chapter discusses attributes (or tags). Every profile contains a group of attributes that describe the characteristics of that profile. Attributes are specified by name, value, and status (whether they are required or optional).

Note – In this guide, you will encounter the terms *attribute* and *tag*. These terms are identical. The text in this guide uses the term *attribute* instead of *tag*, (but code examples and header files may use *tag* because the ICC specification and the icc.h header file use this term). *Attribute* is a KCMS-specific term that existed before the ICC-term *tag* came into use.

The ICC specification and icc.h define most attributes. KCMS includes a few additional KCMS CMM-specific attributes, which are registered with the ICC for public use and are defined in the kcstypes.h header file.

Several KCMS API functions create and modify attributes. Some functions define what is stored in an attribute. See Chapter 4, for detailed descriptions of all the API functions.

Using the Attribute Name

The header file icc.h defines an attribute with the enumerated constant, icTagSignature.icTagSignature is the list of all attribute names in the ICC profile format specification. Note that some of these attributes cannot be used by your

application, and there are additional ones that can be used. See "List of All Attributes" on page 112 for a complete list of all attribute by name that KCMS allows your application to use as arguments in calls to the API functions KcsGetAttribute() and KcsSetAttribute().

Interpreting the Attribute Value

An attribute value is defined in the val field of the KcsAttributeValue data structure (see "KcsAttributeValue" on page 44). Since there are many possible data types for val, you need some way of interpreting the value as the correct data type. The KcsAttributeType data type provides this interface (see "KcsAttributeType" on page 43).

Required and Optional Attributes

Attributes are either required or optional for all profiles. The color management module (CMM) software that creates a profile must assign required attributes.

Names of CMM-Specific Attributes

The following CMM-specific attribute names are never stored in a profile. They are used to access portions of an ICC profile that are not covered by ICC attributes (listed in the ICC profile format specification).

These attributes are not defined in the ICC profile format specification. Instead, they are defined in the kcstypes.h header file. KCMS registered these attributes with the ICC so that they are available for public use.

icSigHeaderTag

```
#define icSigHeaderTag (0x69636864UL) /* 'ichd' */
```

This attribute is associated with the icHeader data structure and is an ICC header. See "icHeader" on page 132 for the format of icHeader. The header file contains useful attribute information.

icSigNumTag

```
#define icSigNumTag (0x6E746167UL) /* 'ntag' */
```

This attribute name is associated with a data structure that returns a KcsULong value indicating the number of ICC profile attributes in a file. This is a read-only attribute: it cannot be set. The count includes the icSigHeaderTag, icSigNumTag and icSigListTag entries.

icSigListTag

```
#define icSigListTag (0x6C746167UL) /* 'ltag' */
```

This attribute name is associated with the icTagList data structure, which is a list of the ICC attributes in a profile. See "icTagList" on page 133 for the format of icTagList.

Example: Using icSigNumTag and icSigListTag

Example 5-1 shows you how to use icSigNumTag and icSigListTag.

EXAMPLE 5-1 icSigNumTag and icSigListTag

```
#include <kcms/kcs.h>
KcsAttributeValue
                                      attrValue, *attrPtr;
int
                        i;
char
                         *tmp;
 /* Set the value of countSupplied */
attrValue.base.countSupplied = 1;
attrValue.base.type = KcsULong;
 /* Get the number of attributes in the profile */
status = KcsGetAttribute(profile, icSigNumTag, &attrValue);
if (status != KCS SUCCESS) {
    KcsFreeProfile(profile);
     exit(1);
 }
 /* Make space to get a list of all tags */
size = sizeof(KcsAttributeBase) + sizeof(long)*attrValue.val.uLongVal[0];
 if ((attrPtr = (KcsAttributeValue *)malloc(size)) == NULL) {
    perror("malloc failed : ");
    KcsFreeProfile(profile);
    exit(1);
 /* Get the list of tags */
attrPtr->base.type = KcsULong;
attrPtr->base.sizeOfType = sizeof(long);
attrPtr->base.countSupplied = attrValue.val.uLongVal[0];
status = KcsGetAttribute(profile, icSigListTag, attrPtr);
if (status != KCS SUCCESS) {
    KcsFreeProfile(profile);
    free (attrPtr);
    exit(1);
 /* Print the list */
printf("Number of tags = %d\n", attrPtr->base.countSupplied);
for (i=0; i<attrPtr->base.countSupplied; i++) {
    tmp = (char *)&attrPtr->val.uLongVal[i];
```

Required ICC Attributes

Some attributes in the profile structure are required by the ICC. These attributes provide a common base level of functionality for all CMMs to translate color information. If, for example, a requested CMM is not present, the default CMM information is used, knowing these attributes are present.

The names of the required attributes discussed in this section are defined in the icc.h header file. The associated data structures are defined in "Attribute Types" on page 114 and are in the icc.h header file. See the ICC profile format specification for more detailed definitions of device profiles, attribute names, and attribute types (data structures). ICC-specification section titles are referenced in each profile class section discussed next. (The ICC profile format specification is located on-line in the SUNWsdk/kcms/doc directory. For the latest version of the specification, see the web site at http://icc.color.org.)

Table 5–1 shows attributes that are required depending on the profile type and interpretation. The attributes in the first five table rows can be set using KcsGetAttribute(), KcsSetAttribute(), or KcsUpdateProfile(). The icSigGrayTRCTag attribute is required for input profiles only.

TABLE 5-1 Attributes Required Depending on Interpretation

Profile	Attribute Name	Interpretation
Input Profile	icSigAToB0Tag	None
Display Profile	icSigAToB0Tag	None
Output Profile	icSigBToA0Tag	Perceptual rendering
Output Profile	icSigBToA1Tag	Colorimetric rendering
Output Profile	icSigBToA2Tag	Saturation rendering
Input Profile	icSigGrayTRCTag	Depends on intent

TABLE 5–1 Attributes Required Depending on Interpretation (Continued)

Profile	Attribute Name	Interpretation
Display Profile	icSigGrayTRCTag	Additive
Output Profile	icSigGrayTRCTag	Subtractive

Note that these tags, once set with KcsSetAttribute(), cannot be accessed and used unless the KcsSaveProfile() function has been called first. The save initiates certain CMM operations to be performed on the LUTs for future use.

Note – This section uses the ICC equivalent names for KCMS profile format classifications (that is, input profile, output profile, and so forth) because the section presents some of the material as you will find it in the ICC profile format specification and in icc.h. See Table 2–1 in Chapter 2, for the corresponding KCMS names.

Input Profile

The following attributes are required for input devices such as scanners. See "Input Profile" in the ICC specification for more information.

Monochrome Input Profiles

Attribute Name	Attribute Type
icSigHeaderTag	icHeader
icSigCopyrightTag	icText
icSigGrayTRCTag	icCurve
icSigMediaWhitePointTag	icXYZArray
icSigProfileDescriptionTag	icTextDescription

RGB Input Profiles

Attribute Name	Attribute Type
icSiqHeaderTaq	icHeader

Attribute Name	Attribute Type
icSigBlueColorantTag	icXYZArray
icSigBlueTRCTag	icCurve
icSigCopyrightTag	icText
icSigGreeColorantTag	icXYZArray
icSigGreenTRCTag	icCurve
icSigMediaWhitePointTag	icXYZArray
icSigProfileDescriptionTag	icTextDescription
icSigRedColorantTag	icXYZArray
icSigRedTRCTag	icCurve

N-Component Input Profiles

Attribute Name	Attribute Type
icSigHeaderTag	icHeader
icSigAtoB0Tag	icLut8 or icLut16
icSigCopyrightTag	icText
icSigMediaWhitePointTag	icXYZArray
icSigProfileDescriptionTag	icTextDescription

Display Profile

The following attributes are required for display devices such as monitors. See "Display Profile" in the ICC specification for more information.

Monochrome Display Profiles

Attribute Name	Attribute Type
icSigHeaderTag	icHeader
icSigCopyrightTag	icText

Attribute Name	Attribute Type
icSigGrayTRCTag	icCurve
icSigMediaWhitePointTag	icXYZArray
icSigProfileDescriptionTag	icTextDescription

RGB Display Profiles

Attribute Name	Attribute Type
icSigHeaderTag	icHeader
icSigBlueColorantTag	icCurve
icSigBlueTRCTag	icCurve
icSigCopyrightTag	icText
icSigGreenColorantTag	icCurve
icSigGreenColorantTag	icCurve
icSigGreenTRCTag	icCurve
icSigMediaWhitePointTag	icXYZArray
icSigProfileDescriptionTag	icTextDescription
icSigRedColorantTag	icCurve
icSigRedTRCTag	icCurve

Output Profile

The following attributes are required for output devices such as printers. See "Output Profile" in the ICC specification for more information.

Monochrome Output Profiles

Attribute Name	Attribute Type
icSigHeaderTag	icHeader
icSigCopyrightTag	icText

Attribute Name	Attribute Type
icSigGrayTRCTag	icCurve
icSigMediaWhitePointTag	icXYZArray
icSigProfileDescriptionTag	icTextDescription

RGB and CMYK Output Profiles

Attribute Name	Attribute Type
icSigHeaderTag	icHeader
icSigAtoB0Tag	icLut8 or icLut16
icSigAtoB1Tag	icLut8 or icLut16
icSigAtoB2Tag	icLut8 or icLut16
icSigBtoA0Tag	icLut8 or icLut16
icSigBtoA1Tag	icLut8 or icLut16
icSigBtoA2Tag	icLut8 or icLut16
icSigCopyrightTag	icText
icSigCrdInfoTag	icCrdInfo
icSigGamutTag	icLut8 or icLut16
icSigMediaWhitePointTag	icXYZArray
icSigProfileDescriptionTag	icTextDescription

Additional Profile Formats

In addition to the three basic classifications of device profiles (that is, input, display, and output), the ICC specification defines four other color processing profiles, namely

- Device link
- Color space conversion
- Abstract

These profiles provide a standard implementation for use by the CMM in general color processing. They are for the convenience of CMMs, which may use these types to store calculated transformations.

Device Link Profile

The device link profile is for a link or connection between devices. The following attributes are for device link profiles.

See "DeviceLink Profile" in the ICC specification for more information.

Attribute Name	Attribute Type
icSigHeaderTag	icHeader
icSigAToB0Tag	icLut8 or icLut16
icSigCopyrightTag	icText
icSigProfileDescriptionTag	icTextDescription
icSigProfileSequenceDescTag	icProfileSequenceDesc

Color Space Conversion Profile

The color space conversion profile is for color space transformation between non-device color spaces and the profile connection space (PCS). The following attributes are for color space conversion profiles. See "ColorSpaceConversion Profile" in the ICC specification for more information.

Attribute Name	Attribute Type
icSigHeaderTag	icHeader
icSigAToB0Tag	icLut8 or icLut16
icSigBToA0Tag	icLut8 or icLut16
icSigCopyrightTag	icText
icSigMediaWhitePointTag	icXYZArray
icSigProfileDescriptionTag	icTextDescription

Abstract Profile

The abstract profile is for color transformations between PCS and PCS. The following attributes are for abstract profiles. See "Abstract Profile" in the ICC specification for more information.

Attribute Name	Attribute Type
icSigHeaderTag	icHeader
icSigAToB0Tag	icLut8 or icLut16
icSigCopyrightTag	icText
icSigMediaWhitePointTag	icXYZArray
icSigProfileDescriptionTag	icTextDescription

List of All Attributes

This is an alphabetical list of all attributes by name that KCMS allows your application to specify in calls to KcsGetAttribute() and KcsSetAttribute(). The list includes attributes from the ICC profile specification as well as the attributes KCMS $\,$ registered with the ICC for public use.

Attribute Name	Attribute Type
icSigHeaderTag	icHeader
icSigAToB0Tag	icLut8 or icLut16
icSigAToB1Tag	icLut8 or icLut16
icSigAToB2Tag	icLut8 or icLut16
icSigBlueColorantTag	icXYZArray
icSigBlueTRCTag	icCurve
icSigBToA0Tag	icLut8 or icLut16
icSigBToA1Tag	icLut8 or icLut16
icSigBToA2Tag	icLut8 or icLut16
icSigCalibrationDateTimeTag	icSigDateTimeType
icSigCharTargetTag	icText
icSigCopyrightTag	icText
icSigCrdInfoTag	icCrdInfo
icSigDeviceMfgDescTag	icTextDescription
icSigDeviceModelDescTag	icTextDescription
icSigGamutTag	icLut8 or icLut16

Attribute Name Attribute Type icSigGrayTRCTag icCurve icSigGreenColorantTag icXYZArray icSigGreenTRCTag icCurve icSigLuminanceTag icXYZArray icSigMeasurementTag icMeasurement icSigMediaBlackPointTag icXYZArray icSigMediaWhitePointTag icXYZArray icSigNamedColorTag icNamedColor icSigNamedColor2Tag icNamedColor2 icSigPreview0Tag icLut8 or icLut16 icSigPreview1Tag icLut8 or icLut16 icSigPreview2Tag icLut8 or icLut16 icSigProfileDescriptionTag icTextDescription icSigProfileSequenceDescTag icProfileSequenceDesc icSigPs2CRD0Tag icData icSigPs2CRD1Tag icData icSigPs2CRD2Tag icData icSigPs2CRD3Tag icData icSigPs2CSATag icData icSigPs2RenderingIntentTag icData icSigRedColorantTag icXYZArray icSigRedTRCTag icSigCurve icSigScreeningDescTag icTextDescription icSigScreeningTag icScreening icSigTechnologyTag icSignature icSigUcrBgTag icUcrBg icSigViewingCondDescTag icTextDescription

icSigViewingConditionsTag

icViewingConditions

Note – The icSigProfileSequence attribute is read only and therefore can't be modified by KcsSetAttribute(); it can be read with KcsGetAttribute(). The attribute is valid for device link (complete color) profiles only.

Attribute Types

The following data structures are used only with attributes and are defined in the icc. h header file. All other KCMS framework API data structures are defined in Chapter 3 and in the kcstypes.h header file.

All icc.h header file entries below are prefixed with "ic" to help avoid name space collisions. Signatures are prefixed with "icSig." Many of the structures contain variable-length arrays. This is represented by the convention

```
type data [icAny]
```

Constants

```
#define icMagicNumber 0x61637370L /* 'acsp' */
#define icVersionNumber 0x02000000L /* 2.0, BCD */
```

Screen Encodings

```
0x0000000L /* Bit position 0 */
#define icPrtrDefaultScreensFalse
                                        0x00000001L /* Bit position 0 */
#define icPrtrDefaultScreensTrue
#define icLinesPerInch
                                         0x00000002L /* Bit position 1 */
#define icLinesPerCm
                                         0x0000000L /* Bit position 1 */
```

Device Attributes

The defined values correspond to the low 4 bytes of the 8-byte attribute quantity. See icc.h for their location.

```
0x0000000L /* Bit position 0 */
#define icReflective
#define icTransparency
                               0x00000001L /* Bit position 0 */
                               0x0000000L /* Bit position 1 */
#define icGlossy
#define icMatte
                               0x00000002L /* Bit position 1 */
```

Profile Header Flags

The low 16 bits are reserved for the ICC.

```
0x00000000L /* Bit position 0 */
#define icEmbeddedProfileFalse
#define icEmbeddedProfileTrue
                                   0x00000001L /* Bit position 0 */
                                    0x0000000L /* Bit position 1 */
#define icUseAnywhere
#define icUseWithEmbeddedDataOnly
                                    0x00000002L /* Bit position 1 */
```

ASCII or Binary Data

```
#define icAsciiData
                                   0x0000000L /* Used in dataType */
#define icBinaryData
                                   0x00000001L
```

Variable-Length Array

The following is used to indicate that this is a variable-length array.

```
#define icAny
```

Signatures

Signatures are 4-byte identifiers used to translate platform definitions to ic* form and to differentiate between attributes and other items in the profile format. Set icSignature as appropriate for your operating system.

icSignature

This icSignature is for the Solaris operating environment. Note the number definitions.

```
#if defined(sun) || defined(__sun)
                                              /* 32-bit Solaris, SunOS */
typedef long
                                    icSignature;
 * Number definitions
 /* Unsigned Integer Numbers */
typedef unsigned char
                                        icUInt8Number;
typedef unsigned short
                                         icUInt16Number;
typedef unsigned long
                                         icUInt32Number;
typedef unsigned long
                                         icUInt64Number[2];
 /* Signed Integer Numbers */
typedef char
                                   icInt8Number;
typedef short
                                    icInt16Number;
typedef long
                                    icInt32Number;
typedef long
                                    icInt64Number[2];
```

```
/* Fixed Numbers */
typedef long
                                  icS15Fixed16Number;
              unsigned long
tvpedef
                                      icU16Fixed16Number;
#endif /* 32-bit Solaris, SunOS */
```

icTaqSiqnature

The icTagSignature lists the public attributes and sizes in the ICC specification. The attribute icSiqProfileSequenceTag is read only and is valid for device link (complete color) profiles only.

```
typedef enum {
* obsolete, use 'ncl2' */
```

```
} icTagSignature;
```

icTagTypeSignature

```
typedef enum {
} icTagTypeSignature;
```

icTechnologySignature

```
typedef enum {
              icSigDigitalCamera = 0x6463616DL, /* 'dcam' */
icSigFilmScanner = 0x6673636EL, /* 'fscn' */
icSigReflectiveScanner = 0x7273636EL, /* 'rscn' */
icSigInkJetPrinter = 0x696A6574L, /* 'ijet' */
icSigThermalWaxPrinter = 0x74776178L, /* 'twax' */
                icSigElectrophotographicPrinter = 0x6570686FL, /* 'epho' */
               icSigElectrophotographicFiliter = 0x6570366FL, /* 'epho' */
icSigElectrostaticPrinter = 0x65737461L, /* 'esta' */
icSigDyeSublimationPrinter = 0x64737562L, /* 'dsub' */
icSigPhotographicPaperPrinter = 0x7270686FL, /* 'rpho' */
icSigFilmWriter = 0x6670726EL, /* 'fprn' */
icSigVideoMonitor = 0x7669646DL, /* 'vidm' */
icSigVideoCamera = 0x76696463L, /* 'vidc' */
```

Color Space Signature

icColorSpaceSignature

Note – Currently, only icSigXYZData and icSigLabData are valid profile connection spaces (PCSs).

icProfileClassSignature

```
icMaxEnumClass
                                                   /* enum = 4 bytes max */
                                 = 0xFFFFFFFFL
} icProfileClassSignature;
```

icPlatformSignature

```
/* Platform Signatures */
 typedef enum {
      icSigMacintosh
                                                = 0x4150504CL, /* 'APPL' */
                                            = 0x4150504CL, /* 'APPL' */
= 0x4D534654L, /* 'MSFT' */
= 0x53554E57L, /* 'SUNW' */
= 0x53474920L, /* 'SGI ' */
= 0x54474E54L, /* 'TGNT' */
= 0xFFFFFFFFL /* enum = 4 bytes max */
      icSigMicrosoft
      icSigSolaris
       icSigSGI
      icSigTaligent
       icMaxEnumPlatform
 } icPlatformSignature;
```

Other Enums

icIlluminant

icIlluminant is used in the icMeasurement structure.

```
/* Pre-defined illuminants, used in measurement and viewing
 * conditions type */
typedef enum {
   icIlluminantUnknown = 0x00000000L,
   icIlluminantD50
                        = 0x0000001L,
  /* Equi-Power (E) */
   icMaxEnumIluminant
                                     /* enum = 4 bytes max */
                        = 0xFFFFFFFFL
} icIlluminant;
```

icMeasurementFlare

icMeasurementFlare is used in the icMeasurement structure.

```
/* Measurement Flare, used in the measurmentType tag */
typedef enum {
    icFlare0
                                 = 0x00000000L
                                                  /* 0% flare */
                                 = 0x00000001L, /* 100% flare */
    icFlare100
                                                 /* enum = 4 bytes max */
                                  = 0xFFFFFFFL
    icMaxFlare
} icMeasurementFlare;
```

icMeasurementGeometry

icMeasurementGeometry is used in the icMeasurement structure.

icRenderingIntent

 $\verb|icRenderingIntent| is used in the \verb|icHeader| structure.$

icSpotShape

```
/* Different Spot Shapes currently defined, used for screeningType */
typedef enum {
    icSpotShapeUnknown
                                     = 0,
                                    = 1,
    icSpotShapePrinterDefault
    icSpotShapeRound
                                    = 2,
                                    = 3,
    icSpotShapeDiamond
    icSpotShapeEllipse
                                    = 4,
                                    = 5,
    icSpotShapeLine
    icSpotShapeSquare
                                    = 6,
    icSpotShapeCross
                                    = 7,
                                     = 0xFFFFFFFFL
    icMaxEnumSpot
                                                     /* enum = 4 bytes max */
} icSpotShape;
```

icSpotShape is used in the icScreening structure.

icStandardObserver

icStandardObserver is used in the icMeasurement structure.

```
icStdObs1964TenDegrees
  icMaxStdObs
} icStandardObserver;
```

Arrays of Numbers

These arrays are variable in length and type. They are implemented with the icAny constant instead of pointers. The icAny constant is a single-byte array that allows you to extend the data structure by allocating more data.

```
icInt8Number
typedef struct {
    icInt8Number
                                        data[icAny];
} icInt8Array;
icUInt8Number
typedef struct {
    icUInt8Number
                                         data[icAny];
} icUInt8Array;
icInt16Number
typedef struct {
    icInt16Number
                                         data[icAny];
} icInt16Array;
icUInt16Number
typedef struct {
    icUInt16Number
                                          data[icAny];
} icUInt16Array;
icInt32Number
typedef struct {
    icInt32Number
                                         data[icAny];
} icInt32Array;
icUInt32Number
typedef struct {
    icUInt32Number
                                          data[icAny];
} icUInt32Array;
```

```
typedef struct {
                   icInt64Number
                                                           data[icAny];
               } icInt64Array;
              icUInt64Number
              typedef struct {
                  icUInt64Number
                                                           data[icAny];
               } icUInt64Array;
              icS15Fixed16Number
              typedef struct {
                  icS15Fixed16Number
                                         data[icAny];
               } icS15Fixed16Array;
              icU16Fixed16Number
              typedef struct {
                   icU16Fixed16Number
                                         data[icAny];
               } icU16Fixed16Array;
              icCrdInfo
              typedef struct {
                                                        /* Char count includes NULL */
                  icUInt32Number
                                          count;
                                                       /* NULL terminated string */
                   icInt8Number
                                          desc[icAny];
               } icCrdInfo;
              icCurve
typedef struct {
    icUInt32Number
                                          /* Number of entries */
                           count;
    icUInt16Number
                           data[icAny];
                                          /* The actual table data, real
                                           \boldsymbol{\star} number is determined by count
                                           * Interpretation depends on data
                                           * use with a given tag */
 } icCurve;
              icData
typedef struct {
    icUInt32Number
                           dataFlaq;
                                           /* 0 = ascii, 1 = binary */
                                           /* Data,size determined from tag */
    icInt8Number
                           data[icAny];
```

icInt64Number

```
} icData;
```

icDateTimeNumber

```
/* The base date time number */
typedef struct {
     icUInt16Number
                                            year;
     icUInt16Number
                                            month;
                                            day;
     icUInt16Number
     icUInt16Number
                                            hours;
     icUInt16Number
                                            minutes:
     icUInt16Number
                                            seconds;
} icDateTimeNumber;
```

icDescStruct

```
typedef struct {
    icSignature
                                   deviceMfg;
                                                 /* Device Manufacturer */
                                   deviceModel; /* Decvice Model */
    icSignature
    icUInt64Number
                                                 /* Device attributes */
                                   attributes;
                                                 /* Technology signature */
    icTechnologySignature
                                   technology;
    icInt8Number
                                                 /* Descriptions text follows */
                                   data[icAny];
 /* Data that follows is of this form, this is an icInt8Number
  * to avoid problems with a compiler generating bad code as
 * these arrays are variable in length.
                                    deviceMfqDesc;
  * icTextDescription
                                                      * Manufacturer text
 * icTextDescription
                                    modelDesc;
                                                      * Model text */
} icDescStruct;
```

icLut8

```
/* lut8, input & output tables are always 256 bytes in length */
typedef struct {
                         inputChan; /* Number of input channels */
    icUInt8Number
                         outputChan; /* Number of output channels */
    icUInt8Number
    icUInt8Number
                         clutPoints; /* Number of clutTable grid points */
    icInt8Number
                         pad;
                                    /* e00 in the 3 * 3 */
    icS15Fixed16Number
                         e00;
                                    /* e01 in the 3 * 3 */
    icS15Fixed16Number
                       e01;
                                    /* e02 in the 3 * 3 */
    icS15Fixed16Number e02;
    icS15Fixed16Number e10;
                                    /* e10 in the 3 * 3 */
                                    /* ell in the 3 * 3 */
    icS15Fixed16Number e11;
    icS15Fixed16Number
                        e12;
                                    /* e12 in the 3 * 3 */
                                    /* e20 in the 3 * 3 */
    icS15Fixed16Number
                        e20;
                                    /* e21 in the 3 * 3 */
    icS15Fixed16Number
                        e21:
    icS15Fixed16Number e22;
                                    /* e22 in the 3 * 3 */
                                   /* Data follows see spec for size */
    icUInt8Number data[icAny];
```

```
/*
 * Data that follows is of this form

*
 * icUInt8Number inputTable[inputChan][256]; * The input table
 * icUInt8Number clutTable[icAny]; * The clut table
 * icUInt8Number outputTable[outputChan][256]; * The output table
 */
} icLut8;
```

icLut16

```
/* lut16 */
typedef struct {
     icUInt8Number
                             inputChan; /* Number of input channels */
                            outputChan; /* Number of output channels */
     icUInt8Number
                           clutPoints; /* Number of clutTable grid points */
     icUInt8Number
                           pad; /* Padding for byte alignment */
     icInt8Number
                                       /* e00 in the 3 * 3 */
/* e01 in the 3 * 3 */
/* e02 in the 3 * 3 */
/* e10 in the 3 * 3 */
/* e11 in the 3 * 3 */
/* e12 in the 3 * 3 */
     icS15Fixed16Number e00;
     icS15Fixed16Number e01;
     icS15Fixed16Number e02;
icS15Fixed16Number e10;
icS15Fixed16Number e11;
     icS15Fixed16Number e12;
     icS15Fixed16Number e20;
                                        /* e20 in the 3 * 3 */
                                        /* e21 in the 3 * 3 */
     icS15Fixed16Number e21;
     icS15Fixed16Number e22;
                                        /* e22 in the 3 * 3 */
                            inputEnt;    /* Number of input table entries */
outputEnt;    /* Number of output table entries */
     icUInt16Number inputEnt;
     icUInt16Number
                        data[icAny]; /* Data follows see spec for size */
     icUInt16Number
     Data that follows is of this form
     icUInt16Number
                        inputTable[inputChan][icAny];  * The input table
     icUInt16Number
                        icUInt16Number
                        outputTable[outputChan][icAny];    * The output table
} icLut16;
```

icMeasurement

```
typedef struct {
                                                      /* Standard observer */
    icStandardObserver
                                stdObserver;
    icXYZNumber
                                backing;
                                                      /* XYZ for backing material */
    icMeasurementGeometry
                                 geometry;
                                                      /* Measurement geometry */
    icMeasurementFlare
                                 flare;
                                                      /* Measurement flare */
                                                      /* Illuminant */
    icIlluminant
                                 illuminant;
} icMeasurement;
```

Each field in icMeasurement is an enumerated type. For details on each field, see the following:

• icStandardObserver - See "icStandardObserver" on page 120.

- icXYZNumber-See "icCurve" on page 122.
- icMeasurementGeometry See "icMeasurementGeometry" on page 120.
- icIlluminant See "icIlluminant" on page 119. icNamedColor

Note - icNamedColor is obsolete. Use icNamedColor2.

icNamedColor2

```
* icNamedColor2 takes the place of icNamedColor, approved at the
 * SIGGRAPH 95, ICC meeting.
typedef struct {
                              vendorFlag;
count;
   icUInt32Number
                                                      /* Bottom 16 bits for IC use */
                                                      /* Count of named colors */
    icUInt32Number
                               nDeviceCoords; /* Number of device coordinates */
prefix[32]; /* Prefix for each color name */
suffix[32]; /* Suffix for each color name */
    icUInt32Number
    icInt8Number
    icInt8Number
    icInt8Number
                                 data[icAny];
                                                      /* Named color data follows */
 * Data that follows is of this form
* icInt8Number
                                                            * Root name for first color
                                 root1[32];
                                pcsCoords1[icAny]; * PCS coordinates of first color deviceCoords1[icAny]; * Device coordinates of first color
* icUInt16Number
 * icUInt16Number
                                                           * Root name for second color
 * icInt8Number
                                root2[32];
                                pcsCoords2[icAny];
 * icUInt16Number
                                                           * PCS coordinates of first color
                                  deviceCoords2[icAny];  * Device coordinates of first color
 * icUInt16Number
                                    .
 * Repeat for name and PCS and device color coordinates up to (count-1)
 * NOTES:
 * PCS and device space can be determined from the header.
 * PCS coordinates are icUInt16 numbers and are described in the ICC
 * specification. Only 16 bit CIELAB and CIEXYZ are allowed. The number of
 * coordinates is consistent with the headers PCS.
 * Device coordinates are icUInt16 numbers where 0x0000 represents
 * the minimum value and OxFFFF represents the maximum value.
 * If the nDeviceCoords value is 0, this field is not given.
} icNamedColor2;
```

icProfileSequenceDesc

```
typedef struct {
                                                                                                                                                             /* Number of descriptions */
                 icUInt32Number
                                                                                            count;
                                                                                                                                                           /* Array of description struct */
                 icUInt8Number
                                                                                            data[icAny];
   } icProfileSequenceDesc;
icScreening
typedef struct {
                 icUInt32Number
                                                                                               screeningFlag;
                                                                                                                                                                  /* Screening flag */
                 icUInt32Number
                                                                                               channels;
                                                                                                                                                                  /* Number of channels */
                                                                                                                                                                 /* Array of screening data */
                 icScreeningData
                                                                                             data[icAny];
   } icScreening;
icScreeningData
typedef struct {
                 icS15Fixed16Number
                                                                                                            frequency;
                                                                                                                                                                             /* Frequency */
                 icS15Fixed16Number
                                                                                                            angle;
                                                                                                                                                                             /* Screen angle */
                 icSpotShape
                                                                                                            spotShape;
                                                                                                                                                                             /* Spot Shape encodings */
   } icScreeningData;
icText
typedef struct {
                 icInt8Number
                                                                                                          data[icAny];
                                                                                                                                                                             /* Variable array of chars */
   } icText;
icTextDescription
typedef struct {
                 icUInt32Number
                                                                                                count:
                                                                                                                                                                       /* Description length */
                 icInt8Number
                                                                                               data[icAny];
                                                                                                                                                                       /* Descriptions follow */
   /*
                 Data that follows is of this form % \left( \frac{1}{2}\right) =\frac{1}{2}\left( \frac{1}{2}\right) 
     * icInt8Number
                                                                                               desc[count]
                                                                                                                                                                       * NULL terminated ascii string
                                                                                           ucLangCode;
      * icUInt32Number
                                                                                                                                                                      * UniCode language code
       * icUInt32Number
                                                                                             ucCount;
                                                                                                                                                                       * UniCode description length
       * icInt16Number
                                                                                             ucDesc[ucCount]; * The UniCode description
                                                                                                                                                                      * ScriptCode code
       * icUInt16Number
                                                                                            scCode;
       * icUInt8Number
                                                                                           scCount;
                                                                                                                                                                       * ScriptCode count
       * icInt8Number
                                                                                           * /
   } icTextDescription;
```

icUcrBg

```
typedef struct {
                                           /* The Ucr BG data */
    icInt8Number
                        data[icAny];
 * Data that follows is of this form. UcrBg is a icInt8Number
    to avoid problems with a compiler as
 * these are variable-length arrays.
 * icUcrBgCurve
                                         * Ucr curve
                        ucr;
 * icUcrBgCurve
                                         * Bg curve
                       bg;
 * icInt8Number
                       string;
                                        * UcrBg description string
 */
 } icUcrBg;
icUcrBgCurve
/* Structure describing either a UCR or BG curve */
typedef struct {
    icUInt32Number
                                       /* Curve length */
                       count;
    icUInt16Number
                       curve[icAny]; /* The array of curve values */
 } icUcrBgCurve;
icViewingCondition
typedef struct {
    icXYZNumber
                       illuminant;
                                   /* In candelas per metre sq'd */
    icXYZNumber
                       surround;
                                    /* In candelas per metre sq'd */
    icIlluminant
                       stdIluminant; /* See icIlluminant defines */
 } icViewingCondition;
icXYZArray
typedef struct {
                       data[icAny]; /* Variable array of XYZ numbers */
    icXYZNumber
 } icXYZArray;
icXYZNumber
typedef struct {
    icS15Fixed16Number
                                    Х;
    icS15Fixed16Number
                                    Υ:
    icS15Fixed16Number
                                    z:
 } icXYZNumber;
```

Attribute Type Definitions

The following attribute type definitions are in the icc.h header file.

Attribute Types

```
icCrdInfoType
typedef struct {
                                         /* "crdi" signature */
    icTagBase
                      base;
                                         /* 5 sets of counts/strings */
    icCrdInfo
                     info[5];
} icCrdInfoType;
icCurveType
typedef struct {
    icTagBase
                        base;
                                          /* "curv" signature */
                                          /* curve data */
    icCurve
                        curve;
} icCurveType;
icDataType
typedef struct {
                                           /* "data" signature */
    icTaqBase
                        base;
    icData
                        data;
                                            /* data structure */
} icDataType;
icDateTimeType
typedef struct {
                                             /* "dtim" signature */
    icTagBase
                         base;
                                            /* date */
    icData
                         data;
} icDateTimeType;
icLut8Type
typedef struct {
    icTaqBase
                        base;
                                           /* "mft1" signature */
                                            /* Lut8 data*/
    icLut8
                         lut;
```

```
} icLut8Type;
icLut16Type
typedef struct {
                                             /* "mft2" signature */
    icTagBase
                          base;
                                             /* Lut16 data*/
    icLut16
                          lut;
 } icLut16Type;
icMeasurementType
typedef struct {
                                               /* "meas" signature */
    icTagBase
                           base;
                                               /* measurement data*/
    ic Measurement
                           measurement;
 } icMeasurementType;
icNamedColor2Type
icNamedColor2Type replaces icNamedColorType, which is obsolete.
typedef struct {
                                               /* "ncl2" signature */
    icTagBase
                           base;
                                               /* named color data*/
    icNamedColor2
                           ncolor;
 } icNamedColor2Type;
icProfileSequenceType
typedef struct {
    icTagBase
                           base;
                                           /* "pseq" signature */
                                           /* seq description data*/
    icProfileSequence
                           desc;
 } icProfileSequenceType;
icS15Fixed16ArrayType
typedef struct {
    icTagBase
                            base;
                                             /* "sf32" signature */
                                            /* array of values */
    icS15Fixed16Array
                            data;
 } icS15Fixed16ArrayType;
icScreeningType
typedef struct {
    icTaqBase
                                           /* "scrn" signature */
                           base;
```

screen;

icScreening

/* screening structure */

```
} icScreeningType;
icSignatureType
typedef struct {
    icTagBase
                            base;
                                           /* "sig" signature */
    icSignature
                            signature;
                                           /* signature data */
 } icSignatureType;
icTagBase
typedef struct {
                                            /* Signature */
    icTagTypeSignature
                             sig;
    icInt8Number
                             reserved[4];
                                            /* Reserved, set to 0 */
 } icTagBase;
icTextDescriptionType
typedef struct {
                                           /* "desc" signature */
    icTaqBase
                           base;
    icTextDescription
                           desc;
                                           /* description data*/
 } icTextDescriptionType;
icTextType
typedef struct {
                                        /* "text" signature */
    icTagBase
                         base;
    icText
                                         /* variable array of chars */
                         data;
 } icTextType;
icU16Fixed16ArrayType
typedef struct {
                                        /* "uf32" signature */
    icTagBase
                         base;
    icU16Fixed16Array
                                        /* variable array of values */
                         data;
 } icU16Fixed16ArrayType;
icUcrBgType
typedef struct {
    icTagBase
                         base;
                                        /* "bfd" signature */
                                        /* ucrBg structure*/
    icUcrBg
                         data;
```

} icUcrBgType;

```
icUInt8ArrayType
```

```
typedef struct {
                                       /* "ui08" signature */
    icTagBase
                         base;
                                        /* variable array of values */
    icUInt8Array
                         data;
 } icUInt8ArrayType;
icUInt16ArrayType
typedef struct {
    icTaqBase
                          base;
                                          /* "ui16" signature */
                                          /* variable array of values */
    icUInt16Array
                          data;
 } icUInt16ArrayType;
icUInt32ArrayType
typedef struct {
                                         /* "ui32" signature */
    icTagBase
                         base;
    icUInt32Array
                         data;
                                          /* variable array of values */
 } icUInt32ArrayType;
icUInt64ArrayType
typedef struct {
                                     /* "ui64" signature */
    icTagBase
                         base;
                                     /* variable array of values */
    icUInt64Array
                         data;
} icUInt64ArrayType;
icViewingConditionType
typedef struct {
                                     /* "view" signature */
    icTagBase
                         base;
                                     /* viewing conditions*/
    icViewingCondition
                         view;
 } icViewingConditionType;
icXYZType
typedef struct {
    icTagBase
                         base;
                                     /* "XYZ" signature */
                                     /* variable array of XYZ numbers */
    icXYZArray
                         data;
 } icXYZType;
```

CMM-Specific Attribute Definitions

The following attribute definitions in the icc.h header file are CMM-specific. These definitions are registered with the ICC and are available for public use.

* tag table* tag data

Attribute Definitions

icHeader

```
typedef struct {
                                                                                       /* Profile size in bytes */
/* CMM for this profile */
/* Format version number */
/* Type of profile */
       icUInt32Number
                                                        size;
        icSignature
                                                        cmmId;
                                                        version;
        icUInt32Number
        icProfileClassSignature deviceClass;
icColorSpaceSignature colorSpace;
icColorSpaceSignature pcs;
                                                     deviceClass; /* Type of profile */
colorSpace; /* Color space of data*/
pcs; /* PCS, XYZ or LAB only */
date; /* Date profile was created */
magic; /* icMagicNumber */
platform; /* Primary Platform */
flags; /* Various bit settings */
manufacturer; /* Device manufacturer */
model; /* Device model number */
        icDateTimeNumber
        icSignature
        icPlatformSignature
        icUInt32Number
        icSignature
                                                     model; /* Device model number */
attributes; /* Device attributes */
renderingIntent; /* Rendering intent */
illuminant; /* Profile illuminant */
creator; /* Profile creator */
        icUInt32Number
        icUInt64Number
        icUInt32Number
        icXYZNumber
        icSignature
                                                        reserved[48]; /* Reserved for future */
        icInt8Number
 } icHeader;
                         icProfile
typedef struct {
                                                                                  /* header */
        icHeader
                                                           header:
                                                                                  /* number of tags in profile */
        icUInt32Number
                                                           count;
                                                           data[icAny]; /* tagTable and tagData */
        icInt8Number
```

* icTag

} icProfile;

* icInt8Number

tagTable[icAny];
tagData[icAny];

/* Data the follows is of this form:

icTag

} icTagList;

```
typedef struct {
                                        /* tag signature */
    icTagSignature
                             sig;
                                       /* start of tag relative to start of
    icUInt32Number
                             offset;
                                        * header, See ICC spec, sect 8 */
    icUInt32Number
                            size;
                                        /* size in bytes */
} icTag;
              icTagList
typedef struct {
    icUInt32Number
                             count;
                                     /* number of tags in profile */
    icTag
                             tags[icAny]; /* variable array of tags */
```

Warning and Error Messages

In This Chapter

This chapter describes the warning and error messages returned by the KCMS "C" API.

Every API function returns warning and error messages in a status code (in KcsStatusId) to indicate whether it executed successfully or, if it did not, why it failed. If a function successfully executes, it returns the KCS_SUCCESS status code. If a function is cancelled before its completion, it returns the KCS_OPERATION_CANCELLED status code. Any other returned status code indicates a problem. This chapter describes each warning and error message and provides information on localizing the messages.

The status codes are defined in /usr/openwin/include/kcms/kcsstats.h.

Warnings

A returned status code in the range KCS_WARNINGS_START to KCS_WARNINGS_END indicates a warning. Table 6–1 describes the warning constants that the C API functions return.

TABLE 6–1 Warning Codes

Enumerated Warning Constant	Description
KCS_WARNINGS_START	The beginning of the defined warnings.

TABLE 6–1 Warning Codes (Continued)	
Enumerated Warning Constant	Description
KCS_ATTR_LARGE_CT_SUPPLIED	Attribute count supplied field was unexpectedly large.
KCS_CANNOT_DEOPTIMIZE	Original data not available so optimization cannot be changed.
KCS_CANNOT_OPTIMIZE	This profile cannot be optimized.
KCS_OPERATION_CANCELLED	This operation was cancelled by the application's user.
KCS_SPEC_CMM_NOT_FOUND	Specified CMM was not found.
KCS_TRUNCATED	The buffer you supplied was too small. Therefore, the data in it was truncated.
KCS_WARNINGS_END	Marks end of KcsStatusId warnings currently defined.

Errors

A returned status code in the range KCS_ERRORS_START to KCS_ERRORS_END indicates a call error. Table 6–2 describes the error messages returned by the C API.

TABLE 6-2 Error Codes

Enumerated Error Constant	Description
General Failures:	
KCS_ERRORS_START	Beginning of errors.
KCS_NOT_AVAILABLE	KCMS has not been installed or is not available.
Memory:	
KCS_MEM_ALLOC_ERR	Memory allocation error.
OS:	
KCS_OS_ERR	General OS error.
IO:	
KCS_IO_READ_ERR	Read error.

inued)
ın

Enumerated Error Constant	Description
KCS_IO_WRITE_ERR	Write error.
KCS_IO_SEEK_ERR	Seek error.
KCS_IO_UNKNOWN_TYPE_ERR	An unknown KcsProfileDesc type entry was found.
Solaris File:	
KCS_SOLARIS_FILE_NOT_OPENED	Cannot open profile.
KCS_SOLARIS_FILE_RO	Cannot open profile for writing.
KCS_SOLARIS_FILE_LOCKED	Profile is locked by another process.
KCS_SOLARIS_FILE_NAME_NULL	Filename pointer is NULL.
X11 Profile:	
KCS_X11_DATA_NULL	Display or visual pointer is NULL.
KCS_X11_PROFILE_NOT_LOADED	Cannot load profile; may be locked or does not exist.
KCS_X11_PROFILE_RO	Remote X11 profiles are read only.
Profile:	
KCS_PROF_ID_BAD	Invalid profile ID.
KCS_PROF_FORMAT_BAD	Profile format error.
KCS_PROF_CT_EXCEEDS_PROF_LIST	Number of profiles on list is smaller than argument count.
KCS_PROF_INCOMPLETE	Incomplete profile specified.
KCS_PROF_NO_DATA_SUPPORT_4_REQUEST	
KCS_PROF_REQ_ATTRS_INCOMPLETE	
Attributes:	
KCS_ATTR_NAME_OUT_OF_RANGE	Specified attribute is out of range.
KCS_ATTR_TYPE_UNKNOWN	Attribute type supplied by user is not known.
KCS_ATTR_LOAD_FORMAT_INCORRECT	The format of the attribute does not match specifications upon loading.
KCS_ATTR_LOAD_FLOAT_ERR	Error interpreting a float upon loading.
KCS_ATTR_LOAD_INT_ERR	Error interpreting an integer upon loading.

TABLE 6–2 Error Codes	(Continued)
IADEL 0-2 LITOI COUCS	(Communica)

Enumerated Error Constant	Description
KCS_ATTR_DATE_TIME_FORMAT	The format of the date time stamp does not match specifications.
KCS_ATTR_CT_ZERO_OR_NEG	The count supplied in KcsAttributeValue was zero or negative.
KCS_ATTR_READ_ONLY	Attempting to set an attribute that is read only.
Connection:	
KCS_CONNECT_FAILED	Pair of profiles could not be connected.
KCS_CONNECT_PRECISION_UNACCEPTABLE	Profile connect will result in unacceptable precision.
KCS_CONNECT_OPT_FORCED_DATA_LOSS	The last optimization forced the KCMS framework to remove some data necessary for this operation.
KCS_CONNECT_PROFILES_CT_ERR	The operation requires a different number of profiles in the list than supplied.
KCS_CONNECT_QUANT_MISMATCH	Mismatch between the quantization of a pair of profiles.
KCS_CONNECT_UNIMP_OP	Connect operation is unimplemented.
Validation:	
KCS_MISMATCHED_WHITEPOINTS	Profile white points did not match during validation.
KCS_MISMATCHED_BLACKPOINTS	Profile black points did not match during validation.
KCS_MISMATCHED_COLORSPACES	Profile color spaces did not match during validation.
KCS_MISMATCHED_DIMENSIONS	Profile dimensions did not match during validation.
KCS_MISMATCHED_VERSIONS	Profile versions did not match during validation.
Layout:	
KCS_LAYOUT_INVALID	Invalid pixel layout.
KCS_LAYOUT_UNSUPPORTED	Unsupported pixel layout.
KCS_LAYOUT_MISMATCH	Pixel layouts do not match profile input and output specifications.

inued)
ın

Enumerated Error Constant	Description
Evaluation:	
KCS_EVAL_TOO_MANY_CHANNELS	More channels specified in the pixel layout structure than the profile supports.
KCS_EVAL_BUFFER_OVERFLOW	Caller's buffer too small.
KCS_EVAL_ONLY_ONE_OP_ALLOWED	KcsEvaluate only supports one operation at a time, (KcsForward).
Characterization/Calibration:	
KCS_CC_UPDATE_NEEDS_MORE_DATA	Data supplied is inadequate.
KCS_CC_UPDATE_INVALID_DATA	Data supplied is invalid.
KCS_CC_INCORRECT_COLOR_SPACE	Characterization/calibration data contains incorrect color space.
KCS_CC_NUM_COMPS_OUT_OF_RANGE	Characterization/calibration data contains incorrect number of I/O components.
KCS_CC_TOO_FEW_MEASUREMENTS	Not enough measurements to support calibrating or characterizing this device.
KCS_CC_TABLE_DATA_BAD	Table data is out of range.
KCS_CC_INCORRECT_DEV_TYPE	KcsAttributeDevType is incorrect.
KCS_CC_INCORRECT_ATTR_CLASS	KcsAttributeClass is incorrect.
KCS_CC_CANNOT_CAL_DEV_TYPE	Device type cannot be calibrated.
KCS_CC_CANNOT_CHAR_DEV_TYPE	Device type cannot be characterized.
KCS_CC_INPUT_NOT_RAMP	Currently data must be a ramp.
Color Management Module:	
KCS_CMM_RTLOAD_FAILED	Runtime loading of CMM failed.
KCS_CMM_MAJOR_VERSION_MISMATCH	Incompatible CMM major version number.
KCS_CMM_MINOR_VERSION_MISMATCH	Incompatible CMM minor version number.
KCS_CMM_UNKNOWN_TECHNOLOGY	CMM requested could not be found.
KCS_CMM_UNKNOWN_RUNTIME_TYPE	CMM associated with this profile could not be found.
KCS_CMM_UNSUPPORTED_OP	Operation not supported by this CMM.
Unimplemented Features:	

TABLE 6-2	Error Codes	(Continued)
IADLE 0-2	CHOI Codes	(Communea)

Enumerated Error Constant	Description
KCS_UNIMP_NESTED_CONNECTIONS	Currently, KCMS cannot handle nested connections.
KCS_UNIMP_TOO_MANY_PROFILES	Profile array contains too many profiles.
KCS_UNIMP_ILLEGAL_TECHNOLOGY	When connecting profiles, one CMM technology is incompatible with another CMM technology. (Very rare with standard ICC profile format.)
Internal:	
KCS_INTERNAL_CLASS_CORRUPTED	Internal error related to one of the KCMS classes.
KCS_INTERNAL_DATA_CORRUPTED	Internal error related to one of the KCMS data.
IO:	
KCS_HOSTNAME_ERROR	Host name unknown (not local or remote).

Localizing Status Messages

The KCMS library warning and error codes are internationalized. Your application can convert KcsStatusId into a text string with the KcsGetLastError() function (defined on "KcsGetLastError()" on page 82). It calls the appropriate setup functions to convert a message to the appropriate language. A translation table also must exist. The translatable KCMS .po files are kcs_strings.po and kcssolmsg_strings.po, which are located in /openwin/lib/locale/C/LC MESSAGES.

See the setlocale(3C) man page for further information on accessing the translated message file.

Glossary

absorbed light Light that enters a material and is trapped (neither reflected nor

transmitted).

achromatic Having no hue; white, gray, or black.

adaptation Process by which the visual mechanism adjusts to the conditions

under which the eyes are exposed to radiant energy. See chromatic

adaptation.

additive color primaries Red, green, and blue light that produces white light when mixed

together in the proper proportions.

ambient lighting Environmental lighting condition for a particular location.

attribute Characteristics defined in a color profile that provide information for a

CMM to translate color information between the profile connection space and the native device space. Attributes are specified by name, value, and status (required or optional). Attribute is a synonym for *tag*.

bitmap A digital representation of an image in which all dots or pixels making

up the image are rendered in a rectangular grid and correspond to

specifically assigned bits in memory.

brightness Attribute of a visual sensation according to which an area appears to

exhibit more or less light.

bit plane Level of intensity of each electron gun for each primary color in a CRT,

controlled by the depth or number of bits describing a pixel. In a simple one-bit monochromatic display, the pixel is either black or white (on or off). In a three-bit image, eight possible colors can be displayed (2³). This allows eight gray shades in a monochrome display; in a simple three-bit color CRT, the eight colors are red, green,

blue, cyan, magenta, yellow, white, and black.

calibration Procedure for correcting any deviation from a standard.

characterization Process that defines what colors are produced by (or, when scanning,

ought to produce) a given set of numbers by measuring a sample population of devices. Characterization is a description of a device's color gamut, operation, dynamic range, interaction of colors, color data transfer characteristics, and so forth, which is used as an average

operating model for the device.

chroma Strength of a color, how far it departs from neutral gray.

chromatic Having a hue; not white, gray, or black.

Adjustment of the visual mechanism in response to the overall color of chromatic adaptation

a stimulus to which the eyes are exposed.

CIE Commission Internationale de l'Eclairage (International Commission

> on Illumination), an international organization that establishes and maintains standards of light and color. Its system of describing color is based on standardization of illuminants and observers, not physical

samples.

CIEXYZ Term used when referring to the CIE standard for tristimulus values X,

Y, and Z. The system represents all visible colors with positive

tristimulus values. Two colors match when their tristimulus values are

the same and they are viewed under identical conditions.

CLUT Color look-up table. An area in computer memory where a set of

> values is used to index another set of values. Since the table of pixel color information is stored, the information does not have to be

recomputed each time it is called up.

CMY/CMYK Abbreviation for cyan (C), magenta (M), yellow (Y), and black (K)

> process colors used in printing and other imaging technologies. Cyan, magenta, and yellow are subtractive primaries as well as secondary colors in the additive color system. Black is sometimes added to

enhance color and to produce a true black.

CMY/CMYK color space Color-order model of subtractive primaries cyan (C), magenta (M),

yellow (Y), and sometimes black (K), used by printing technologies.

color Visual sensation that occurs through a combination of physical,

physiological, and psychological events involving light, objects, and

the visual system.

colorant A dye, pigment, or ink used in the process of coloring material.

A branch of color science concerned with the measurement and colorimetry

specification of color stimuli.

color laser printer A printer that uses a laser to xerographically generate the image to be

reproduced. Each page is run through the color-application process

four times, each time with a different CYMK toner.

color order system A system used for arranging and describing color, based on physical

samples, specific devices, or colorimetric quantities.

color profile See *device* color profile (DCP).

calibrator A physical device that calibrates the monitor attached to a computer.

color management module (CMM)

That component of a color manager that actually processes color data being input and output to the system in addition to the information about the devices stored in the device color profiles (DCPs).

color space See color order system.

color temperature A measure that defines the color of a light source relative to the

spectral distribution of the light radiated by a theoretically perfect radiator, or black body, heated until it emits visible light. See correlated

color temperature.

color wheel Circle with primary colors (red, green and blue) and secondary colors

(cyan, magenta, and yellow) located equidistant from each other. A

color wheel may also show intermediate hues.

complementary colors Particular wavelengths of light that, when added together, create white

> light. The subtractive primaries (cyan, magenta, and yellow) are complementary to the additive primaries (red, green, and blue). For example, blue (an additive primary) and its complementary yellow (a subtractive primary), a secondary color on the additive color wheel, can be added together to produce white light. In the visual arts, complementary colors are diametrically opposite one another on any

color wheel.

Visual color-receptor cells of the retina. There are three different types cones

> of cone-shaped cells, each thought to have a different photosensitive pigment. Under normal and bright lights, cones produce the sensation

necessary for color vision. See rods.

contrast Tonal gradation between the highlights, middle tones and shadows of

images.

correlated color Temperature of a black body (Planckian) radiator whose perceived temperature

color most closely matches a given stimulus seen at the same

brightness and under specified viewing conditions.

D50 A CIE designation for a white-light spectrum and its associated

> colorimetric coordinates. It represents a yellower daylight than D65. This is the "daylight" that is specified by the graphics industry for viewing color prints and transparencies. D indicates "daylight" and

5000, the correlated color temperature in degrees Kelvin.

D65 A CIE designation for a white-light spectrum and its associated

> colorimetric coordinates. It represents a standard daylight for general use. This "daylight" is commonly used in colorimetry, and it is

143

becoming a "standard" for monitor white point. D indicates "daylight"

and 6500 the correlated color temperature in degrees Kelvin.

device color profile

(DCP)

Device-specific color information for devices.

display Representation of a data item in visible form, for example, output to a

CRT. Visual representation of the output of an electronic device. See

monitor.

dithering The technique of making adjacent pixels different colors to give the

> illusion of an intermediate color. Dithering can produce the effect of shades of gray on a black-and-white display, or simulate a greater number of colors on a color display than the display is capable of

producing.

dither cell Grouping of pixels into a super pixel for the purpose of creating

halftones on the computer. Also called *halftone cell*.

Measure of resolution level of raster imaging output devices such as dpi (dots per inch)

laser printers, monitors and photo or laser typesetters (imagesetters).

dynamic range Extent of minimum and maximum operational characteristics. For

> example, the difference between lowest and highest intensity (for a monitor), or the lowest and highest density (for prints and

transparencies).

electromagnetic

radiation

Combination of electrical and magnetic vibrations called waves that constitute the electromagnetic spectrum. The human eye sees only a small range of electromagnetic waveforms, or wavelengths, from approximately 400 nm (violet) to 700 nm (red) in the area designated

visible light.

gamma For a CRT device, the slope of the line relating the logarithm of the

light output to the logarithm of the applied voltage.

gamut The limits on a set of colors. Ordinarily the gamut is imposed by the

> limitations of a physical capture, display, or output device. In a computer screen, colors that cannot be displayed are called

out-of-gamut colors.

gamut adjustment Ability to account for device capabilities and limitations by regulating

colors through compression or expansion techniques. In *gamut compression*, colors that are beyond the capabilities of a device are

mapped into colors that the device can actually produce.

halftone A color or black-and-white continuous tone image reproduced by

> changing the image into dots through the use of halftone screens. Because printing presses are not able to print true continuous tone images, a halftone allows tone gradation, in which the dots are perceived as a whole, depending on the halftone screen used, quality

of the original image, and so forth. In computers, electronic algorithms

can create digital halftone representations.

hue Attribute of a visual sensation according to which an area appears to

be similar to one, or to proportions of two, of the visible colors, red, yellow, green, cyan, blue, and magenta. Hue is part of the HSV (hue, saturation, and value) and HLS (hue, lightness, and saturation) color

models.

ICC International Color Consortium.

illuminant A light defined by its spectral power distribution. An illuminant may

> or may not be physically realizable as a source. Several standard illuminants have been defined by the CIE for use in colorimetric

computations. See source.

ink-jet printer A printer that uses finely directed sprays of ink to produce the

> character image. Color printout is achieved in one pass and colors are based on the CMYK or CYM color model. Technologies for this category of color output printers include *drop-on-demand*, which can be subdivided into bubble jet (or thermal ink-jet) and piezoelectric; continuous *ink-jet*; and *phase-change ink jet*. Phase-change ink jet technique requires

solid ink while the others take liquid ink.

light source See *illuminant* and *source*.

memory colors Colors seen regularly that people tend to remember best and agree on

the appearance of, such as green grass and blue sky.

metameric colors A pair of colors that match visually under some lighting conditions,

but not under others.

metamerism Visual phenomenon where the colors of two spectrally different objects

appear to match under a specific set of conditions. The term *observer* metamerism is used when two objects appear to some observers (or instruments) to have the same color, but to other observers the same

objects do not match.

moiré In printing, undesirable patterns caused by misalignment of halftone

> dots. In imaging devices: visual patterns formed by interference between two sets of regular divisions, such as the combination of a TV raster with a striped object in the scene; can be caused by any beating

between frequencies.

monitor Device for computer generated display; video display terminal.

monitor calibration Process that measures the performance of a display and compensates

for its variations.

monitor RGB See RGB color space.

monitor white point Color specification of a monitor's white, when all three phosphors are

lit to maximum level.

Munsell chroma The quality that describes the extent to which a color differs from a

gray of the same value.

Munsell hue The quality of color described by the words red, yellow, blue, and so

forth. The principal hues of the Munsell system are red, yellow, green,

blue and purple.

Munsell system A color-order system established by A.H. Munsell in 1905. Based on

visual perception, this system provides a description of a color, using a collection of samples as well as a color notation system. See Munsell

chroma, Munsell hue, and Munsell value.

Munsell value The quality of a color described by the words light, dark, and so forth,

relating the color to a gray of similar lightness.

nanometer Preferred nomenclature for describing measurement of wavelengths of

light. One nanometer equals $1x10^{-6}$ millimeter. The abbreviation is nm.

observer metamerism See metamerism.

The set of colors (ranging from four to more than 16 million) that a palette

particular computer graphics program is using. Many display adapters

have a limited palette. The set of colors may be in a table.

peripherals The devices that hook up to the desktop computer (color monitor,

printer, scanner, and so forth).

phosphor The phosphorescent coating on the interior of the front surface of a

> cathode ray tube (CRT) that emits light of one of the three additive primary colors (red, green, or blue) when a carefully controlled beam of electrons strikes the material. Depending on the type of color tube,

the pattern of the phosphors can be dot, brick-like, or stripe.

Photo CD A photographic compact disc (CD) made using a Kodak imaging

> system. The system scans in photographic images (negatives, slides, and prints), processes the data to optimize its quality for digital imaging, compresses the data, and then writes it on a compact disk.

pigment Finely ground, natural or synthetic, inorganic or organic, insoluble

particles (powder) that, when dispersed in a liquid vehicle, give color

to paints, printing inks, and other materials by reflecting and

absorbing light.

pixel Picture element. Smallest addressable point of a bitmapped screen that

can be independently assigned color and intensity.

pixel depth Number of bits describing a pixel. Also called bit depth. See bitplane.

System)

PMS (Pantone Matching A printing industry standard for specifying spot color.

pre-press Term used to describe the process or components of the process of

preparing information for printing or alternative media output after

the writing and design concept stages. In desktop publishing, it is the process of all of the elements on any page to produce the master copy.

primary colors Three basic colors used to make other colors by mixture, either

additive mixture of lights or subtractive mixture of colorants. The additive primaries are red, green, and blue; the subtractive primaries are cyan, magenta, and yellow. See additive color primaries, subtractive

primaries, and secondary color.

printer Computer-driven device that deposits images on paper or film. See

ink-jet printer, thermal wax printer and color laser printer.

process colors Cyan, magenta, yellow, and black used in color printing. See

CMY/CMYK.

profile connection space The common junction where profiles for different devices are

connected together.

reflected light Light that bounces back from the object that it strikes.

registration In printing: accuracy with which printing images are positioned or

> combined so that they align exactly. In multi-color printing each color must be precisely aligned one over the other for accurate reproduction. In color monitors: alignment of the electron guns to produce correct

color.

resolution The degree of sharpness of an image displayed on a computer screen,

or quality of printed output from a laser printer or photo or laser typesetter; expressed in dots per inch (dpi). Resolution can also refer to the number of bits per pixel. In printing, resolution refers to the space between dots in a halftone screen; expressed as lines per inch (lpi).

RGB Abbreviation for red, green and blue primaries of the additive color

system. Used in reference to color computer graphics and video

technology.

RGB color space A color-order model that may be based on either the light-emitting

phosphors (red, green, and blue) of an actual device or on a set of

hypothetical RGB primaries.

rods Photoreceptor cells in the retina that respond to low levels of light.

They are not thought to contribute to color vision. See *cones*.

saturation The amount of hue in a color sample compared to the amount of

achromatic light it reflects or transmits.

scanner An electronic device that digitizes and converts photographs, slides,

paper images, or other two-dimensional images into bitmapped

images.

scanner calibration A feature that measures the performance of a scanner and compensates

for its variations.

secondary color Color made by mixing two primary colors. In the additive color

system, the secondary colors are cyan, magenta, and yellow; in the subtractive color system, the secondary colors are red, green, and blue.

service bureau A company that provides pre-press and other computer output in a

variety of forms, such as film separations, slides and other

transparencies, and color proofs. A service bureau may specialize or can be a full-service operation that offers a wide range of services,

including printing.

simulation Used to represent an image on a display. It is a feature that changes the

display colors to match the input or output colors in a way that corresponds to a defined device, medium, viewing environment, and

so forth.

source A physically realizable light, whose spectral power distribution can be

experimentally determined. Several standard sources have been defined by the CIE for use in colorimetry. Also a computer term for

origin of data.

spectral response Using the example of the human eye, the spectral response curves map

the wavelength of light against the fraction of light absorbed by each type of eye cone (red, green, and blue sensitive cones). It is the sensitivity of the eye or a device to different wavelengths of light.

spot color Color printed in pure color (ink straight out of the container), as

opposed to four-color process, where colors are composed of percentages of cyan, magenta, yellow, and black. Spot color

separations for printing involve one plate for each color on the page,

unlike process color, which requires four separate plates.

standard illuminant See illuminant.

standard observer The CIE specification for a hypothetical observer whose spectral

responsivities represent those of the average human population with

normal color vision.

standard source See *source*.

subtractive primaries Cyan, magenta, and yellow. The three colors that, when superimposed

in register, produce black. Also known as process colors because cyan,

magenta, and yellow are used in printing. See CMY/CMYK.

surround effect A perceptual phenomenon where the appearance of a color is

influenced by the color or colors surrounding it.

system monitor The monitor that is physically attached to a computer system to be

used when displaying images.

tag A synonym for attribute. See attribute.

target A physical paper target with a reference image used for determining

the color response of a scanner.

thermal dye transfer

printer

A type of thermal-transfer printer that produces a high resolution continuous tone image. This technology mixes percentages of cyan, magenta, and yellow, and adjusts the density of each printed dot, thereby eliminating the need for halftoning and dithering to produce different colors. Specially coated paper reacts with the dye causing the dye to diffuse into the paper. Also referred to as dye-diffusion printer, dye-sublimation printer, and sublimal-dye printer.

thermal wax printer

A printer that uses colored wax or plastic, dye, dyed ribbons, or some

other material that can be heat-flowed onto paper or transparency film. Other names for this category: thermal-transfer printer and

thermal-wax transfer printer.

transmitted light Light that passes through an object.

transparency Image formed on a clear or translucent base by means of a

photographic, printing, chemical, or other process, generally viewed

by transmitting light through the image.

tristimulus values Intensities or amounts of each of a set of three primary colors required

to match a given color stimulus. See CIEXYZ.

value See Munsell value.

visible spectrum The portion of electromagnetic radiation, from approximately 400 nm

to 700 nm, that is seen as visible light. The colors of the spectrum from

400 to 700 nm are violet, blue, green, yellow, orange, and red.

Distance between successive corresponding points in electromagnetic wavelength

and other forms of waves. See nanometer.

white point See monitor white point.

XYZ See CIEXYZ.

Index

Α	characterization, 98
abstract profile, 111	error messages, 139
accuracy, optimizing for, 89	characterization, definition of, See also profile
architecture, 21	chromaticity, 27
attribute, 92, 103	CIE (Commission Internationale de
data structures, 103, 115, 118, 133	l'Eclairage), 30
arrays of numbers, 121	CMM (color management module), 24
ASCII data, 115	CMM (Color Management Module)
binary data, 115	error messages, 139
device attributes, 114	CMM (color management module)
enums, other, 119	profile, association with, 28
number definitions, 116	CMYK input profile (ICC), 108
profile header flags, 114	CMYK output profile (ICC), 110
screening encodings, 114	color, out-of-gamut, 73
signatures, 115	color blindness, 30
	color-corrected, 23
signatures, color space, 118	color profiles, See profiles
error messages, 137	color space conversion profile, 111
required and optional, 104	color space profile, 63
value, 104	color spaces, 27
attribute definitions, registered, 132	colorimetric data, 58
attribute names, 104, 112	colormap, 62
	component array defines, 62
	component-interleaved data, 62
B	
В	computer-generated color data, 58 constants
band-interleaved data, 62	
	in APIs, 41
	operation hint, 57
_	content hints, See hints
C	CSP (color space profile), definition of, 30
calibration, 98	
calibration, definition of, See also profile	
CCP (complete color profile), definition of, 30	

D		I
DCP (device color profile), definition of,	29	icAny, 115
device attributes, 114		icAsciiData, 115
device link profile, 111		icBinaryData, 115
display profiles, 108		ICC content hints, 59
		ICC specification
		device link profiles, 111
		input profile, 107
E		CMYK, 108
ECP (effects color profile), definition of,	30	monochrome, 107
error format, 69		RGB, 107
error messages, 136, 140		output profile, 109
attributes, 137		CMYK, 110
characterization, 139		monochrome, 109
CMM, 139		RGB, 110
connection, 138		ICC tag, See tag
evaluation, 139		icColorSpaceSignature, 118
general failure, 136		icCrdInfo, 122
internal, 140		icCurve, 122
IO, 136		icCurveType, 128
memory, 136		icData, 122
pixel layout, 138		icDataType, 128
profile, 137		icDateTimeNumber, 123
unimplemented features, 139		icDateTimeType, 128
validation, 138		icDescStruct, 123
X11 profile, 137		icEmbeddedProfileFalse, 114
•		icEmbeddedProfileTrue, 114
		icGlossy, 114
		icHeader, 132
F		icIlluminant, 119
forward operation hints, See hints		icInt16Array, 121
		icInt16Number, 116
		icInt32Array, 121
		icInt32Number, 116
Н		icInt64Number, 116, 122
hints		icInt8Number, 116, 121
content, 38,58		icLinesPerCm, 114
load, 39, 84, 87		icLinesPerInch, 114
bit mask code example, 56		icLut16Type, 129
bit mask values table, 56		icLut8Type, 128
operation		icMagicNumber, 114
forward, 57		icMatte, 114
reverse, 57		icMeasurement, 124
operation, forward, 35, 38		icMeasurementFlare, 119
operation, gamut-test, 36		icMeasurementGeometry, 120
operation, reverse, 35, 38		icMeasurementType, 129
operation, simulate, 35		icNamedColor, 125
hints, load, 33		icNamedColor2, 125

icNamedColorType, 129 icPlatformSignature, 119 icProfile, 132 icProfileClassSignature, 118 icProfileSequenceDesc, 126 icProfileSequenceType, 129 icPrtrDefaultScreensFalse, 114 icPrtrDefaultScreensTrue, 114 icReflective, 114 icRenderingIntent, 120 icS15Fixed16ArrayType, 129	icUseAnywhere, 114 icUseWithEmbeddedDataOnly, 114 icVersionNumber, 114 icViewingCondition, 127 icViewingConditionType, 131 icXYZArray, 127 icXYZType, 131 interleaved data, 62 interpreting attribute values, 104
icS15Fixed16Number, 122	
icScreening, 126	K
icScreeningData, 126	KCMS product overview, 21
icScreeningType, 129	applications, 22
icSigHeaderTag, 104	architecture, 21
icSigLabData, 118	C API, 22
icSigListTag, 105	CMM, 24
icSignature, 115	KCMS file system, 24
icSignatureType, 130	KCMS framework, 23
icSigNumTag, 104	libraries, graphics and imaging, 23
icSigProfileSequence, 114 icSigXYZData, 118	profile, 23 KcsAddToCurrentHints, 56
icSpotShape, 120	KcsAllFunc, 53
icStandardObserver, 120	KcsAttributeBase, declaration of, 42
icTag, 133	KcsAttributeName
icTagBase, 130	in KcsGetAttribute(), 79
icTagList, 133	in KcsSetAttribute(), 92
icTagSignature, 116	KcsAttributes, 56
icTagTypeSignature, 117	KcsAttributeType, declaration of, 44
icTechnologySignature, 117	KcsAttributeValue
icText, 126	in KcsGetAttribute(), 79
icTextDescription, 126	in KcsSetAttribute(), 92
icTextDescriptionType, 130	KcsAttributeValue, declaration of, 45
icTextType, 130	KcsAvailable(), 71
icTransparency, 114	KcsCalibrationData
icU16Fixed16ArrayType, 130	in KcsUpdateProfile(), 97
icU16Fixed16Number, 122	KcsCallbackFunction
icUcrBgCurve, 127	in KcsSetCallback(), 95
icUcrBgType, 130	KcsCallbackFunction, declaration of, 48
icUInt16ArrayType, 131	KcsCharacterizationData
icUInt16Number, 116, 121	in KcsUpdateProfile(), 97
icUInt32ArrayType, 131	KcsComponent, declaration of, 50
icUInt32Number, 116, 121	KcsConnectFunc, 53
icUInt64ArrayType, 131	KcsConnectProfiles()
icUInt64Number, 116, 122	declaration, 72
icUInt8ArrayType, 131	use of, 34, 36, 61, 72
icUInt8Number, 116, 121	KcsContAll, 56, 59, 61

KcsContColorimetric, 56, 58, 61	KcsLoadNow, use of, 53
KcsContGraphics, 56, 58, 61	KcsLoadProfile()
KcsContImage, 56, 58, 61	declaration, 83
KcsContUnknown, 56, 59, 61	memory management, 84
KcsCreateFunc, 53	use of, 32, 39, 83
KcsCreateProfile()	KcsLoadWhenIdle, 56
use of, 75	KcsLoadWhenNeeded, 56
KcsCreateProfile(), use of, 39, 51	KcsMaskAttr, 56
KcsCreationDesc, declaration of, 51	KcsMaskCont, 56
KcsCreationType, declaration of, 52	KcsMaskEffect, 56
KcsEffect, 56	KcsMaskLoadWhen, 56
KcsErrDesc, declaration of, 52	KcsMaskLoadWhere, 56
KcsEvaluate()	KcsMaskLogical, 56
declaration, 76	KcsMaskOp, 56
use of, 35, 38, 48, 61, 64, 77	KcsMaskUnloadWhen, 56
KcsEvaluateFunc, 53	KcsMeasurementBase, 59
KcsEvaluationSpeed, declaration of, 52	KcsMeasurementSample, 60
KcsExtendableArray, declaration of, 41	KcsMemoryProfile, 66
KcsExtendableMeasSet, declaration of, 41	KcsModifyLoadHints()
KcsExtendablePixelLayout, declaration of, 41	declaration, 87
KcsFileId, declaration of, 52	use of, 33, 87
KcsFileProfile, 66	KcsModifyLoadHintsFunc, 53
KcsFreeFunc, 53	KcsOpAll, 56, 61
KcsFreeProfile()	KcsOperationType, 54, 61
declaration, 78	in KcsConnectProfiles(), 72
use of, 38,78	in KcsEvaluate(), 76
KcsFunction	KcsOpForward, 56, 61
in KcsSetCallback(), 95	KcsOpGamutTest, 56, 58, 61, 73
KcsFunction, declaration of, 53	KcsOpReverse, 56, 61
KcsGetAttribFunc, 53	KcsOpSimulate
KcsGetAttribute()	API constant, 61
declaration, 79	bit mask value, 56
get CMM list note, 75	use of, 57
use of, 32, 43, 58, 79	KcsOpSimulate, preview printer output
KcsGetLastError(), declaration, 82	note, 58
KcsHeapApp, 56	KcsOptAccuracy, 61
KcsHeapSys, 56	KcsOptimizationType
KcsIdentifier, 54	defined, 61
KcsLoadFunc, 53	in KcsOptimizeProfile(), 89
KcsLoadHints	KcsOptimizeFunc, 53
in KcsLoadProfile(), 83	KcsOptimizeProfile()
in KcsModifyLoadHints(), 87	declaration, 89
in KcsOptimizeProfile(), 89	use of, 39, 48, 61, 89
use of, 33	KcsOptNone, 61
KcsLoadHints, bit mask code example, 56	KcsOptSize, 61
KcsLoadHints, bit mask values table, 56	KcsOptSpeed, 61
KcsLoadNever, 56	KcsPixelLayout, 62
KcsLoadNow, 56	component array defines, 62
	55 Posteriu array (1611-165), 62

KcsPixelLayout (continued)	L
in KcsEvaluate(), 76	libraries
KcsPixelLayoutSpeeds, 65	graphics and imaging, 23
KcsProfileDesc, 66	lighting conditions, 30, 36
in KcsLoadProfile(), 83	linearization tables, 99
in KcsSaveProfile(), 90	load hints, See hints
use of, 40	Localizing Status Messages, 140
KcsProfileId, 67	
in KcsConnectProfiles(), 72	
in KcsEvaluate(), 76	
in KcsFreeProfile(), 78	M
in KcsGetAttribute(), 79	macro, KCS_DEFAULT_ATTRIB_COUNT, 43
in KcsLoadProfile(), 83	macros, 41
in KcsModifyLoadHints(), 87	monitors
in KcsOptimizeProfile(), 89	effect of lighting on, 36
in KcsSaveProfile(), 90	monochrome input profile (ICC), 107
in KcsSetAttribute(), 92	monochrome output profile (ICC), 109
in KcsUpdateProfile(), 97	
KcsProfileType, 68	
KcsSampleType, 68	
KcsSampleType constants, 68	N
KcsSaveFunc, 53	names, attribute, 104
KcsSaveProfile()	naming conventions used, 15
declaration, 90	
use of, 32, 36, 39, 90	
KcsSetAttribFunc, 53	_
KcsSetAttribute()	0
declaration, 92	OpForward, 35
use of, 32, 40, 43, 92	OpGamutTest, 36
KcsSetCallback()	OpReverse, 35
declaration, 95	OpSimulate, 35
use of, 36, 48, 96	out-of-gamut color, 73
KcsSolarisFile, 66	output profiles, 109
KcsStartOverWithThis, 56	
KcsStatusId, 69	
KcsUnloadAfterUse, 56	n
KcsUnloadNow, 56	P
KcsUnloadWhenFreed, 56	palette color data, 62
KcsUnloadWhenNeeded, 56	photographic input data, 58
KcsUpdateFunc, 53	pixel layout
KcsUpdateProfile(), 97, 101	error messages, 138
declaration, 97	planar data, 62
use of, 39, 60	profile, 27, 40
	abstract, 111
	association with CMMs, 28
	calibration, definition of, 39 CCP, 34, 36
	CCP, definition of, 30
	CCI, definition of, 50

profile (continued)	rendering hints, 59
CCP code example, 36	reverse operation hints, See hints
characterization, definition of, 39	RGB input profile (ICC), 107
color space conversion, 111	RGB output profile (ICC), 110
connecting, 34	row-interleaved data, 62
CSP, 36	,
CSP, definition of, 30	
DCP, 36	
DCP, definition of, 29	S
description, 33	screening encodings, 114
device link, 111	signatures (ICC), 115
devices, associating with, 36	size, optimizing for, 89
ECP, definition of, 30	speed, optimizing for, 89
error messages, 137	speed, optimizing for, 89
evaluating, 35	
freeing, 38	
header flags, 114	Т
identifier, 32	
in KCMS product overview, 23	tag
input	definition, 103
CMYK (ICC), 108	definition of all, 112
monochrome (ICC), 107	name, 104
RGB (ICC), 107	required, 106
loading, 32	types, 114, 127
memory management, 38	term equivalencies, 103
monitor, converting to, 33	
optimizing, 39, 89	
accuracy, 39, 62 callback function, 39	V
size, 39,62	visual impairment, 30
speed, 39,62	
=	
output CMYK (ICC), 110	
monochrome (ICC), 109	W
RGB (ICC), 110	warning messages, 135
saving, 32	
scanner, converting from, 33 simple color data conversion code	
example, 34	
simulated execution, 57	
using to convert color data, 33, 36	
profile connection spaces, valid, 118	
profile confection spaces, valid, 110	

read only attribute, 114 registered attribute definitions, 132

R