

OWL 2 Web Ontology Language Structural Specification and Functional-Style Syntax

W3C Recommendation 27 October 2009

This version:

http://www.w3.org/TR/2009/REC-owl2-syntax-20091027/ Latest version (series 2):

http://www.w3.org/TR/owl2-syntax/

Latest Recommendation:

http://www.w3.org/TR/owl-syntax

Previous version:

http://www.w3.org/TR/2009/PR-owl2-syntax-20090922/ (color-coded diff)

Editors:

Boris Motik, Oxford University Computing Laboratory Peter F. Patel-Schneider, Bell Labs Research, Alcatel-Lucent Bijan Parsia, University of Manchester

Contributors: (in alphabetical order)

<u>Conrad Bock</u>, National Institute of Standards and Technology (NIST) <u>Achille Fokoue</u>, IBM Corporation <u>Peter Haase</u>, FZI Research Center for Information Technology <u>Rinke Hoekstra</u>, University of Amsterdam <u>Ian Horrocks</u>, Oxford University Computing Laboratory <u>Alan Ruttenberg</u>, Science Commons (Creative Commons) <u>Uli Sattler</u>, University of Manchester <u>Michael Smith</u>, Clark & Parsia

Please refer to the **<u>errata</u>** for this document, which may include some normative corrections.

This document is also available in these non-normative formats: PDF version.

See also translations.

<u>Copyright</u> © 2009 <u>W3C</u>[®] (<u>MIT</u>, <u>ERCIM</u>, <u>Keio</u>), All Rights Reserved. W3C <u>liability</u>, <u>trademark</u> and <u>document use</u> rules apply.

Abstract

The OWL 2 Web Ontology Language, informally OWL 2, is an ontology language for the Semantic Web with formally defined meaning. OWL 2 ontologies provide classes, properties, individuals, and data values and are stored as Semantic Web documents. OWL 2 ontologies can be used along with information written in RDF, and OWL 2 ontologies themselves are primarily exchanged as RDF documents. The OWL 2 <u>Document Overview</u> describes the overall state of OWL 2, and should be read before other OWL 2 documents.

The meaningful constructs provided by OWL 2 are defined in terms of their structure. As well, a functional-style syntax is defined for these constructs, with examples and informal descriptions. One can reason with OWL 2 ontologies under either the RDF-Based Semantics [*OWL 2 RDF-Based Semantics*] or the Direct Semantics [*OWL 2 Direct Semantics*]. If certain restrictions on OWL 2 ontologies are satisfied and the ontology is in OWL 2 DL, reasoning under the Direct Semantics can be implemented using techniques well known in the literature.

Status of this Document

May Be Superseded

This section describes the status of this document at the time of its publication. Other documents may supersede this document. A list of current W3C publications and the latest revision of this technical report can be found in the <u>W3C technical</u> <u>reports index</u> at http://www.w3.org/TR/.

XML Schema Datatypes Dependency

OWL 2 is defined to use datatypes defined in the <u>XML Schema Definition</u> <u>Language (XSD)</u>. As of this writing, the latest W3C Recommendation for XSD is version 1.0, with <u>version 1.1</u> progressing toward Recommendation. OWL 2 has been designed to take advantage of the new datatypes and clearer explanations available in XSD 1.1, but for now those advantages are being partially put on hold. Specifically, until XSD 1.1 becomes a W3C Recommendation, the elements of OWL 2 which are based on it should be considered *optional*, as detailed in <u>Conformance, section 2.3</u>. Upon the publication of XSD 1.1 as a W3C Recommendation, those elements cease to be optional and are to be considered required as otherwise specified.

We suggest that for now developers and users follow the <u>XSD 1.1 Candidate</u> <u>Recommendation</u>. Based on discussions between the Schema and OWL Working Groups, we do not expect any implementation changes will be necessary as XSD 1.1 advances to Recommendation.

Summary of Changes

There have been no <u>substantive</u> changes since the <u>previous version</u>. For details on the minor changes see the <u>change log</u> and <u>color-coded diff</u>.

Please Send Comments

Please send any comments to <u>public-owl-comments@w3.org</u> (<u>public archive</u>). Although work on this document by the <u>OWL Working Group</u> is complete, comments may be addressed in the <u>errata</u> or in future revisions. Open discussion among developers is welcome at <u>public-owl-dev@w3.org</u> (<u>public archive</u>).

Endorsed By W3C

This document has been reviewed by W3C Members, by software developers, and by other W3C groups and interested parties, and is endorsed by the Director as a W3C Recommendation. It is a stable document and may be used as reference material or cited from another document. W3C's role in making the Recommendation is to draw attention to the specification and to promote its widespread deployment. This enhances the functionality and interoperability of the Web.

Patents

This document was produced by a group operating under the <u>5 February 2004</u> <u>W3C Patent Policy</u>. W3C maintains a <u>public list of any patent disclosures</u> made in connection with the deliverables of the group; that page also includes instructions for disclosing a patent.

Table of Contents

- <u>1 Introduction</u>
- <u>2 Preliminary Definitions</u>
 - 2.1 Structural Specification
 - 2.2 BNF Notation
 - 2.3 Integers, Characters, Strings, Language Tags, and Node IDs
 - ∘ <u>2.4 IRIs</u>
 - <u>3 Ontologies</u>
 - <u>3.1 Ontology IRI and Version IRI</u>
 - <u>3.2 Ontology Documents</u>
 - <u>3.3 Versioning of OWL 2 Ontologies</u>
 - <u>3.4 Imports</u>
 - <u>3.5 Ontology Annotations</u>

- <u>3.6 Canonical Parsing of OWL 2 Ontologies</u>
- 3.7 Functional-Style Syntax
- <u>4 Datatype Maps</u>
 - 4.1 Real Numbers, Decimal Numbers, and Integers
 - <u>4.2 Floating-Point Numbers</u>
 - 4.3 Strings
 - <u>4.4 Boolean Values</u>
 - 4.5 Binary Data
 - <u>4.6 IRIs</u>
 - 4.7 Time Instants
 - <u>4.8 XML Literals</u>
- 5 Entities, Literals, and Anonymous Individuals
 - <u>5.1 Classes</u>
 - <u>5.2 Datatypes</u>
 - <u>5.3 Object Properties</u>
 - 5.4 Data Properties
 - <u>5.5 Annotation Properties</u>
 - 5.6 Individuals
 - 5.6.1 Named Individuals
 - 5.6.2 Anonymous Individuals
 - 5.7 Literals
 - 5.8 Entity Declarations and Typing
 - 5.8.1 Typing Constraints of OWL 2 DL
 - <u>5.8.2 Declaration Consistency</u>
 - <u>5.9 Metamodeling</u>
- <u>6 Property Expressions</u>
 - 6.1 Object Property Expressions
 - <u>6.1.1 Inverse Object Properties</u>
 - 6.2 Data Property Expressions
- <u>7 Data Ranges</u>
 - 7.1 Intersection of Data Ranges
 - 7.2 Union of Data Ranges
 - <u>7.3 Complement of Data Ranges</u>
 - 7.4 Enumeration of Literals
 - 7.5 Datatype Restrictions
- <u>8 Class Expressions</u>
 - 8.1 Propositional Connectives and Enumeration of Individuals
 - <u>8.1.1 Intersection of Class Expressions</u>
 - <u>8.1.2 Union of Class Expressions</u>
 - 8.1.3 Complement of Class Expressions
 - <u>8.1.4 Enumeration of Individuals</u>
 - <u>8.2 Object Property Restrictions</u>
 - <u>8.2.1 Existential Quantification</u>
 - <u>8.2.2 Universal Quantification</u>
 - <u>8.2.3 Individual Value Restriction</u>
 - 8.2.4 Self-Restriction
 - 8.3 Object Property Cardinality Restrictions
 - <u>8.3.1 Minimum Cardinality</u>
 - 8.3.2 Maximum Cardinality
 - <u>8.3.3 Exact Cardinality</u>

- 8.4 Data Property Restrictions
 - 8.4.1 Existential Quantification
 - <u>8.4.2 Universal Quantification</u>
 - <u>8.4.3 Literal Value Restriction</u>
- 8.5 Data Property Cardinality Restrictions
 - <u>8.5.1 Minimum Cardinality</u>
 - <u>8.5.2 Maximum Cardinality</u>
 - <u>8.5.3 Exact Cardinality</u>
- <u>9 Axioms</u>
 - 9.1 Class Expression Axioms
 - 9.1.1 Subclass Axioms
 - <u>9.1.2 Equivalent Classes</u>
 - <u>9.1.3 Disjoint Classes</u>
 - 9.1.4 Disjoint Union of Class Expressions
 - <u>9.2 Object Property Axioms</u>
 - 9.2.1 Object Subproperties
 - 9.2.2 Equivalent Object Properties
 - <u>9.2.3 Disjoint Object Properties</u>
 - <u>9.2.4 Inverse Object Properties</u>
 - 9.2.5 Object Property Domain
 - <u>9.2.6 Object Property Range</u>
 - <u>9.2.7 Functional Object Properties</u>
 - 9.2.8 Inverse-Functional Object Properties
 - <u>9.2.9 Reflexive Object Properties</u>
 - 9.2.10 Irreflexive Object Properties
 - 9.2.11 Symmetric Object Properties
 - 9.2.12 Asymmetric Object Properties
 - <u>9.2.13 Transitive Object Properties</u>
 - <u>9.3 Data Property Axioms</u>
 - <u>9.3.1 Data Subproperties</u>
 - 9.3.2 Equivalent Data Properties
 - 9.3.3 Disjoint Data Properties
 - <u>9.3.4 Data Property Domain</u>
 - 9.3.5 Data Property Range
 - <u>9.3.6 Functional Data Properties</u>
 - <u>9.4 Datatype Definitions</u>
 - ∘ <u>9.5 Keys</u>
 - 9.6 Assertions
 - 9.6.1 Individual Equality
 - 9.6.2 Individual Inequality
 - <u>9.6.3 Class Assertions</u>
 - <u>9.6.4 Positive Object Property Assertions</u>
 - <u>9.6.5 Negative Object Property Assertions</u>
 - <u>9.6.6 Positive Data Property Assertions</u>
 - 9.6.7 Negative Data Property Assertions
- <u>10 Annotations</u>
 - 10.1 Annotations of Ontologies, Axioms, and other Annotations
 - <u>10.2 Annotation Axioms</u>
 - <u>10.2.1 Annotation Assertion</u>
 - <u>10.2.2 Annotation Subproperties</u>

- <u>10.2.3 Annotation Property Domain</u>
- <u>10.2.4 Annotation Property Range</u>
- <u>11 Global Restrictions on Axioms in OWL 2 DL</u>
 - <u>11.1 Property Hierarchy and Simple Object Property</u> <u>Expressions</u>
 - 11.2 The Restrictions on the Axiom Closure
- <u>12 Appendix: Internet Media Type, File Extension, and Macintosh File Type</u>
- <u>13 Appendix: Complete Grammar (Normative)</u>
 - <u>13.1 General Definitions</u>
 - 13.2 Definitions of OWL 2 Constructs
- 14 Appendix: Change Log (Informative)
 - <u>14.1 Changes Since Proposed Recommendation</u>
 - 14.2 Changes Since Candidate Recommendation
 - <u>14.3 Changes Since Last Call</u>
- <u>15 Acknowledgments</u>
- <u>16 References</u>
 - 16.1 Normative References
 - 16.2 Nonnormative References

Hide Diagrams	Hide Grammar	Hide Examples	Hide FSS in Examples
Show RDF in Ex	amples		

1 Introduction

This document defines the OWL 2 language. The core part of this specification — called the *structural specification* — is independent of the concrete exchange syntaxes for OWL 2 ontologies. The structural specification describes the conceptual structure of OWL 2 ontologies and thus provides a normative abstract representation for all (normative and nonnormative) syntaxes of OWL 2. This allows for a clear separation of the essential features of the language from issues related to any particular syntax. Furthermore, such a structural specification of OWL 2 provides the foundation for the implementation of OWL 2 tools such as APIs and reasoners. Each OWL 2 ontology represented as an instance of this conceptual structure can be converted into an RDF graph [*OWL 2 RDF Mapping*]; conversely, most OWL 2 ontologies represented as RDF graphs can be converted into the conceptual structure defined in this document [*OWL 2 RDF Mapping*].

This document also defines the *functional-style syntax*, which closely follows the structural specification and allows OWL 2 ontologies to be written in a compact form. This syntax is used in the definitions of the semantics of OWL 2 ontologies, the mappings from and into the RDF/XML exchange syntax, and the different profiles of OWL 2. Concrete syntaxes, such as the functional-style syntax, often provide features not found in the structural specification, such as a mechanism for abbreviating IRIs.

Finally, this document defines OWL 2 DL — the subset of OWL 2 with favorable computational properties. Each RDF graph obtained by applying the RDF mapping to an OWL 2 DL ontology can be converted back into the conceptual structure defined in this document by means of the reverse RDF mapping [OWL 2 RDF Mapping].

An OWL 2 ontology is a formal description of a domain of interest. OWL 2 ontologies consist of the following three different syntactic categories:

- *Entities*, such as classes, properties, and individuals, are identified by IRIs. They form the primitive *terms* of an ontology and constitute the basic elements of an ontology. For example, a class *a:Person* can be used to represent the set of all people. Similarly, the object property *a:parentOf* can be used to represent the parent-child relationship. Finally, the individual *a:Peter* can be used to represent a particular person called "Peter".
- *Expressions* represent complex notions in the domain being described. For example, a *class expression* describes a set of individuals in terms of the restrictions on the individuals' characteristics.
- Axioms are statements that are asserted to be true in the domain being described. For example, using a *subclass axiom*, one can state that the class *a:Student* is a subclass of the class *a:Person*.

These three syntactic categories are used to express the *logical* part of OWL 2 ontologies — that is, they are interpreted under a precisely defined semantics that allows useful inferences to be drawn. For example, if an individual *a:Peter* is an instance of the class *a:Student*, and *a:Student* is a subclass of *a:Person*, then from the OWL 2 semantics one can derive that *a:Peter* is also an instance of *a:Person*.

In addition, entities, axioms, and ontologies can be *annotated* in OWL 2. For example, a class can be given a human-readable label that provides a more descriptive name for the class. Annotations have no effect on the logical aspects of an ontology — that is, for the purposes of the OWL 2 semantics, annotations are treated as not being present. Instead, the use of annotations is left to the applications that use OWL 2. For example, a graphical user interface might choose to visualize a class using one of its labels.

Finally, OWL 2 provides basic support for ontology modularization. In particular, an OWL 2 ontology O can import another OWL 2 ontology O' and thus gain access to all entities, expressions, and axioms in O'.

This document defines the structural specification of OWL 2, the functional syntax for OWL 2, the behavior of datatype maps, and OWL 2 DL. Only the parts of the document related to these three purposes are normative. The examples in this document are informative and any part of the document that is specifically identified as informative is not normative. Further, the informal descriptions of the semantics of OWL 2 constructs in this document are informative; the Direct Semantics [*OWL* 2 *Direct Semantics*] and the RDF-Based [*OWL* 2 *RDF-Based Semantics*] are precisely specified in separate documents.

The italicized keywords *must, must not, should, should not,* and *may* are used to specify normative features of OWL 2 documents and tools, and are interpreted as specified in RFC 2119 [*RFC 2119*].

2 Preliminary Definitions

This section presents certain preliminary definitions that are used in the rest of this document.

2.1 Structural Specification

The structural specification of OWL 2 consists of all the figures in this document and the notion of structural equivalence given below. It is used throughout this document to precisely specify the structure of OWL 2 ontologies and the observable behavior of OWL 2 tools. An OWL 2 tool *may* base its APIs and/or internal storage model on the structural specification; however, it *may* also choose a completely different approach as long as its observable behavior conforms to the one specified in this document.

The structural specification is defined using the Unified Modeling Language (UML) [*UML*], and the notation used is compatible with the Meta-Object Facility (MOF) [*MOF*]. This document uses only a very simple form of UML class diagrams that are expected to be easily understandable by readers familiar with the basic concepts of object-oriented systems. The following list summarizes the UML notation used in this document.

- The names of the UML classes from the structural specification are written in bold font.
- The names of abstract UML classes (i.e., UML classes that are not intended to be instantiated) are written in bold and italic font.
- Instances of the UML classes of the structural specification are connected by associations, many of which are of the one-to-many type. Associations whose name is preceded by / are *derived* — that is, their value is determined based on the value of other associations and attributes. Whether the objects participating in associations are ordered and whether repetitions are allowed is made clear by the following standard UML conventions:
 - By default, all associations are sets; that is, the objects in them are unordered and repetitions are disallowed.
 - The { ordered, nonunique } attribute is placed next to the association ends that are ordered and in which repetitions are allowed. Such associations have the semantics of lists.

The narrative in this document often refers to various parts of the structural specification. These references are mainly intended to be informal, but they can often be interpreted as statements about the instances of the UML classes from the structural specification. When precision is required, such statements are captured

using the functional-style syntax, which is defined in <u>Section 3.7</u> and other relevant parts of this document. In order to avoid confusion, the term "UML class" is used to refer to elements of the structural specification of OWL 2, whereas the term "class" is used to refer to OWL 2 classes (see <u>Section 5.1</u>).

Example:

The sentence "The individual I is an instance of the class C" can be understood as a statement that I is an instance of the UML class **Individual**, C is an instance of the UML class **Class**, and there is an instance of the UML class **ClassAssertion** that connects I with C. This statement can be captured precisely using the structural specification as ClassAssertion (C I).

Objects o_1 and o_2 from the structural specification are *structurally equivalent* if the following conditions hold:

- If o₁ and o₂ are atomic values, such as strings or integers, they are structurally equivalent if they are equal according to the notion of equality of the respective UML type.
- If o₁ and o₂ are unordered associations without repetitions, they are structurally equivalent if each element of o₁ is structurally equivalent to some element of o₂ and vice versa.
- If o1 and o2 are ordered associations with repetitions, they are structurally equivalent if they contain the same number of elements and each element of o1 is structurally equivalent to the element of o2 with the same index.
- If *o*₁ and *o*₂ are instances of UML classes from the structural specification, they are structurally equivalent if
 - both *o*₁ and *o*₂ are instances of the same UML class, and
 - each association of *o*¹ is structurally equivalent to the corresponding association of *o*² and vice versa.

The notion of structural equivalence is used throughout this specification to define various conditions on the structure of OWL 2 ontologies. Note that this is a syntactic, rather than a semantic notion — that is, it compares structures, rather than their meaning under a formal semantics.

Example:
The class expression
ObjectUnionOf(a:Person a:Animal)
is structurally equivalent to the class expression
ObjectUnionOf(a:Animal a:Person)

because the order of the elements in an unordered association is not important. In contrast, the class expression

```
ObjectUnionOf( a:Person ObjectComplementOf( a:Person )
)
```

is not structurally equivalent to owl: Thing even though the two expressions are semantically equivalent.

.....

Sets written in one of the exchange syntaxes (e.g., XML or RDF/XML) are not necessarily expected to be duplicate free. Duplicates should be eliminated when ontology documents written in such syntaxes are converted into instances of the UML classes of the structural specification.

Example:

An ontology written in functional-style syntax can contain the following class expression:

```
ObjectUnionOf( a:Person a:Animal a:Animal )
```

During parsing, this expression should be "flattened" to the following expression:

ObjectUnionOf(a:Person a:Animal)

2.2 BNF Notation

Grammars in this document are written using the BNF notation, summarized in Table 1.

Construct Syntax		Example	
terminal symbols	enclosed in single quotes	'PropertyRange'	
a set of terminal symbols described in English	italic	a finite sequence of characters matching the PNAME_LN production of [SPARQL]	
nonterminal symbols	boldface	ClassExpression	
zero or more	curly braces	{ ClassExpression }	
zero or one	square brackets	[ClassExpression]	
alternative	vertical bar	Assertion Declaration	

Table 1. The BNF Notation

The following characters are called *delimiters*:

- = (U+3D)
- ((U+28)
-) (U+29)
- < (U+3C)
- > (U+3E)
- @ (U+40)
- ^ (U+5E)

Whitespace is a maximal sequence of space (U+20), horizontal tab (U+9), line feed (U+A), and carriage return (U+D) characters not occurring within a pair of " (U+22) characters. A *comment* is a maximal sequence of characters that starts with the # (U+23) character not enclosed in a pair of < (U+3C) and > (U+3E) characters, and that contains neither a line feed (U+A) nor a carriage return (U+D) character. Whitespace and comments cannot occur within terminal symbols. Whitespace and comments can occur between any two terminal symbols, and all whitespace *must* be ignored. Whitespace *must* be introduced between a pair of terminal symbols if the first symbol does not end and the second symbol does not start with a delimiter.

2.3 Integers, Characters, Strings, Language Tags, and Node IDs

Nonnegative integers are defined as usual.

```
nonNegativeInteger := a nonempty finite sequence of digits
between 0 and 9
```

!

Characters and strings are defined in the same way as in [*RDF:PLAINLITERAL*]. A *character* is an atomic unit of communication. The structure of characters is not further specified in this document, other than to note that each character has a Universal Character Set (UCS) code point [*ISO/IEC 10646*] (or, equivalently, a Unicode code point [*UNICODE*]). Each character *must* match the <u>Char</u> production from XML [*XML*]. Code points are written as U+ followed by the hexadecimal value of the code point. A *string* is a finite sequence of characters, and the *length* of a string is the number of characters in it. Two strings are identical if and only if they contain exactly the same characters in exactly the same sequence. Strings are written by enclosing them in double quotes (U+22) and using a subset of the N-triples escaping mechanism [*RDF Test Cases*] to encode strings containing quotes. Note that the definition below allows a string to span several lines of a document.

quotedString := a finite sequence of characters in which " (U+22) and $\setminus (U+5C)$ occur only in pairs of the form \setminus "

(U+5C, U+22) and $\backslash \backslash$ (U+5C, U+5C), enclosed in a pair of " (U+22) characters

Language tags are used to identify the language in which a string has been written. They are defined in the same way as in [*RDF:PLAINLITERAL*], which follows [*BCP* <u>47</u>]. Language tags are written by prepending them with the @ (U+40) character.

_____J

1

languageTag := Q (U+40) followed a nonempty sequence of characters matching the langtag production from [BCP 47]

Node IDs are used to identify anonymous individuals (aka *blank nodes* in RDF [*RDF Concepts*]).

nodelD := a finite sequence of characters matching the
BLANK NODE LABEL production of [SPARQL]

2.4 IRIs

Ontologies and their elements are identified using Internationalized Resource Identifiers (IRIs) [*RFC3987*]; thus, OWL 2 extends OWL 1, which uses Uniform Resource Identifiers (URIs). Each IRI *must* be absolute (i.e., not relative). In the structural specification, IRIs are represented by the **IRI** UML class. Two IRIs are structurally equivalent if and only if their string representations are identical.

IRIs can be written as full IRIs by enclosing them in a pair of < (U+3C) and > (U+3E) characters. These characters are not part of the IRI, but are used for quotation purposes to identify an IRI as a full IRI.

Alternatively, IRIs can be abbreviated as in SPARQL [*SPARQL*]. To this end, one can *declare* a *prefix name pn:* — that is, a possibly empty string followed by the : (U+3A) character — by associating it with a *prefix IRI PI*; then, an IRI *I* whose string representation consists of *PI* followed by the remaining characters *rc* can be abbreviated as *pn:rc*. By a slight abuse of terminology, a prefix name is often used to refer to the prefix IRI that is associated with the prefix name, and phrases such as "an IRI whose string representation starts with the prefix IRI associated with the prefix name *pn:*" are typically shortened to less verbose phrases such as "an IRI with prefix *pn:*".

If a concrete syntax uses this IRI abbreviation mechanism, it *should* provide a suitable mechanism for declaring prefix names. Furthermore, abbreviated IRIs are not represented in the structural specification of OWL 2, and OWL 2

implementations *must* exhibit the same observable behavior as if all abbreviated IRIs were expanded into full IRIs during parsing. Concrete syntaxes such as the RDF/XML Syntax [*RDF Syntax*] allow IRIs to be abbreviated in relation to the IRI of the document they are contained in. If used, such mechanisms are independent from the above described abbreviation mechanism. The abbreviated IRIs have the syntactic form of qualified names from the XML Namespaces specification [*XML Namespaces*]; therefore, it is common to refer to *PI* as a *namespace* and *rc* as a *local name*. This abbreviation mechanism, however, is independent from XML namespaces and can be understood as a simple macro mechanism that expands prefix names with the associated IRIs.

```
fullIRI := an IRI as defined in [RFC3987], enclosed in a pair
of < (U+3C) and > (U+3E) characters
prefixName := a finite sequence of characters matching the as
PNAME_NS production of [SPARQL]
abbreviatedIRI := a finite sequence of characters matching the
PNAME_LN production of [SPARQL]
IRI := fullIRI | abbreviatedIRI
```

Table 2 declares the prefix names that are commonly used throughout this specification.

Prefix name	Prefix IRI		
rdf:	<pre><http: 02="" 1999="" 22-rdf-syntax-ns#="" www.w3.org=""></http:></pre>		
rdfs:	<http: 01="" 2000="" rdf-schema#="" www.w3.org=""></http:>		
xsd:	<http: 2001="" www.w3.org="" xmlschema#=""></http:>		
owl: ">>			

Table 2. Declarations of the Standard Prefix Names

IRIs with prefixes *rdf:*, *rdfs:*, *xsd:*, and *owl:* constitute the *reserved vocabulary* of OWL 2. As described in the following sections, the IRIs from the reserved vocabulary that are listed in Table 3 have special treatment in OWL 2.

Table 3. Reserved Vocabulary of OWL 2 with Special Treatment

	· · ·		
owl:bottomDataProperty	owl:bottomObjectProperty	owl:deprecated	0
owl:priorVersion	owl:rational	owl:real	01
owl:topDataProperty	owl:topObjectProperty	rdf:langRange	rc
rdfs:comment	rdfs:isDefinedBy	rdfs:label	rc
xsd:anyURI	xsd:base64Binary	xsd:boolean	x
xsd:dateTimeStamp	xsd:decimal	xsd:double	x
xsd:int	xsd:integer	xsd:language	x
xsd:maxExclusive	xsd:maxInclusive	xsd:maxLength	x:
xsd:minLength	xsd:Name	xsd:NCName	x:
	owl:priorVersion owl:topDataProperty rdfs:comment xsd:anyURI xsd:dateTimeStamp xsd:int xsd:maxExclusive	owl:priorVersionowl:rationalowl:topDataPropertyowl:topObjectPropertyrdfs:commentrdfs:isDefinedByxsd:anyURIxsd:base64Binaryxsd:dateTimeStampxsd:decimalxsd:intxsd:integerxsd:maxExclusivexsd:maxInclusive	owl:topDataPropertyowl:topObjectPropertyrdf:langRangerdfs:commentrdfs:isDefinedByrdfs:labelxsd:anyURIxsd:base64Binaryxsd:booleanxsd:dateTimeStampxsd:decimalxsd:doublexsd:intxsd:integerxsd:languagexsd:maxExclusivexsd:maxInclusivexsd:maxLength

xsd:NMTOKEN	xsd:nonNegativeInteger xsd:nonPositiveInteger		xsd:normalizedString xs	
xsd:positiveInteger	xsd:short	xsd:string	xsd:token	xs
xsd:unsignedInt	xsd:unsignedLong	xsd:unsignedShort		

3 Ontologies

An OWL 2 *ontology* is an instance O of the **Ontology** UML class from the structural specification of OWL 2 shown in Figure 1 that satisfies certain conditions given below. The main component of an OWL 2 ontology is its set of axioms, the structure of which is described in more detail in <u>Section 9</u>. Because the association between an ontology and its axioms is a set, an ontology cannot contain two axioms that are structurally equivalent. Apart from axioms, ontologies can also contain ontology annotations (as described in more detail in <u>Section 3.5</u>), and they can also import other ontologies (as described in <u>Section 3.4</u>).

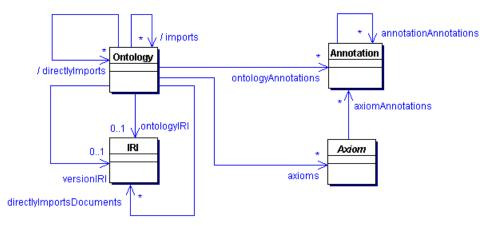


Figure 1. The Structure of OWL 2 Ontologies

The following list summarizes all the conditions that *O* is required to satisfy to be an OWL 2 ontology.

- O must satisfy the restrictions on the presence of the ontology IRI and version IRI from <u>Section 3.1</u>.
- Each **DataIntersectionOf** and **DataUnionOf** in *O must* satisfy the restrictions from <u>Section 7.1</u> and <u>Section 7.2</u>, respectively.
- Each **DataSomeValuesFrom** and **DataAllValuesFrom** class expression in *O must* satisfy the restrictions from <u>Section 8.4.1</u> and <u>Section 8.4.2</u>, respectively.
- Each **DataPropertyRange** axiom in *O must* satisfy the restriction from <u>Section 9.3.5</u>.
- Each **DatatypeDefinition** axiom in *O must* satisfy the restrictions from <u>Section 9.4</u>.
- Each HasKey axiom in O must satisfy the restriction from Section 9.5.
- Each O' directly imported into O must satisfy all of these restrictions as well.

The following list summarizes all the conditions that an OWL 2 ontology O is required to satisfy to be an OWL 2 DL ontology.

- The ontology IRI and the version IRI (if present) of *O must* satisfy the restrictions on usage of the reserved vocabulary from <u>Section 3.1</u>.
- Each datatype and each literal in *O must* satisfy the restrictions from <u>Section 5.2</u> and <u>Section 5.7</u>, respectively.
- Each entity in O must have an IRI satisfying the restrictions on the usage of the reserved vocabulary from Sections <u>5.1–5.6</u>.
- *O must* satisfy the typing constraints from <u>Section 5.8.1</u>.
- Each DatatypeRestriction in O must satisfy the restriction on the usage of constraining facets from <u>Section 7.5</u>, respectively.
- O must satisfy the global restriction from <u>Section 11</u>.
- Each O' directly imported into O *must* satisfy all of these restrictions as well.

An instance O of the **Ontology** UML class *may* have consistent declarations as specified in <u>Section 5.8.2</u>; however, this is not strictly necessary to make O an OWL 2 ontology.

3.1 Ontology IRI and Version IRI

Each ontology *may* have an *ontology IRI*, which is used to identify an ontology. If an ontology has an ontology IRI, the ontology *may* additionally have a *version IRI*, which is used to identify the version of the ontology. The version IRI *may* be, but need not be, equal to the ontology IRI. An ontology without an ontology IRI *must not* contain a version IRI.

IRIs from the reserved vocabulary *must not* be used as an ontology IRI or a version IRI of an OWL 2 DL ontology.

The following list provides conventions for choosing ontology IRIs and version IRIs in OWL 2 ontologies. This specification provides no mechanism for enforcing these constraints across the entire Web; however, OWL 2 tools *should* use them to detect problems in ontologies they process.

- If an ontology has an ontology IRI but no version IRI, then a different ontology with the same ontology IRI but no version IRI *should not* exist.
- If an ontology has both an ontology IRI and a version IRI, then a different ontology with the same ontology IRI and the same version IRI should not exist.
- All other combinations of the ontology IRI and version IRI are not required to be unique. Thus, two different ontologies *may* have no ontology IRI and no version IRI; similarly, an ontology containing only an ontology IRI *may* coexist with another ontology with the same ontology IRI and some other version IRI.

The ontology IRI and the version IRI together identify a particular version from an *ontology series* — the set of all the versions of a particular ontology identified using a common ontology IRI. In each ontology series, exactly one ontology version is regarded as the *current* one. Structurally, a version of a particular ontology is an instance of the **Ontology** UML class from the structural specification. Ontology series are not represented explicitly in the structural specification of OWL 2: they exist only as a side effect of the naming conventions described in this and the following sections.

3.2 Ontology Documents

An OWL 2 ontology is an abstract notion defined in terms of the structural specification. Each ontology is associated with an *ontology document*, which physically contains the ontology stored in a particular way. The name "ontology document" reflects the expectation that a large number of ontologies will be stored in physical text documents written in one of the syntaxes of OWL 2. OWL 2 tools, however, are free to devise other types of ontology documents — that is, to introduce other ways of physically storing ontologies.

Ontology documents are not represented in the structural specification of OWL 2, and the specification of OWL 2 makes only the following two assumptions about their nature:

- Each ontology document can be accessed via an IRI by means of an appropriate protocol.
- Each ontology document can be converted in some well-defined way into an ontology (i.e., into an instance of the **Ontology** UML class from the structural specification).

Example:

An OWL 2 tool might publish an ontology as a text document written in the functional-style syntax (see <u>Section 3.7</u>) and accessible via the IRI *<http://www.example.com/ontology>*. An OWL 2 tool could also devise a scheme for storing OWL 2 ontologies in a relational database. In such a case, each subset of the database representing the information about one ontology corresponds to one ontology document. To provide a mechanism for accessing these ontology documents, the OWL 2 tool should identify different database subsets with distinct IRIs.

The ontology document of an ontology *O should* be accessible via the IRIs determined by the following rules:

- If O does not contain an ontology IRI (and, consequently, it does not contain a version IRI either), then the ontology document of O may be accessible via any IRI.
- If O contains an ontology IRI OI but no version IRI, then the ontology document of O should be accessible via the IRI OI.

• If O contains an ontology IRI OI and a version IRI VI, then the ontology document of O should be accessible via the IRI VI; furthermore, if O is the current version of the ontology series with the IRI OI, then the ontology document of O should also be accessible via the IRI OI.

Thus, the document containing the current version of an ontology series with some IRI *OI should* be accessible via *OI*. To access a particular version of *OI*, one needs to know that version's version IRI *VI*; the ontology document of the version *should* then be accessible via *VI*.

Example:

An ontology document of an ontology that contains an ontology IRI <http://www.example.com/my> but no version IRI should be accessible via the IRI <http://www.example.com/my>. In contrast, an ontology document of an ontology that contains an ontology IRI <http://www.example.com/my> and a version IRI <http://www.example.com/my/2.0> should be accessible via the IRI <http://www.example.com/my/2.0>. In both cases, the ontology document should be accessible via the respective IRIs using the HTTP protocol.

OWL 2 tools will often need to implement functionality such as caching or off-line processing, where ontology documents may be stored at addresses different from the ones dictated by their ontology IRIs and version IRIs. OWL 2 tools *may* implement a *redirection* mechanism: when a tool is used to access an ontology document at IRI *I*, the tool *may* redirect *I* to a different IRI *DI* and access the ontology document via *DI* instead. The result of accessing the ontology document via *DI* must be the same as if the ontology were accessed via *I*. Furthermore, once the ontology document is converted into an ontology, the ontology *should* satisfy the three conditions from the beginning of this section in the same way as if it the ontology document were accessed via *I*. No particular redirection mechanism is specified — this is assumed to be implementation dependent.

Example:

To enable off-line processing, an ontology document that — according to the above rules — should be accessible via *<http://www.example.com/my>* might be stored in a file accessible via *<file:///usr/local/ontologies/example.owl>*. To access this ontology document, an OWL 2 tool might redirect the IRI *<http://www.example.com/my>* and actually access the ontology document via *<file:///usr/local/ontologies/example.owl>*. The ontology document via *<file:///usr/local/ontologies/example.owl>*. The ontology document should satisfy the usual accessibility constraints: if the ontology contains only the ontology IRI, then the ontology IRI should be equal to *<http://www.example.com/my>*, and if the ontology contains both the ontology IRI and the version IRI, then one of them should be equal to *<http://www.example.com/my>*.

3.3 Versioning of OWL 2 Ontologies

The conventions from <u>Section 3.2</u> provide a simple mechanism for versioning OWL 2 ontologies. An ontology series is identified using an ontology IRI, and each version in the series is assigned a different version IRI. The ontology document of the ontology representing the current version of the series *should* be accessible via the ontology IRI and, if present, via its version IRI as well; the ontology documents of the previous versions *should* be accessible solely via their respective version IRIs. When a new version O in the ontology series is created, the ontology document of *O should* replace the one accessible via the ontology IRI (and it *should* also be accessible via its version IRI).

Example:

The ontology document containing the current version of an ontology series might be accessible via the IRI *<http://www.example.com/my>*, as well as via the version-specific IRI *<http://www.example.com/my/2.0>*. When a new version is created, the ontology document of the previous version should remain accessible via *<http://www.example.com/my/2.0>*; the ontology document of the new version, called, say, *<http://www.example.com/my/3.0>*, should be made accessible via both *<http://www.example.com/my>* and *<http://www.example.com/my>*.

3.4 Imports

An OWL 2 ontology can import other ontologies in order to gain access to their entities, expressions, and axioms, thus providing the basic facility for ontology modularization.

Example:

Assume that one wants to describe research projects about diseases. Managing information about the projects and the diseases in the same ontology might be cumbersome. Therefore, one might create a separate ontology *O* about diseases and a separate ontology *O'* about projects. The ontology *O'* would import *O* in order to gain access to the classes representing diseases; this allows one to use the diseases from *O* when writing the axioms of *O'*.

From a physical point of view, an ontology contains a set of IRIs, shown in Figure 1 as the **directlyImportsDocuments** association; these IRIs identify the ontology documents of the directly imported ontologies as specified in <u>Section 3.2</u>. The logical *directly imports* relation between ontologies, shown in Figure 1 as the **directlyImports** association, is obtained by accessing the directly imported ontology documents and converting them into OWL 2 ontologies. The logical *imports* relation

between ontologies, shown in Figure 1 as the **imports** association, is the transitive closure of directly imports. In Figure 1, associations **directlyImports** and **imports** are shown as derived associations, since their values are derived from the value of the **directlyImportsDocuments** association. Ontology documents usually store the **directlyImportsDocuments** association. In contrast, the **directlyImports** and **imports** and **imports** associations are typically not stored in ontology documents, but are determined during parsing as specified in <u>Section 3.6</u>.

Example:

The following ontology document contains an ontology that directly imports an ontology contained in the ontology document accessible via the IRI <<u>http://www.example.com/my/2.0></u>.

Ontology(<http://www.example.com/importing-ontology>
 Import(<http://www.example.com/my/2.0>)

••••)

The IRIs identifying the ontology documents of the directly imported ontologies can be redirected as described in <u>Section 3.2</u>. For example, in order to access the above mentioned ontology document from a local cache, the IRI <<u>http://www.example.com/my/2.0></u> might be redirected to <<u>file:///usr/local/</u> ontologies/imported.v20.owl>. Note that this can be done without changing the ontology document of the importing ontology.

The *import closure* of an ontology O is a set containing O and all the ontologies that O imports. The import closure of O should not contain ontologies O_1 and O_2 such that

- O₁ and O₂ are different ontology versions from the same ontology series, or
- O₁ contains an ontology annotation *owl:incompatibleWith* with the value equal to either the ontology IRI or the version IRI of O₂.

The *axiom closure* of an ontology *O* is the smallest set that contains all the axioms from each ontology *O'* in the import closure of *O* with all anonymous individuals *standardized apart* — that is, the anonymous individuals from different ontologies in the import closure of *O* are treated as being different; see <u>Section 5.6.2</u> for further details.

3.5 Ontology Annotations

An OWL 2 ontology contains a set of annotations. These can be used to associate information with an ontology — for example the ontology creator's name. As

discussed in more detail in <u>Section 10</u>, each annotation consists of an annotation property and an annotation value, and the latter can be a literal, an IRI, or an anonymous individual.

```
ontologyAnnotations := { Annotation }
```

OWL 2 provides several built-in annotation properties for ontology annotations. The usage of these annotation properties on entities other than ontologies is discouraged.

- The *owl:priorVersion* annotation property specifies the IRI of a prior version of the containing ontology.
- The owl:backwardCompatibleWith annotation property specifies the IRI of a prior version of the containing ontology that is compatible with the current version of the containing ontology.
- The owl:incompatibleWith annotation property specifies the IRI of a prior version of the containing ontology that is incompatible with the current version of the containing ontology.

3.6 Canonical Parsing of OWL 2 Ontologies

Many OWL 2 tools need to support *ontology parsing* — the process of converting an ontology document written in a particular syntax into an OWL 2 ontology. Depending on the syntax used, the ontology parser may need to know which IRIs are used in the ontology as entities of which type. This typing information is extracted from declarations — axioms that associate IRIs with entity types. Please refer to <u>Section 5.8</u> for more information about declarations.

Example:

An ontology parser for the ontology documents written in the RDF syntax might encounter the following triples:

```
a:Father rdfs:subClassOf _:x .
_:x owl:someValuesFrom a:Child .
_:x owl:onProperty a:parentOf.
```

From this axiom alone, it is not clear whether *a:parentOf* is an object or a data property, and whether *a:Child* is a class or a datatype. In order to disambiguate the types of these IRIs, the parser needs to look at the declarations in the ontology document being parsed, as well as those in the directly or indirectly imported ontology documents.

In OWL 2 there is no requirement for a declaration of an entity to physically precede the entity's usage in ontology documents; furthermore, declarations for entities can be placed in imported ontology documents and imports are allowed to be cyclic. In order to precisely define the result of ontology parsing, this specification defines the notion of *canonical parsing*. An OWL 2 parser *may* implement parsing in any way it chooses, as long as it produces a result that is structurally equivalent to the result of canonical parsing.

An OWL 2 ontology corresponding to an ontology document D_{GI} accessible via a given IRI *GI* can be obtained using the following *canonical parsing* process. All steps of this process *must* be successfully completed.

- **CP 1** Make *AllDoc* and *Processed* equal to the empty set, and make *ToProcess* equal to the set containing only the IRI *GI*.
- **CP 2** While *ToProcess* is not empty, remove an arbitrary IRI *I* from it and, if *I* is not contained in *Processed*, perform the following steps:
- **CP 2.1** Retrieve the ontology document D_l from *l* as specified in <u>Section</u> <u>3.2</u>.
- **CP 2.2** Using the rules of the relevant syntax, analyze D_I and compute the set $Decl(D_I)$ of declarations explicitly present in D_I and the set $Imp(D_I)$ of IRIs of ontology documents directly imported in D_I .
- **CP 2.3** Add *D_I* to *AllDoc*, add *I* to *Processed*, and add each IRI from *Imp*(*D_I*) to *ToProcess*.
- **CP 3** For each ontology document *D* in *AllDoc*, perform the following steps:
- **CP 3.1** Compute the set *AllDecl(D)* as the union of the set *Decl(D)*, the sets *Decl(D')* for each ontology document *D'* that is (directly or indirectly) imported into *D*, and the set of all declarations listed in Table 5. For an OWL 2 DL ontology, the set *AllDecl(D)* must satisfy the typing constraints from <u>Section 5.8.1</u>.
- **CP 3.2** Create an instance *O_D* of the **Ontology** UML class from the structural specification.
- **CP 3.3** Using the rules of the relevant syntax, analyze *D* and populate *O_D* by instantiating appropriate classes from the structural specification. Use the declarations in *AllDecl(D)* to disambiguate IRIs if needed; it *must* be possible to disambiguate all IRIs.
- **CP 4** For each pair of ontology documents *DS* and *DT* in *AllDoc* such that the latter is directly imported into the former, add *O_{DT}* to the **directlyImports** association of *O_{DS}*.
- **CP 5** For each ontology document D in *AllDoc*, set the **imports** association of O_D to the transitive closure of the **directlyImports** association of O_D .
- **CP 6** For each ontology document *D* in *AllDoc*, ensure that *O_D* is an OWL 2 ontology that is, *O_D must* satisfy all the restrictions listed in <u>Section</u> 3.

It is important to understand that canonical parsing merely defines the result of the parsing process, and that an implementation of OWL 2 *may* optimize this process in numerous ways. In order to enable efficient parsing, OWL 2 implementations are encouraged to write ontologies into documents by placing all IRI declarations before the axioms that use these IRIs; however, this is not required for conformance.

3.7 Functional-Style Syntax

A *functional-style syntax ontology document* is a sequence of Unicode characters [*UNICODE*] accessible via some IRI by means of the standard protocols such that its text matches the **ontologyDocument** production of the grammar defined in this specification document, and it can be converted into an ontology by means of the canonical parsing process described in <u>Section 3.6</u> and other parts of this specification document. A functional-style syntax ontology document *should* use the UTF-8 encoding [*RFC 3629*].

```
ontologyDocument := { prefixDeclaration } Ontology
prefixDeclaration := 'Prefix' '(' prefixName '=' fullIRI ')'
Ontology :=
    'Ontology' '(' [ ontologyIRI [ versionIRI ] ]
        directlyImportsDocuments
        ontologyAnnotations
        axioms
    ')'
ontologyIRI := IRI
versionIRI := IRI
directlyImportsDocuments := { 'Import' '(' IRI ')' }
axioms := { Axiom }
```

Each part of the ontology document matching the **prefixDeclaration** production declares a prefix name and associates it with a prefix IRI. An ontology document *must* contain at most one such declaration per prefix name, and it *must not* declare a prefix name listed in Table 2. Prefix declarations are used during parsing to expand abbreviated IRIs in the ontology document — that is, parts of the ontology document matching the **abbreviatedIRI** production — into full IRIs. This is done as follows:

- The abbreviated IRI is split into a prefix name *pn:* the part up to and including the : (U+3A) character and the remaining part *rp* following the : (U+3A) character.
- If *pn:* is not one of the standard prefix names listed in Table 2, then the prefix declarations of the ontology document being parsed *must* contain a declaration for *pn:* associating it with a prefix IRI *Pl.*
- The resulting full IRI is obtained by concatenating the string representation of *PI* with *rp*. The resulting IRI *must* be a valid IRI.

Example:

The following is a functional-style syntax ontology document containing an ontology with the ontology IRI *<http://www.example.com/ontology1>*. The IRI *<http://www.example.com/ontology1**> is associated with the prefix name : (that is, the prefix name consisting only of a colon character); this prefix is often called "empty" or "default". This ontology imports an ontology whose ontology document should be accessed via *<http://www.example.com/ontology2>*, and it contains an ontology annotation providing a label for the ontology and a single subclass axiom. The abbreviated IRI *:Child* is expanded into the full IRI *<http://www.example.com/ontology1*#Child> during parsing. The prefix name *owl:* occurs in Table 2 and therefore does not need to be explicitly declared in the ontology document.

```
Prefix(:=<http://www.example.com/ontology1#>)
Ontology( <http://www.example.com/ontology1>
    Import( <http://www.example.com/ontology2> )
    Annotation( rdfs:label "An example" )
```

SubClassOf(:Child owl:Thing)

4 Datatype Maps

)

OWL 2 ontologies can refer to data values such as strings or integers. Each kind of such values is called a *datatype*. Datatypes can be used in OWL 2 ontologies as described in <u>Section 5.2</u>. Each datatype is identified by an IRI and is defined by the following components:

- The *value space* is the set of values of the datatype. Elements of the value space are called *data values*.
- The *lexical space* is a set of strings that can be used to refer to data values. Each member of the lexical space is called a *lexical form*, and it is mapped to a particular data value.
- The *facet space* is a set of pairs of the form (*F*, *v*) where *F* is an IRI called a *constraining facet*, and *v* is an arbitrary data value called the *constraining value*. Each such pair is mapped to a subset of the value space of the datatype.

A set of datatypes supported by a reasoner is called a *datatype map*. This is not a syntactic construct — that is, it is not used directly to construct OWL 2 ontologies in a way that, say, classes and datatypes are. Because of that, a datatype map is not represented in the structural specification of OWL 2.

The rest of this section defines a particular datatype map called the *OWL 2 datatype map*, which lists the datatypes that can be used in OWL 2 ontologies. Most datatypes are taken from the set of XML Schema Datatypes, version 1.1

[XML Schema Datatypes] (but see Section 2.3 in OWL 2 Conformance [OWL 2 Conformance]), the RDF specification [RDF Concepts], or the specification for plain literals [RDF:PLAINLITERAL]. The normative definitions of these datatypes are provided by the respective specifications, and this document merely provides guidance on how to interpret these definitions properly in the context of OWL 2. For all these datatypes, this section lists the normative constraining facets that OWL 2 implementations must support. This section also contains the complete normative definitions of the datatypes owl:real and owl:rational, as these datatypes have not been taken from other specifications.

4.1 Real Numbers, Decimal Numbers, and Integers

The OWL 2 datatype map provides the following datatypes for the representation of real numbers, decimal numbers, and integers:

- owl:real
- owl:rational
- xsd:decimal
- xsd:integer
- xsd:nonNegativeInteger
- xsd:nonPositiveInteger
- xsd:positiveInteger
- xsd:negativeInteger
- xsd:long
- xsd:int
- xsd:short
- xsd:byte
- xsd:unsignedLong
- xsd:unsignedInt
- xsd:unsignedShort
- xsd:unsignedByte

For each datatype from the above list that is identified by an IRI with the *xsd:* prefix, the definitions of the value space, the lexical space, and the facet space are provided by XML Schema [XML Schema Datatypes]; furthermore, the normative constraining facets for the datatype are *xsd:minInclusive, xsd:maxInclusive, xsd:minExclusive,* and *xsd:maxExclusive.* An OWL 2 implementation *may* support all lexical forms of these datatypes; however, it *must* support at least the lexical forms listed in Section 5.4 of XML Schema Datatypes [XML Schema Datatypes], which can be mapped to the primitive values commonly found in modern implementation platforms.

The datatypes owl:real and owl:rational are defined as follows.

Value Spaces.

• The value space of *owl:real* is the set of all real numbers.

- W3C Recommendation
- The value space of *owl:rational* is the set of all rational numbers. It is a subset of the value space of *owl:real*, and it contains the value space of *xsd:decimal* (and thus of all *xsd:* numeric datatypes listed above as well).

Lexical Spaces.

- The owl:real datatype does not directly provide any lexical forms.
- The *owl:rational* datatype supports lexical forms defined by the following grammar (whitespace within the grammar *must* be ignored and *must not* be included in the lexical forms of *owl:rational*, and single quotes are used to introduce terminal symbols):

numerator '/' denominator

Here, numerator is an integer with the syntax as specified for the *xsd:integer* datatype, and denominator is a positive, nonzero integer with the syntax as specified for the *xsd:integer* datatype, not containing the plus sign. Each such lexical form of *owl:rational* is mapped to the rational number obtained by dividing the value of numerator by the value of denominator. An OWL 2 implementation *may* support all such lexical forms; however, it *must* support at least the lexical forms where the numerator and the denominator are in the value space of *xsd:long*.

Facet Spaces. The facet spaces of *owl:real* and *owl:rational* are defined in Table 4.

Each pair of the form	is mapped to		
(<i>xsd:minInclusive</i> , <i>v</i>) where <i>v</i> is from the value space of <i>owl:real</i>	the set of all numbers x from the value space of DT such that $x = v$ or $x > v$		
(<i>xsd:maxInclusive</i> , <i>v</i>) where <i>v</i> is from the value space of <i>owl:real</i>	the set of all numbers x from the value space of DT such that $x = v$ or $x < v$		
(<i>xsd:minExclusive</i> , <i>v</i>) where <i>v</i> is from the value space of <i>owl:real</i>	the set of all numbers x from the value space of DT such that $x > v$		
(<i>xsd:maxExclusive</i> , <i>v</i>) where <i>v</i> is from the value space of <i>owl:real</i>	the set of all numbers x from the value space of DT such that $x < v$		
Note. DT is either owl:real or owl:rational.			

Table 4. The Facet Spaces of owl:real and owl:rational

4.2 Floating-Point Numbers

The OWL 2 datatype map supports the following datatypes for the representation of floating-point numbers:

- xsd:double
- xsd:float

As specified in XML Schema [XML Schema Datatypes], the value spaces of *xsd:double*, *xsd:float*, and *xsd:decimal* are pairwise disjoint. In accordance with this principle, the value space of *owl:real* is defined as being disjoint with the value spaces of *xsd:double* and *xsd:float* as well. The normative constraining facets for these datatypes are *xsd:minInclusive*, *xsd:maxInclusive*, *xsd:minExclusive*, and *xsd:maxExclusive*.

Example:

Although floating-point values are numbers, they are not contained in the value space of *owl:real*. Thus, the value spaces of *xsd:double* and *xsd:float* can be understood as containing "fresh copies" of the appropriate subsets of the value space of *owl:real*. To understand how this impacts the consequences of OWL 2 ontologies, consider the following example.

DataPropertyRange(<i>a:hasAge xsd:integer</i>)	The range of the a:hasAge property is xsd:integer.
DataPropertyAssertion(<i>a:hasAge a:Meg</i>	Meg is seventeen years old.
"17"^^xsd:double)	

The first axiom states that all values of the *a:hasAge* property must be in the value space of *xsd:integer*, but the second axiom provides a value for *a:hasAge* that is equal to the floating-point number 17. Since floating-point numbers are not contained in the value space of *xsd:integer*, the mentioned ontology is inconsistent.

Example:

According to XML Schema, the value spaces of *xsd:double* and *xsd:float* contain positive and negative zeros. These two objects are equal, but not identical. To understand this distinction, consider the following example ontology:

```
DataPropertyAssertion(
  a:numberOfChildren a:Meg
  "+0"^^xsd:float )
DataPropertyAssertion(
  a:numberOfChildren a:Meg
  "-0"^^xsd:float )
```

```
FunctionalDataProperty(
a:numberOfChildren )
```

The value of *a:numberOfChildren* for *a:Meg* is +0. The value of *a:numberOfChildren* for *a:Meg* is -0. An individual can have at most one value for *a:numberOfChildren*.

The last axiom states that no individual should have more than one distinct value for *a:numberOfChildren*. Since positive and negative zero are not identical, the first two axioms violate the restriction of the last axiom, which makes the

ontology inconsistent. In other words, equality of values from the value space of *xsd:double* and *xsd:float* has no effect on the semantics of cardinality restrictions of OWL 2; in fact, equality is used only in the definition of facets.

Example:

According to XML Schema, the semantics of facets is defined with respect to equality, and positive and negative zeros are equal. Therefore, the subset of the value space of *xsd:double* between *-1.0* and *1.0* contains both *+0* and *-0*.

4.3 Strings

The OWL 2 datatype map provides the *rdf:PlainLiteral* datatype for the representation of strings in a particular language. The definitions of the value space, the lexical space, the facet space, and the necessary mappings are given in [*RDF:PLAINLITERAL*]. The normative constraining facets for *rdf:PlainLiteral* are *xsd:length*, *xsd:minLength*, *xsd:maxLength*, *xsd:pattern*, and *rdf:langRange*; furthermore, only *basic language ranges* [*BCP 47*] are supported in the *rdf:langRange* constraining facet.

In addition, OWL 2 supports the following datatypes defined in XML Schema [XML Schema Datatypes]:

- xsd:string
- xsd:normalizedString
- xsd:token
- xsd:language
- xsd:Name
- xsd:NCName
- xsd:NMTOKEN

As explained in [*RDF:PLAINLITERAL*], the value spaces of all of these datatypes are contained in the value space of *rdf:PlainLiteral*. Furthermore, for each datatype from the above list, the normative constraining facets are *xsd:length*, *xsd:minLength*, *xsd:maxLength*, and *xsd:pattern*.

4.4 Boolean Values

The OWL 2 datatype map provides the *xsd:boolean* XML Schema datatype [XML <u>Schema Datatypes</u>] for the representation of Boolean values. No constraining facet is normative for this datatype.

4.5 Binary Data

The OWL 2 datatype map provides the following XML Schema datatypes [XML Schema Datatypes] for the representation of binary data:

- xsd:hexBinary
- xsd:base64Binary

As specified in XML Schema [XML Schema Datatypes], the value spaces of these two datatypes are disjoint. For each datatype from the above list, the normative constraining facets are xsd:minLength, xsd:maxLength, and xsd:length.

Example:

According to XML Schema, the value spaces of *xsd:hexBinary* and *xsd:base64Binary* are isomorphic copies of the set of all finite sequences of *octets* — integers between 0 and 255, inclusive. To understand the effect that the disjointness requirement has on the semantics of OWL 2, consider the following example ontology:

```
DataPropertyRange( a:personID
xsd:base64Binary )
DataPropertyAssertion(
a:personID a:Meg
"0203"^^xsd:hexBinary )
```

The range of the *a:personID* property is *xsd:base64Binary*. The ID of Meg is the octet sequence consisting of the octets 2 and 3.

The first axiom states that all values of the *a:personID* property must be in the value space of *xsd:base64Binary*, but the second axiom provides a value for *a:personID* that is in the value space of *xsd:hexBinary*. Since the value spaces of *xsd:hexBinary* and *xsd:base64Binary* are disjoint, the above ontology is inconsistent.

4.6 IRIs

The OWL 2 datatype map provides the *xsd:anyURI* XML Schema datatype [*XML Schema Datatypes*] for the representation of IRIs. As specified in XML Schema [*XML Schema Datatypes*], the value spaces of *xsd:anyURI* and *xsd:string* are disjoint. The normative constraining facets are *xsd:minLength*, *xsd:maxLength*, *xsd:maxLength*, *xsd:length*, and *xsd:pattern*.

Example:

According to XML Schema, the value space of *xsd:anyURI* is the set of all IRIs. Although each IRI has a string representation, IRIs are not strings. The value

space of xsd:anyURI can therefore be seen as an "isomorphic copy" of a subset of the value space of *xsd:string*.

The lexical forms of xsd:anyURI include relative IRIs. If an OWL 2 syntax employs rules for the resolution of relative IRIs (e.g., the OWL 2 XML Syntax [OWL 2 XML Serialization] uses xml:base for that purpose), such rules do not apply to xsd:anyURI lexical forms that represent relative IRIs; that is, the lexical forms representing relative IRIs must be parsed as they are.

4.7 Time Instants

The OWL 2 datatype map provides the following XML Schema datatypes [XML Schema Datatypes] for the representation of time instants with and without time zone offsets:

- xsd:dateTime
- xsd:dateTimeStamp

For each datatype from the above list, the normative constraining facets are xsd:minInclusive, xsd:maxInclusive, xsd:minExclusive, and xsd:maxExclusive. An OWL 2 implementation may support all lexical forms of these datatypes; however, it must support at least the lexical forms listed in Section 5.4 of XML Schema Datatypes [XML Schema Datatypes].

Example:

According to XML Schema, two xsd:dateTime values representing the same time instant but with different time zone offsets are equal, but not identical. The consequences of this definition are demonstrated by the following example ontology:

<pre>FunctionalDataProperty(a:birthDate)</pre>	Each object can have at most one birth date.
DataPropertyAssertion(<i>a:birthDate a:Peter</i>	Peter was born on June 25th,
"1956-06-25T04:00:00-05:00"^^xsd:dateTime)	1956, at 4am EST.
DataPropertyAssertion(<i>a:birthDate a:Peter</i>	Peter was born on June 25th,
"1956-06-25T10:00:00+01:00"^^ <i>xsd:dateTime</i>)	1956, at 10am CET.

June 25th, 1956, 4am EST and June 25th, 1956, 10am CET denote the same time instants, but have different time zone offsets. Consequently, the two *xsd:dateTime* literals are mapped to two equal, but nonidentical data values. Consequently, *a:Peter* is connected by the property *a:birthDate* to two distinct data values, which violates the functionality requirement on *a:birthDate* and makes the ontology inconsistent.

Example:

The semantics of constraining facets on *xsd:dateTime* is defined with respect to equality and ordering on time instants. For example, the following datatype restriction contains all time instants that are larger than or equal to the time instant corresponding to the lexical form "1956-01-01T04:00:00-05:00".

```
DatatypeRestriction( xsd:dateTime xsd:minInclusive
"1956-01-01T04:00:00-05:00"^^xsd:dateTime )
```

According to XML Schema datatypes [XML Schema Datatypes], time instants are compared with respect to their <u>timeOnTimeline</u> value, which roughly corresponds to the number of seconds elapsed from the origin of the proleptic Gregorian calendar. Thus, the above data range contains the time instants corresponding to the lexical forms "1956-06-25T04:00:00-05:00" and "1956-06-25T10:00:00+01:00" despite the fact that the time zone offset of the latter does not match the one used in the datatype restriction.

A time instant might not contain a time zone offset, in which case comparisons are slightly more involved. Let T_1 and T_2 be time instants with and without time zone offsets, respectively. Then, T_1 is not equal to T_2 , and comparisons are defined as follows:

- T_1 is smaller than T_2 if the <u>timeOnTimeline</u> value of T_1 is smaller than the <u>timeOnTimeline</u> value of T_2^{low} , where T_2^{low} is the time instant equal to T_2 but with the time zone offset equal to "+14:00".
- T_1 is greater than T_2 if the <u>timeOnTimeline</u> value of T_1 is greater than the <u>timeOnTimeline</u> value of T_2^{high} , where T_2^{high} is the time instant equal to T_2 but with the time zone offset equal to "-14:00".

Thus, for T_1 to be smaller than T_2 , the <u>timeOnTimeline</u> value of T_1 should be smaller than the <u>timeOnTimeline</u> value of T_2 even if we substitute the largest positive time zone offset in T_2 ; the definition of "greater than" is analogous. Note that, for certain T_1 and T_2 , it is possible that neither condition holds, in which case T_1 and T_2 are incomparable.

According to this definition, the datatype restriction mentioned earlier in this example contains the time instant corresponding to the lexical form

"1956-01-01T10:00:00Z", but not the one corresponding to "1956-01-01T10:00:00"; the latter is the case because the time instant corresponding to "1956-01-01T10:00:00+14:00" is not greater than or equal to the one corresponding to "1956-01-01T04:00:00-05:00".

4.8 XML Literals

The OWL 2 datatype map provides the *rdf:XMLLiteral* datatype for the representation of XML content in OWL 2 ontologies. The datatype is defined in Section 5.1 of the RDF specification [*RDF Concepts*]. It has no normative constraining facets.

5 Entities, Literals, and Anonymous Individuals

Entities are the fundamental building blocks of OWL 2 ontologies, and they define the vocabulary — the named terms — of an ontology. In logic, the set of entities is usually said to constitute the *signature* of an ontology. Apart from entities, OWL 2 ontologies typically also contain literals, such as strings or integers.

The structure of entities and literals in OWL 2 is shown in Figure 2. Classes, datatypes, object properties, data properties, annotation properties, and named individuals are entities, and they are all uniquely identified by an IRI. Classes represent sets of individuals; datatypes are sets of literals such as strings or integers; object and data properties can be used to represent relationships in the domain; annotation properties can be used to associate nonlogical information with ontologies, axioms, and entities; and named individuals can be used to represent actual objects from the domain. Apart from named individuals, OWL 2 also provides for anonymous individuals — that is, individuals that are analogous to blank nodes in RDF [*RDF Concepts*] and that are accessible only from within the ontology they are used in. Finally, OWL 2 provides for literals, which consist of a string called a *lexical form* and a datatype specifying how to interpret this string.

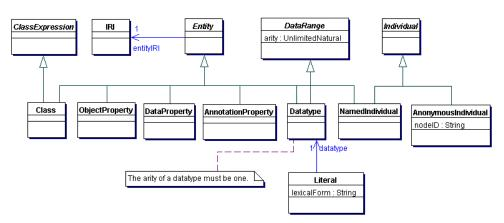


Figure 2. Entities, Literals, and Anonymous Individuals in OWL 2

5.1 Classes

Classes can be understood as sets of individuals.

Class := IRI

The classes with the IRIs *owl:Thing* and *owl:Nothing* are available in OWL 2 as built-in classes with a predefined semantics:

- The class with IRI *owl:Thing* represents the set of all individuals. (In the DL literature this is often called the top concept.)
- The class with IRI *owl:Nothing* represents the empty set. (In the DL literature this is often called the bottom concept.)

IRIs from the reserved vocabulary other than *owl:Thing* and *owl:Nothing must not* be used to identify classes in an OWL 2 DL ontology.

Example:

Classes *a:Child* and *a:Person* can be used to represent the set of all children and persons, respectively, in the application domain, and they can be used in an axiom such as the following one:

SubClassOf(a:Child a:Person) Each child is a person.

5.2 Datatypes

Datatypes are entities that refer to sets of data values. Thus, datatypes are analogous to classes, the main difference being that the former contain data values

such as strings and numbers, rather than individuals. Datatypes are a kind of data range, which allows them to be used in restrictions. As explained in Section 7, each data range is associated with an arity; for datatypes, the arity is always one. The built-in datatype rdfs:Literal denotes any set of data values that contains the union of the value spaces of all datatypes.

An IRI used to identify a datatype in an OWL 2 DL ontology must

- be *rdfs:Literal*, or
- identify a datatype in the OWL 2 datatype map (see Section 4), or
- not be in the reserved vocabulary of OWL 2 (see Section 2.4).

The conditions from the previous paragraph and the restrictions on datatypes in Section 11.2 require each datatype in an OWL 2 DL ontology to be rdfs:Literal, one of the datatypes from <u>Section 4</u>, or a datatype defined by means of a datatype definition (see Section 9.4).

Datatype := IRI

Example:

The datatype *xsd:integer* denotes the set of all integers. It can be used in axioms such as the following one:

```
DataPropertyRange ( a:hasAge The range of the a:hasAge data
xsd:integer )
```

property is *xsd:integer*.

5.3 Object Properties

Object properties connect pairs of individuals.

```
ObjectProperty := IRI
```

The object properties with the IRIs owl:topObjectProperty and owl:bottomObjectProperty are available in OWL 2 as built-in object properties with a predefined semantics:

- The object property with IRI owl:topObjectProperty connects all possible pairs of individuals.
- The object property with IRI owl:bottomObjectProperty does not connect any pair of individuals.

IRIs from the reserved vocabulary other than owl:topObjectProperty and owl:bottomObjectProperty must not be used to identify object properties in an OWL 2 DL ontology.

Example:

The object property a:parentOf can be used to represent the parenthood relationship between individuals. It can be used in axioms such as the following one:

```
a:parentOf a:Peter a:Chris ) Peter is a parent of Chris.
ObjectPropertyAssertion(
```

5.4 Data Properties

Data properties connect individuals with literals. In some knowledge representation systems, functional data properties are called attributes.

DataProperty := IRI

The data properties with the IRIs owl:topDataProperty and owl:bottomDataProperty are available in OWL 2 as built-in data properties with a predefined semantics:

- The data property with IRI owl:topDataProperty connects all possible individuals with all literals.
- The data property with IRI owl:bottomDataProperty does not connect any individual with a literal.

IRIs from the reserved vocabulary other than owl:topDataProperty and owl:bottomDataProperty must not be used to identify data properties in an OWL 2 DL ontology.

Example:

The data property a:hasName can be used to associate a name with each person. It can be used in axioms such as the following one:

```
DataPropertyAssertion(
a:hasName a:Peter "Peter
Griffin" )
     _____
```

Peter's name is "Peter Griffin".

5.5 Annotation Properties

Annotation properties can be used to provide an annotation for an ontology, axiom, or an IRI. The structure of annotations is further described in <u>Section 10</u>.

AnnotationProperty := IRI

The data properties with the IRIs listed below are available in OWL 2 as built-in data properties with a predefined semantics:

• The *rdfs:label* annotation property can be used to provide an IRI with a human-readable label.

- The *rdfs:comment* annotation property can be used to provide an IRI with a human-readable comment.
- The *rdfs:seeAlso* annotation property can be used to provide an IRI with another IRI such that the latter provides additional information about the former.
- The *rdfs:isDefinedBy* annotation property can be used to provide an IRI with another IRI such that the latter provides information about the definition of the former; the way in which this information is provided is not described by this specification.
- An annotation with the *owl:deprecated* annotation property and the value equal to "true"^^xsd:boolean can be used to specify that an IRI is deprecated.
- The *owl:versionInfo* annotation property can be used to provide an IRI with a string that describes the IRI's version.
- The *owl:priorVersion* annotation property is described in more detail in <u>Section 3.5</u>.
- The owl:backwardCompatibleWith annotation property is described in more detail in <u>Section 3.5</u>.
- The *owl:incompatibleWith* annotation property is described in more detail in <u>Section 3.5</u>.

IRIs from the reserved vocabulary other than the ones listed above *must not* be used to identify annotation properties in an OWL 2 DL ontology.

Example:

The comment provided by the following annotation assertion axiom might, for example, be used by an OWL 2 tool to display additional information about the IRI *a:Peter*.

```
AnnotationAssertion(This axiom provides a commentrdfs:comment a:Peter "Thefor the IRI a:Peter.
```

father of th	e Griffin	family
from Quahog.	")	

5.6 Individuals

Individuals in the OWL 2 syntax represent actual objects from the domain. There are two types of individuals in the syntax of OWL 2. *Named individuals* are given an explicit name that can be used in any ontology to refer to the same object. *Anonymous individuals* do not have a global name and are thus local to the ontology they are contained in.

Individual	:=	NamedIndividual	.	AnonymousIndividual	

5.6.1 Named Individuals

Named individuals are identified using an IRI. Since they are given an IRI, named individuals are entities.

IRIs from the reserved vocabulary *must not* be used to identify named individuals in an OWL 2 DL ontology.

NamedIndividual := IRI

Example:

The individual *a:Peter* can be used to represent a particular person. It can be used in axioms such as the following one:

ClassAssertion(*a:Person a:Peter*)

Peter is a person.

5.6.2 Anonymous Individuals

If an individual is not expected to be used outside a particular ontology, one can use an *anonymous individual*, which is identified by a local node ID rather than a global IRI. Anonymous individuals are analogous to blank nodes in RDF [*RDF* <u>Concepts</u>].

AnonymousIndividual := nodeID		
Example: Anonymous individuals can be used, for example, to represent objects whose identity is of no relevance, such as the address of a person.		
ObjectPropertyAssertion(<i>a:livesAt a:Peter</i> _:a1) ObjectPropertyAssertion(<i>a:city</i> _:a1 <i>a:Quahog</i>) ObjectPropertyAssertion(Peter lives at some (unknown) address. This unknown address is in the city of Quahog and in the state of Rhode Island.	

Special treatment is required in case anonymous individuals with the same node ID occur in two different ontologies. In particular, these two individuals are structurally equivalent (because they have the same node ID); however, they are not treated as identical in the semantics of OWL 2 (because anonymous individuals are local to an ontology they are used in). The latter is achieved by *standardizing anonymous individuals apart* when constructing the axiom closure of an ontology *O*: if anonymous individuals with the same node ID occur in two different ontologies in the import closure of *O*, then one of these individuals *must* be replaced in the axiom closure of *O* with a fresh anonymous individual (i.e., an anonymous individual whose node ID is unique in the import closure of *O*).

Example:

Assume that ontologies O_1 and O_2 both use _:a5, and that O_1 imports O_2 . Although they both use the same local node ID, the individual _:a5 in O_1 may be different from the individual _:a5 in O_2 .

At the level of the structural specification, individual $_:a5$ in O_1 is structurally equivalent to individual $_:a5$ in O_2 . This might be important, for example, for tools that use structural equivalence to define the semantics of axiom retraction.

In order to ensure that these individuals are treated differently by the semantics they are standardized apart when computing the axiom closure of O_1 — either _:*a5* in O_1 is replaced with a fresh anonymous individual, or this is done for _:*a5* in O_2 .

5.7 Literals

Literals represent data values such as particular strings or integers. They are analogous to typed RDF literals [*RDF Concepts*] and can also be understood as

individuals denoting data values. Each literal consists of a lexical form, which is a string, and a datatype; the datatypes supported in OWL 2 are described in more detail in <u>Section 4</u>. A literal consisting of a lexical form "abc" and a datatype identified by the IRI *datatypeIRI* is written as "abc"^^*datatypeIRI*. Furthermore, literals whose datatype is *rdf:PlainLiteral* can be abbreviated in functional-style syntax ontology documents as plain RDF literals [*RDF Concepts*]. These abbreviations are purely syntactic shortcuts and are thus not reflected in the structural specification of OWL 2. The observable behavior of OWL 2 implementation *must* be as if these shortcuts were expanded during parsing.

- Literals of the form "abc@"^^rdf:PlainLiteral should be abbreviated in functional-style syntax ontology documents to "abc" whenever possible.
- Literals of the form "abc@langTag"^^*rdf:PlainLiteral* where "langTag" is not empty *should* be abbreviated in functional-style syntax documents to "abc"@langTag whenever possible.

The lexical form of each literal occurring in an OWL 2 DL ontology *must* belong to the lexical space of the literal's datatype.

```
Literal := typedLiteral | stringLiteralNoLanguage |
stringLiteralWithLanguage
typedLiteral := lexicalForm '^^' Datatype
lexicalForm := quotedString
stringLiteralNoLanguage := quotedString
stringLiteralWithLanguage := quotedString languageTag
```

Example:

"1"^^xsd:integer is a literal that represents the integer 1.

Example:

"Family Guy" is an abbreviation for "Family Guy@"^^*rdf:PlainLiteral* — a literal with the lexical form "Family Guy@" and the datatype *rdf:PlainLiteral* — which denotes a string "Family Guy" without a language tag.

Furthermore, "Padre de familia"@es is an abbreviation for the literal "Padre de familia@es"^^*rdf:PlainLiteral*, which denotes a pair consisting of the string "Padre de familia" and the language tag es.

Two literals are structurally equivalent if and only if both the lexical form and the datatype are structurally equivalent; that is, literals denoting the same data value are structurally different if either their lexical form or the datatype is different.

Example:

Even though literals "1"^^xsd:integer and "+1"^^xsd:integer are interpreted as the integer 1, these two literals are not structurally equivalent because their lexical forms are not identical. Similarly, "1"^^xsd:integer and "1"^^xsd:positiveInteger are not structurally equivalent because their datatypes are not identical.

5.8 Entity Declarations and Typing

Each IRI / used in an OWL 2 ontology O can be, and sometimes even needs to be, declared in O; roughly speaking, this means that the axiom closure of O must contain an appropriate declaration for *I*. A declaration for *I* in O serves two purposes:

- A declaration says that *I* exists that is, it says that *I* is part of the vocabulary of *O*.
- A declaration associates with *I* an entity type that is, it says whether *I* is used in *O* as a class, datatype, object property, data property, annotation property, an individual, or a combination thereof.

Example:

An ontology might contain a class declaration for the IRI *a:Person*. Such a declaration introduces the class *a:Person* into the ontology, and it states that the IRI *a:Person* is used to name a class in the ontology. An ontology editor might use declarations to implement functions such as "Add New Class".

In OWL 2, declarations are a type of axiom; thus, to declare an entity in an ontology, one can simply include the appropriate axiom in the ontology. These axioms are nonlogical in the sense that they do not affect the consequences of an OWL 2 ontology. The structure of entity declarations is shown in Figure 3.

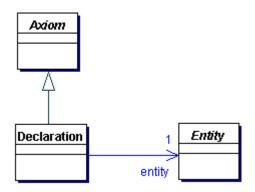


Figure 3. Entity Declarations in OWL 2

```
Declaration := 'Declaration' '(' axiomAnnotations Entity ')'
Entity :=
    'Class' '(' Class ')' |
    'Datatype' '(' Datatype ')' |
    'ObjectProperty' '(' ObjectProperty ')' |
    'DataProperty' '(' DataProperty ')' |
    'AnnotationProperty' '(' AnnotationProperty ')' |
    'NamedIndividual' '(' NamedIndividual ')'

Example:
The following axioms state that the IRI a:Person is used as a class and that the
IRI a:Peter is used as an individual.
```

```
Declaration( Class( a:Person ) )
Declaration( NamedIndividual( a:Peter ) )
```

Declarations for the built-in entities of OWL 2, listed in Table 5, are implicitly present in every OWL 2 ontology.

Table 5.	Declara	tions of E	Built-In Enti	ties

Declaration(Class(<i>owl:Thing</i>))		
<pre>Declaration(Class(owl:Nothing))</pre>		
<pre>Declaration(ObjectProperty(owl:topObjectProperty))</pre>		
<pre>Declaration(ObjectProperty(owl:bottomObjectProperty))</pre>		
<pre>Declaration(DataProperty(owl:topDataProperty))</pre>		
<pre>Declaration(DataProperty(owl:bottomDataProperty))</pre>		
Declaration(Datatype(rdfs:Literal))		
Declaration(for each IRI <i>I</i> of a datatype in the	
Datatype(I))	OWL 2 datatype map (see <u>Section 4</u>)	

Declaration(for each IRI <i>I</i> of a built-in
AnnotationProperty(I	annotation property listed in <u>Section</u>
))	5.5

5.8.1 Typing Constraints of OWL 2 DL

Let Ax be a set of axioms. An IRI *I* is *declared* to be of type *T* in Ax if a declaration axiom of type *T* for *I* is contained in Ax or in the set of built-in declarations listed in Table 5. The set Ax satisfies the *typing constraints* of OWL 2 DL if all of the following conditions are satisfied:

- Property typing constraints:
 - If an object property with an IRI *I* occurs in some axiom in *Ax*, then *I* is declared in *Ax* as an object property.
 - If a data property with an IRI *I* occurs in some axiom in *Ax*, then *I* is declared in *Ax* as a data property.
 - If an annotation property with an IRI *I* occurs in some axiom in *Ax*, then *I* is declared in *Ax* as an annotation property.
 - No IRI *I* is declared in *Ax* as being of more than one type of property; that is, no *I* is declared in *Ax* to be both object and data, object and annotation, or data and annotation property.
- Class/datatype typing constraints:
 - If a class with an IRI *I* occurs in some axiom in *Ax*, then *I* is declared in *Ax* as a class.
 - If a datatype with an IRI *I* occurs in some axiom in *Ax*, then *I* is declared in *Ax* as a datatype.
 - No IRI *I* is declared in *ax* to be both a class and a datatype.

The axiom closure *Ax* of each OWL 2 DL ontology *O must* satisfy the typing constraints of OWL 2 DL.

The typing constraints thus ensure that the sets of IRIs used as object, data, and annotation properties in *O* are disjoint and that, similarly, the sets of IRIs used as classes and datatypes in *O* are disjoint as well. These constraints are used for disambiguating the types of IRIs when reading ontologies from external transfer syntaxes. All other declarations are optional.

Example:

An IRI *I* can be used as an individual in *O* even if *I* is not declared as an individual in *O*.

Declarations are often omitted in the examples in this document in cases where the types of entities are clear.

5.8.2 Declaration Consistency

Although declarations are not always required, they can be used to catch obvious errors in ontologies.

Example:

The following ontology erroneously refers to the individual *a:Petre* instead of the individual *a:Peter*.

```
Ontology( <http://www.my.example.com/example>
    Declaration( Class( a:Person ) )
    ClassAssertion( a:Person a:Petre )
)
```

There is no way of telling whether *a:Petre* was used by mistake. If, in contrast, all individuals in an ontology were by convention required to be declared, this error could be caught by a simple tool.

An ontology O is said to have *consistent declarations* if each IRI *I* occurring in the axiom closure of O in position of an entity with a type T is declared in O as having type T. OWL 2 ontologies are not required to have consistent declarations: an ontology *may* be used even if its declarations are not consistent.

Example:

The ontology from the previous example fails this check: *a:Petre* is used as an individual but the ontology does not declare *a:Petre* to be an individual. In contrast, the following ontology satisfies this condition.

```
Ontology( <http://www.my.example.com/example>
    Declaration( Class( a:Person ) )
    Declaration( NamedIndividual( a:Peter ) )
    ClassAssertion( a:Person a:Peter )
)
```

5.9 Metamodeling

An IRI *I* can be used in an OWL 2 ontology to refer to more than one type of entity. Such usage of *I* is often called *metamodeling*, because it can be used to state facts about classes and properties themselves. In such cases, the entities that share the same IRI *I* should be understood as different "views" of the same underlying notion identified by the IRI *I*.

Example:		
Consider the following ontology.		
ClassAssertion(<i>a:Dog a:Brian</i>)	Brian is a dog.	
ClassAssertion(<i>a:Species a:Dog</i>)	Dog is a species.	
In the first axiom, the IRI <i>a:Dog</i> is used as a class, while in the second axiom, it is used as an individual; thus, the class <i>a:Species</i> acts as a metaclass for the class <i>a:Dog</i> . The individual <i>a:Dog</i> and the class <i>a:Dog</i> should be understood as two "views" of one and the same IRI — <i>a:Dog</i> . Under the OWL 2 Direct Semantics [<i>OWL 2 Direct Semantics</i>], these two views are interpreted independently: the class view of <i>a:Dog</i> is interpreted as a unary predicate, while the individual view of <i>a:Dog</i> is interpreted as a constant.		
 Both metamodeling and annotations provide means to associate additional information with classes and properties. The following rule-of-the-thumb can be used to determine when to use which construct: Metamodeling should be used when the information attached to entities should be considered a part of the domain. Annotations should be used when the information attached to entities should not be considered a part of the domain and when it should not contribute to the logical consequences of an ontology. 		
Example:		
Consider the following ontology.		
ClassAssertion(<i>a:Dog a:Brian</i>)	Brian is a dog.	
ClassAssertion(a:PetAnimals a:Dog)	Dogs are pet animals.	
AnnotationAssertion(<i>a:addedBy</i> <i>a:Dog</i> "Seth MacFarlane")	The IRI <i>a:Dog</i> has been added to the ontology by Seth MacFarlane.	
The facts that Brian is a dog and that dogs are pet animals are statements about the domain. Therefore, these facts are represented in the above ontology via metamodeling. In contrast, the information about who added the IRI <i>a:Dog</i> to the ontology does not describe the actual domain, but might be interesting from a management point of view. Therefore, this information is represented using an annotation.		

.....

6 Property Expressions

Properties can be used in OWL 2 to form property expressions.

6.1 Object Property Expressions

Object properties can by used in OWL 2 to form object property expressions. They are represented in the structural specification of OWL 2 by **ObjectPropertyExpression**, and their structure is shown in Figure 4.

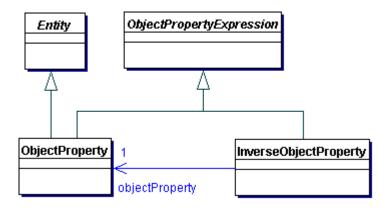


Figure 4. Object Property Expressions in OWL 2

As one can see from the figure, OWL 2 supports only two kinds of object property expressions. Object properties are the simplest form of object property expressions, and inverse object properties allow for bidirectional navigation in class expressions and axioms.

```
ObjectPropertyExpression := ObjectProperty | InverseObjectProperty
```

6.1.1 Inverse Object Properties

An inverse object property expression <code>ObjectInverseOf(P)</code> connects an individual I_1 with I_2 if and only if the object property P connects I_2 with I_1 .

```
InverseObjectProperty := 'ObjectInverseOf' '(' ObjectProperty ')'
Example:
```

Consider the ontology consisting of the following assertion. ObjectPropertyAssertion(a:fatherOf a:Peter a:Stewie)
Peter is Stewie's father. This ontology entails that a:Stewie is connected by the following object property expression to a:Peter:

```
ObjectInverseOf( a:fatherOf )
```

6.2 Data Property Expressions

For symmetry with object property expressions, the structural specification of OWL 2 also introduces data property expressions, as shown in Figure 5. The only allowed data property expression is a data property; thus, **DataPropertyExpression** in the structural specification of OWL 2 can be seen as a place-holder for possible future extensions.

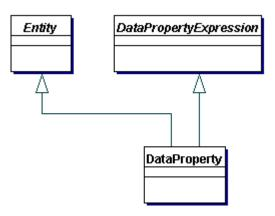


Figure 5. Data Property Expressions in OWL 2

DataPropertyExpression := DataProperty

7 Data Ranges

Datatypes, such as *xsd:string* or *xsd:integer*, and literals such as "1"^^*xsd:integer*, can be used to express data ranges — sets of tuples of literals, where tuples consisting of only one literal are identified with the literal itself. Each data range is associated with a positive arity, which determines the size of the tuples in the data range. All datatypes have arity one. This specification currently does not define

data ranges of arity more than one; however, by allowing for *n*-ary data ranges, the syntax of OWL 2 provides a "hook" allowing implementations to introduce extensions such as comparisons and arithmetic.

Data ranges can be used in restrictions on data properties, as discussed in Sections <u>8.4</u> and <u>8.5</u>. The structure of data ranges in OWL 2 is shown in Figure 6. The simplest data ranges are datatypes. The **DataIntersectionOf**, **DataUnionOf**, and **DataComplementOf** data ranges provide for the standard set-theoretic operations on data ranges; in logical languages these are usually called conjunction, disjunction, and negation, respectively. The **DataOneOf** data range consists of exactly the specified set of literals. Finally, the **DatatypeRestriction** data range restricts the value space of a datatype by a constraining facet.

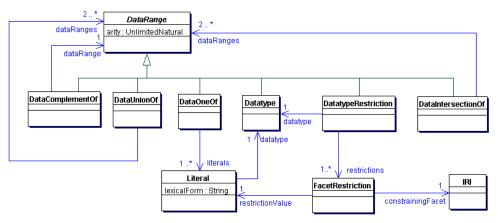



Figure 6. Data Ranges in OWL 2



7.1 Intersection of Data Ranges

An intersection data range <code>DataIntersectionOf(DR1...DRn)</code> contains all tuples of literals that are contained in each data range DR_i for $1 \le i \le n$. All data ranges DR_i *must* be of the same arity, and the resulting data range is of that arity as well.

```
DataIntersectionOf := 'DataIntersectionOf' '(' DataRange
DataRange { DataRange } ')'
```

Example:

The following data range contains exactly the integer 0:

```
DataIntersectionOf( xsd:nonNegativeInteger
xsd:nonPositiveInteger )
```

7.2 Union of Data Ranges

A union data range DataUnionOf ($DR_1 \dots DR_n$) contains all tuples of literals that are contained in the at least one data range DR_i for $1 \le i \le n$. All data ranges DR_i must be of the same arity, and the resulting data range is of that arity as well.

```
DataUnionOf := 'DataUnionOf' '(' DataRange DataRange {
  DataRange } ')'
```

Example:

The following data range contains all strings and all integers:

```
DataUnionOf( xsd:string xsd:integer )
```

7.3 Complement of Data Ranges

A complement data range DataComplementOf(DR) contains all tuples of literals that are not contained in the data range DR. The resulting data range has the arity equal to the arity of DR.

```
DataComplementOf := 'DataComplementOf' '(' DataRange ')'
```

Example:

The following complement data range contains literals that are not positive integers:

DataComplementOf(xsd:positiveInteger)

In particular, this data range contains the integer zero and all negative integers; however, it also contains all strings (since strings are not positive integers).

7.4 Enumeration of Literals

An enumeration of literals <code>DataOneOf(lt1...ltn)</code> contains exactly the explicitly specified literals <code>lti</code> with $1 \le i \le n$. The resulting data range has arity one.

```
DataOneOf := 'DataOneOf' '(' Literal { Literal } ')'
```

Example:

The following data range contains exactly two literals: the string " ${\tt Peter}$ " and the integer one.

DataOneOf("Peter" "1"^^xsd:integer)

7.5 Datatype Restrictions

A datatype restriction <code>DatatypeRestriction(DT F1 lt1 ... Fn ltn)</code> consists of a unary datatype <code>DT</code> and <code>n</code> pairs (<code>Fi , lti)</code>. The resulting data range is unary and is obtained by restricting the value space of <code>DT</code> according to the semantics of all (<code>Fi , vi)</code> (multiple pairs are interpreted conjunctively), where <code>vi</code> are the data values of the literals <code>lti</code>.

In an OWL 2 DL ontology, each pair (F_i , v_i) *must* be contained in the facet space of DT (see Section 4).

```
DatatypeRestriction := 'DatatypeRestriction' '(' Datatype
constrainingFacet restrictionValue { constrainingFacet restrictionValue }
')'
constrainingFacet := IRI
restrictionValue := Literal
```

Example:

The following data range contains exactly the integers 5, 6, 7, 8, and 9:

Page 48 of 134

DatatypeRestriction(xsd:integer xsd:minInclusive "5"^^xsd:integer xsd:maxExclusive "10"^^xsd:integer)

8 Class Expressions

In OWL 2, classes and property expressions are used to construct *class expressions*, sometimes also called *descriptions*, and, in the description logic literature, *complex concepts*. Class expressions represent sets of individuals by formally specifying conditions on the individuals' properties; individuals satisfying these conditions are said to be *instances* of the respective class expressions. In the structural specification of OWL 2, class expressions are represented by **ClassExpression**.

Example:

A class expression can be used to represent the set of "people that have at least one child". If an ontology additionally contains statements that "Peter is a person" and that "Peter has child Chris", then Peter can be classified as an instance of the mentioned class expression.

OWL 2 provides a rich set of primitives that can be used to construct class expressions. In particular, it provides the well known Boolean connectives *and*, *or*, and *not*; a restricted form of universal and existential quantification; number restrictions; enumeration of individuals; and a special *self*-restriction.

As shown in Figure 2, classes are the simplest form of class expressions. The other, complex, class expressions, are described in the following sections.

ClassExpression := Class | ObjectIntersectionOf | ObjectUnionOf | ObjectComplementOf | ObjectOneOf | ObjectSomeValuesFrom | ObjectAllValuesFrom | ObjectHasValue | ObjectHasSelf | ObjectMinCardinality | ObjectMaxCardinality | ObjectExactCardinality | DataSomeValuesFrom | DataAllValuesFrom | DataHasValue | DataMinCardinality | DataMaxCardinality | DataExactCardinality

8.1 Propositional Connectives and Enumeration of Individuals

OWL 2 provides for enumeration of individuals and all standard Boolean connectives, as shown in Figure 7. The **ObjectIntersectionOf**, **ObjectUnionOf**, and **ObjectComplementOf** class expressions provide for the standard set-theoretic operations on class expressions; in logical languages these are usually called conjunction, disjunction, and negation, respectively. The **ObjectOneOf** class expression contains exactly the specified individuals.

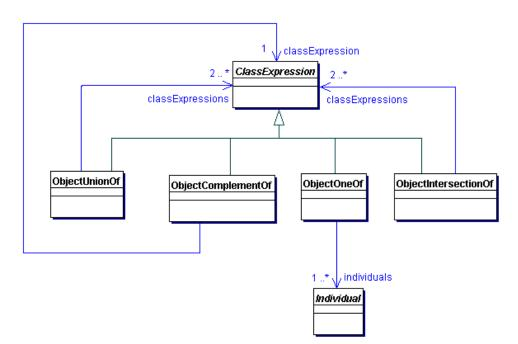


Figure 7. Propositional Connectives and Enumeration of Individuals in OWL 2

8.1.1 Intersection of Class Expressions

An intersection class expression <code>ObjectIntersectionOf(CE1...CEn)</code> contains all individuals that are instances of all class expressions CE_i for $1 \le i \le n$.

ObjectIntersectionOf := 'ObjectIntersectionOf' '(' ClassExpression ClassExpression { ClassExpression } ')'

Example:

Consider the ontology consisting of the following axioms.

```
ClassAssertion( a:Dog a:Brian
)
ClassAssertion( a:CanTalk
a:Brian )
Brian can talk.
```

The following class expression describes all dogs that can talk; furthermore, *a:Brian* is classified as its instance.

```
ObjectIntersectionOf( a:Dog a:CanTalk )
```

8.1.2 Union of Class Expressions

A union class expression <code>ObjectUnionOf(CE1 ... CEn)</code> contains all individuals that are instances of at least one class expression CE_i for $1 \le i \le n$.

```
ObjectUnionOf := 'ObjectUnionOf' '(' ClassExpression
ClassExpression { ClassExpression } ')'
```

Example:

Consider the ontology consisting of the following axioms.

```
ClassAssertion( a:Man a:Peter
)
ClassAssertion( a:Woman a:Lois
)
Lois is a woman.
```

The following class expression describes all individuals that are instances of either *a:Man* or *a:Woman*; furthermore, both *a:Peter* and *a:Lois* are classified as its instances:

ObjectUnionOf(a:Man a:Woman)

8.1.3 Complement of Class Expressions

A complement class expression <code>ObjectComplementOf(CE)</code> contains all individuals that are not instances of the class expression <code>CE</code>.

```
ObjectComplementOf := 'ObjectComplementOf' '(' ClassExpression
')'
```

Example:

Consider the ontology consisting of the following axioms.

```
DisjointClasses( a:Man a:Woman
)
ClassAssertion( a:Woman a:Lois
)
Lois is a woman.
```

The following class expression describes all things that are not instances of *a:Man*:

```
ObjectComplementOf( a:Man )
```

Since *a:Lois* is known to be a woman and nothing can be both a man and a woman, then *a:Lois* is necessarily not a *a:Man*; therefore, *a:Lois* is classified as an instance of this complement class expression.

Example:

OWL 2 has *open-world* semantics, so negation in OWL 2 is the same as in classical (first-order) logic. To understand open-world semantics, consider the ontology consisting of the following assertion.

```
ClassAssertion( a:Dog a:Brian
)
```

Brian is a dog.

One might expect *a:Brian* to be classified as an instance of the following class expression:

```
ObjectComplementOf( a:Bird )
```

Intuitively, the ontology does not explicitly state that *a:Brian* is an instance of *a:Bird*, so this statement seems to be false. In OWL 2, however, this is not the case: it is true that the ontology does not state that *a:Brian* is an instance of *a:Bird*; however, the ontology does not state the opposite either. In other words, this ontology simply does not contain enough information to answer the question whether *a:Brian* is an instance of *a:Bird* or not: it is perfectly possible that the information to that effect is actually true but it has not been included in the ontology.

The ontology from the previous example (in which *a:Lois* has been classified as *a:Man*), however, contains sufficient information to draw the expected conclusion. In particular, we know for sure that *a:Lois* is an instance of *a:Woman* and that *a:Man* and *a:Woman* do not share instances. Therefore, any additional information that does not lead to inconsistency cannot lead to a conclusion that

a:Lois is an instance of *a:Man*; furthermore, if one were to explicitly state that *a:Lois* is an instance of *a:Man*, the ontology would be inconsistent and, by definition, it then entails all possible conclusions.

8.1.4 Enumeration of Individuals

An enumeration of individuals <code>ObjectOneOf(a_1 ... a_n)</code> contains exactly the individuals <code>a_i</code> with $1 \le i \le n$.

```
ObjectOneOf := 'ObjectOneOf' '(' Individual { Individual } ') '
```

Example:

Consider the ontology consisting of the following axioms.

```
EquivalentClasses(

a:GriffinFamilyMember

ObjectOneOf( a:Peter

a:Lois a:Stewie a:Meg a:Chris

a:Brian )

)

DifferentIndividuals(

a:Quagmire a:Peter a:Lois

a:Stewie a:Meg a:Chris a:Brian

)
```

The Griffin family consists exactly of Peter, Lois, Stewie, Meg, Chris, and Brian.

Quagmire, Peter, Lois, Stewie, Meg, Chris, and Brian are all different from each other.

The class *a*:*GriffinFamilyMember* now contains exactly the six explicitly listed individuals. Since we also know that *a*:*Quagmire* is different from these six individuals, this individual is classified as an instance of the following class expression:

ObjectComplementOf(a:GriffinFamilyMember)

The last axiom in the ontology is necessary to derive the mentioned conclusion; without it, the open-world semantics of OWL 2 would allow for situations where *a:Quagmire* is the same as *a:Peter*, *a:Lois*, *a:Stewie*, *a:Meg*, *a:Chris*, or *a:Brian*.

Example:

To understand how the open-world semantics affects enumerations of individuals, consider the ontology consisting of the following axioms.

Page 53 of 134

ClassAssertion(<i>a:GriffinFamilyMember a:Peter</i>)	Peter is a member of the Griffin Family.
ClassAssertion(a:GriffinFamilyMember a:Lois)	Lois is a member of the Griffin Family.
ClassAssertion(<i>a:GriffinFamilyMember a:Stewie</i>)	Stewie is a member of the Griffin Family.
ClassAssertion(a:GriffinFamilyMember a:Meg)	Meg is a member of the Griffin Family.
ClassAssertion(<i>a:GriffinFamilyMember a:Chris</i>)	Chris is a member of the Griffin Family.
ClassAssertion(<i>a:GriffinFamilyMember a:Brian</i>)	Brian is a member of the Griffin Family.

The class *a*:*GriffinFamilyMember* now also contains the mentioned six individuals, just as in the previous example. The main difference to the previous example, however, is that the extension of *a*:*GriffinFamilyMember* is not closed: the semantics of OWL 2 assumes that information about a potential instance of *a*:*GriffinFamilyMember* may be missing. Therefore, *a*:*Quagmire* is now not classified as an instance of the following class expression, and this does not change even if we add the axiom stating that all of these six individuals are different from each other:

ObjectComplementOf(a:GriffinFamilyMember)

8.2 Object Property Restrictions

Class expressions in OWL 2 can be formed by placing restrictions on object property expressions, as shown in Figure 8. The **ObjectSomeValuesFrom** class expression allows for existential quantification over an object property expression, and it contains those individuals that are connected through an object property expression to at least one instance of a given class expression. The **ObjectAllValuesFrom** class expression allows for universal quantification over an object property expression, and it contains those individuals that are connected through an object property expression only to instances of a given class expression. The **ObjectHasValue** class expression contains those individuals that are connected by an object property expression to a particular individual. Finally, the **ObjectHasSelf** class expression contains those individuals that are connected by an object property expression to themselves.

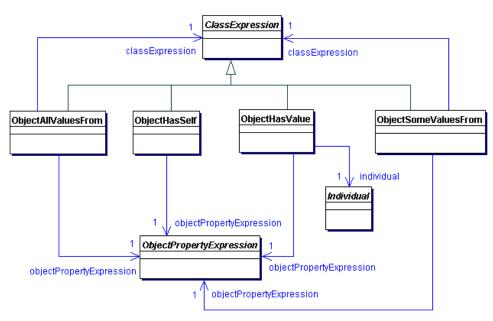


Figure 8. Restricting Object Property Expressions in OWL 2

8.2.1 Existential Quantification

An existential class expression <code>ObjectSomeValuesFrom(OPE CE)</code> consists of an object property expression <code>OPE</code> and a class expression <code>CE</code>, and it contains all those individuals that are connected by <code>OPE</code> to an individual that is an instance of <code>CE</code>. Provided that <code>OPE</code> is *simple* according to the definition in <u>Section 11</u>, such a class expression can be seen as a syntactic shortcut for the class expression <code>ObjectMinCardinality(1 OPE CE)</code>.

The following existential expression contains those individuals that are connected by the *a:fatherOf* property to individuals that are instances of *a:Man*; furthermore, *a:Peter* is classified as its instance:

ObjectSomeValuesFrom(a:fatherOf a:Man)

8.2.2 Universal Quantification

A universal class expression <code>ObjectAllValuesFrom(OPE CE)</code> consists of an object property expression <code>OPE</code> and a class expression <code>CE</code>, and it contains all those individuals that are connected by <code>OPE</code> only to individuals that are instances of <code>CE</code>. Provided that <code>OPE</code> is *simple* according to the definition in <u>Section 11</u>, such a class expression can be seen as a syntactic shortcut for the class expression <code>ObjectMaxCardinality(OOPE ObjectComplementOf(CE))</code>.

```
ObjectAllValuesFrom := 'ObjectAllValuesFrom' '('
ObjectPropertyExpression ClassExpression ')'
```

Example:

Consider the ontology consisting of the following axioms.

```
ObjectPropertyAssertion(<br/>a:hasPet a:Peter a:Brian)Brian is a pet of Peter.ClassAssertion(<br/>)Brian is a dog.ClassAssertion(<br/>ObjectMaxCardinality(1<br/>a:hasPet) a:Peter)Peter has at most one pet.
```

The following universal expression contains those individuals that are connected through the *a:hasPet* property only with individuals that are instances of *a:Dog* — that is, it contains individuals that have only dogs as pets:

ObjectAllValuesFrom(a:hasPet a:Dog)

The ontology axioms clearly state that *a:Peter* is connected by *a:hasPet* only to instances of *a:Dog*: it is impossible to connect *a:Peter* by *a:hasPet* to an individual different from *a:Brian* without making the ontology inconsistent. Therefore, *a:Peter* is classified as an instance of the mentioned class expression.

The last axiom — that is, the one stating that *a:Peter* has at most one pet — is critical for the inference from the previous paragraph due to the open-world semantics of OWL 2. Without this axiom, the ontology might not have listed all the individuals to which *a:Peter* is connected by *a:hasPet*. In such a case *a:Peter* would not be classified as an instance of the mentioned class expression.

8.2.3 Individual Value Restriction

A has-value class expression <code>ObjectHasValue(OPE a)</code> consists of an object property expression <code>OPE</code> and an individual <code>a</code>, and it contains all those individuals that are connected by <code>OPE</code> to <code>a</code>. Each such class expression can be seen as a syntactic shortcut for the class expression <code>ObjectSomeValuesFrom(OPE ObjectOneOf(a))</code>.

```
ObjectHasValue := 'ObjectHasValue' '(' ObjectPropertyExpression
Individual ')'
```

Example:

Consider the ontology consisting of the following axiom.

```
ObjectPropertyAssertion(
    a:fatherOf a:Peter a:Stewie )
```

Peter is Stewie's father.

The following has-value class expression contains those individuals that are connected through the *a:fatherOf* property with the individual *a:Stewie*; furthermore, *a:Peter* is classified as its instance:

```
ObjectHasValue( a:fatherOf a:Stewie )
```

8.2.4 Self-Restriction

A self-restriction <code>ObjectHasSelf(OPE)</code> consists of an object property expression <code>OPE</code>, and it contains all those individuals that are connected by <code>OPE</code> to themselves.

```
ObjectHasSelf := 'ObjectHasSelf' '(' ObjectPropertyExpression ')'
Example:
```

Consider the ontology consisting of the following axiom.

ObjectPropertyAssertion(
 a:likes a:Peter a:Peter)

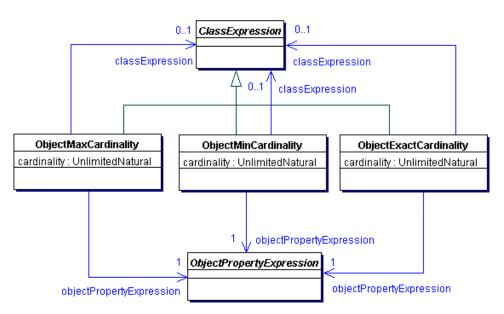
Peter likes Peter.

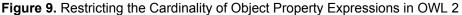
The following self-restriction contains those individuals that like themselves; furthermore, *a:Peter* is classified as its instance:

ObjectHasSelf(a:likes)

8.3 Object Property Cardinality Restrictions

Class expressions in OWL 2 can be formed by placing restrictions on the cardinality of object property expressions, as shown in Figure 9. All cardinality restrictions can be qualified or unqualified: in the former case, the cardinality restriction only applies to individuals that are connected by the object property expression and are instances of the qualifying class expression; in the latter case the restriction applies to all individuals that are connected by the object property expression (this is equivalent to the qualified case with the qualifying class expression equal to *owl:Thing*). The class expressions **ObjectMinCardinality**, **ObjectMaxCardinality**, and **ObjectExactCardinality** contain those individuals that are connected by an object property expression to at least, at most, and exactly a given number of instances of a specified class expression, respectively.





8.3.1 Minimum Cardinality

A minimum cardinality expression <code>ObjectMinCardinality(n OPE CE)</code> consists of a nonnegative integer n, an object property expression <code>OPE</code>, and a class expression <code>CE</code>, and it contains all those individuals that are connected by <code>OPE</code> to at least n different individuals that are instances of <code>CE</code>. If <code>CE</code> is missing, it is taken to be *owl:Thing*.

ObjectMinCardinality := 'ObjectMinCardinality' '('
nonNegativeInteger ObjectPropertyExpression [ClassExpression] ')'

Example:

Consider the ontology consisting of the following axioms.

```
ObjectPropertyAssertion(
                                     Peter is Stewie's father.
a:fatherOf a:Peter a:Stewie )
ClassAssertion( a:Man a:Stewie
                                     Stewie is a man.
)
ObjectPropertyAssertion(
                                     Peter is Chris's father.
a:fatherOf a:Peter a:Chris )
ClassAssertion( a:Man a:Chris
                                     Chris is a man.
)
                                     Chris and Stewie are different
DifferentIndividuals( a:Chris
a:Stewie )
                                     from each other.
```

The following minimum cardinality expression contains those individuals that are connected by *a:fatherOf* to at least two different instances of *a:Man*:

ObjectMinCardinality(2 a:fatherOf a:Man)

Since *a:Stewie* and *a:Chris* are both instances of *a:Man* and are different from each other, *a:Peter* is classified as an instance of this class expression.

Due to the open-world semantics, the last axiom — the one stating that *a:Chris* and *a:Stewie* are different from each other — is necessary for this inference: without this axiom, it is possible that *a:Chris* and *a:Stewie* are actually the same individual.

8.3.2 Maximum Cardinality

A maximum cardinality expression <code>ObjectMaxCardinality(n OPE CE)</code> consists of a nonnegative integer n, an object property expression <code>OPE</code>, and a class expression <code>CE</code>, and it contains all those individuals that are connected by <code>OPE</code> to at most n different individuals that are instances of <code>CE</code>. If <code>CE</code> is missing, it is taken to be *owl:Thing*.

ObjectMaxCardinality := 'ObjectMaxCardinality' '('
nonNegativeInteger ObjectPropertyExpression [ClassExpression] ')'

Example:

Consider the ontology consisting of the following axioms.

```
ObjectPropertyAssertion(<br/>a:hasPet a:Peter a:Brian)Brian is a pet of Peter.ClassAssertion(<br/>ObjectMaxCardinality(1<br/>a:hasPet) a:Peter)Peter has at most one pet.
```

The following maximum cardinality expression contains those individuals that are connected by *a:hasPet* to at most two individuals:

```
ObjectMaxCardinality( 2 a:hasPet )
```

Since *a:Peter* is known to be connected by *a:hasPet* to at most one individual, it is certainly also connected by *a:hasPet* to at most two individuals so, consequently, *a:Peter* is classified as an instance of this class expression.

The example ontology explicitly names only *a:Brian* as being connected by *a:hasPet* from *a:Peter*, so one might expect *a:Peter* to be classified as an instance of the mentioned class expression even without the second axiom. This, however, is not the case due to the open-world semantics. Without the last axiom, it is possible that *a:Peter* is connected by *a:hasPet* to other individuals. The second axiom closes the set of individuals that *a:Peter* is connected to by *a:hasPet*.

Example:

Consider the ontology consisting of the following axioms.

ObjectPropertyAssertion(a:hasDaughter a:Peter a:Meg)	Meg is a daughter of Peter.
ObjectPropertyAssertion(<i>a:hasDaughter a:Peter a:Megan</i>)	Megan is a daughter of Peter.
ClassAssertion(ObjectMaxCardinality(1 <i>a:hasDaughter</i>) <i>a:Peter</i>)	Peter has at most one daughter.
One might expect this ontology to be inconsisten a:Meg and a:Megan are connected to a:Peter be other hand, it says that a:Peter is connected by individual. This ontology, however, is not incons	y a:hasDaughter, but, on the a:hasDaughter to at most one

individual. This ontology, however, is not inconsistent because the semantics of OWL 2 does not make the *unique name assumption* — that is, it does not assume distinct individuals to be necessarily different. For example, the ontology does not explicitly say that *a:Meg* and *a:Megan* are different individuals; therefore, since *a:Peter* can be connected by *a:hasDaughter* to at most one distinct individual, *a:Meg* and *a:Megan* must be the same. This example ontology thus entails the following assertion:

SameIndividual(a:Meg a:Megan)

One can axiomatize the unique name assumption in OWL 2 by explicitly stating that all individuals are different from each other. This can be done by adding the following axiom, which makes the example ontology inconsistent.

DifferentIndividuals(a:Peter	Peter, Meg, and Megan are all
a:Meg a:Megan)	different from each other.

8.3.3 Exact Cardinality

An exact cardinality expression <code>ObjectExactCardinality(n OPE CE)</code> consists of a nonnegative integer n, an object property expression <code>OPE</code>, and a class expression <code>CE</code>, and it contains all those individuals that are connected by <code>OPE</code> to exactly n different individuals that are instances of <code>CE</code>. If <code>CE</code> is missing, it is taken to be *owl:Thing*. Such an expression is actually equivalent to the expression

```
ObjectIntersectionOf( ObjectMinCardinality( n OPE CE )
ObjectMaxCardinality( n OPE CE ) ).
```

ObjectExactCardinality := 'ObjectExactCardinality' '(' nonNegativeInteger ObjectPropertyExpression [ClassExpression] ')' Example:

```
Consider the ontology consisting of the following axioms.
   ObjectPropertyAssertion(
                                         Brian is a pet of Peter.
   a:hasPet a:Peter a:Brian )
   ClassAssertion( a:Dog a:Brian
                                          Brian is a dog.
   )
   ClassAssertion(
       ObjectAllValuesFrom(
   a:hasPet
           ObjectUnionOf(
              ObjectOneOf( a:Brian
   )
                                         Each pet of Peter is either Brian
              ObjectComplementOf(
                                         or it is not a dog.
   a:Dog )
            )
       )
       a:Peter
   )
```

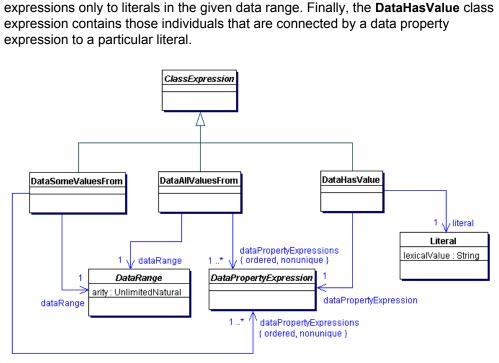
The following exact cardinality expression contains those individuals that are connected by *a:hasPet* to exactly one instance of *a:Dog*; furthermore, *a:Peter* is classified as its instance:

```
ObjectExactCardinality( 1 a:hasPet a:Dog )
```

This is because the first two axioms say that *a:Peter* is connected to *a:Brian* by *a:hasPet* and that *a:Brian* is an instance of *a:Dog*, and the last axiom says that any individual different from *a:Brian* that is connected to *a:Peter* by *a:hasPet* is not an instance of *a:Dog*; hence, *a:Peter* is connected to exactly one instance of *a:Dog* by *a:hasPet*.

8.4 Data Property Restrictions

Class expressions in OWL 2 can be formed by placing restrictions on data property expressions, as shown in Figure 10. These are similar to the restrictions on object property expressions, the main difference being that the expressions for existential and universal quantification allow for *n*-ary data ranges. All data ranges explicitly supported by this specification are unary; however, the provision of *n*-ary data ranges in existential and universal quantification allows OWL 2 tools to support extensions such as value comparisons and, consequently, class expressions such as "individuals whose width is greater than their height". Thus, the **DataSomeValuesFrom** class expression allows for a restricted existential quantification over a list of data property expressions, and it contains those individuals that are connected through the data property expressions to at least one literal in the given data range. The **DataAllValuesFrom** class expression allows for



a restricted universal quantification over a list of data property expressions, and it

contains those individuals that are connected through the data property

Figure 10. Restricting Data Property Expressions in OWL 2

8.4.1 Existential Quantification

An existential class expression <code>DataSomeValuesFrom(DPE1 ... DPEn DR)</code> consists of n data property expressions DPE_i , $1 \le i \le n$, and a data range DR whose arity must be n. Such a class expression contains all those individuals that are connected by DPE_i to literals lt_i , $1 \le i \le n$, such that the tuple (lt_1 , ..., lt_n) is in DR. A class expression of the form DataSomeValuesFrom(DPE DR) can be seen as a syntactic shortcut for the class expression DataMinCardinality(1 DPE DR).



```
DataPropertyAssertion(
  a:hasAge a:Meg
"17"^^xsd:integer )
```

Meg is seventeen years old.

The following existential class expression contains all individuals that are connected by *a:hasAge* to an integer strictly less than 20 so; furthermore, *a:Meg* is classified as its instance:

```
DataSomeValuesFrom( a:hasAge DatatypeRestriction(
   xsd:integer xsd:maxExclusive "20"^^xsd:integer ) )
```

8.4.2 Universal Quantification

A universal class expression <code>DataAllValuesFrom(DPE1...DPEn DR)</code> consists of n data property expressions <code>DPEi</code>, $1 \le i \le n$, and a data range <code>DR</code> whose arity *must* be n. Such a class expression contains all those individuals that are connected by <code>DPEi</code> only to literals <code>lti</code>, $1 \le i \le n$, such that each tuple (<code>lt1</code>, ..., <code>ltn</code>) is in <code>DR</code>. A class expression of the form <code>DataAllValuesFrom(DPE DR)</code> can be seen as a syntactic shortcut for the class expression DataMaxCardinality(0 DPE <code>DataComplementOf(DR)</code>).

DataAllValuesFrom := 'DataAllValuesFrom' '(' DataPropertyExpression { DataPropertyExpression } DataRange ')'

Example:

Consider the ontology consisting of the following axioms.

```
DataPropertyAssertion(
  a:hasZIP _:a1
  "02903"^^xsd:integer)
FunctionalDataProperty(
  a:hasZIP)
```

The ZIP code of _:a1 is the integer 02903.

Each object can have at most one ZIP code.

In United Kingdom and Canada, ZIP codes are strings (i.e., they can contain characters and not just numbers). Hence, one might use the following universal expression to identify those individuals that have only integer ZIP codes (and therefore have non-UK and non-Canadian addresses):

DataAllValuesFrom(a:hasZIP xsd:integer)

The anonymous individual _:a1 is by the first axiom connected by *a:hasZIP* to an integer, and the second axiom ensures that _:a1 is not connected by *a:hasZIP* to

Page 64 of 134

other literals; therefore, _:a1 is classified as an instance of the mentioned class expression.

The last axiom — the one stating that *a:hasZIP* is functional — is critical for the inference from the previous paragraph due to the open-world semantics of OWL 2. Without this axiom, the ontology is not guaranteed to list all literals that _:a1 is connected to by *a:hasZIP*; hence, without this axiom _:a1 would not be classified as an instance of the mentioned class expression.

8.4.3 Literal Value Restriction

A has-value class expression <code>DataHasValue(DPE lt)</code> consists of a data property expression <code>DPE</code> and a literal <code>lt</code>, and it contains all those individuals that are connected by <code>DPE</code> to <code>lt</code>. Each such class expression can be seen as a syntactic shortcut for the class expression <code>DataSomeValuesFrom(DPE DataOneOf(lt))</code>.

```
-----
```

```
DataHasValue := 'DataHasValue' '(' DataPropertyExpression Literal ')'
```

Example:

Consider the ontology consisting of the following axiom.

```
DataPropertyAssertion(
  a:hasAge a:Meg
"17"^^xsd:integer )
```

Meg is seventeen years old.

The following has-value expression contains all individuals that are connected by *a:hasAge* to the integer 17; furthermore, *a:Meg* is classified as its instance:

DataHasValue(a:hasAge "17"^^xsd:integer)

8.5 Data Property Cardinality Restrictions

Class expressions in OWL 2 can be formed by placing restrictions on the cardinality of data property expressions, as shown in Figure 11. These are similar to the restrictions on the cardinality of object property expressions. All cardinality restrictions can be qualified or unqualified: in the former case, the cardinality restriction only applies to literals that are connected by the data property expression and are in the qualifying data range; in the latter case it applies to all literals that are connected by the data property to the

qualified case with the qualifying data range equal to *rdfs:Literal*). The class expressions **DataMinCardinality**, **DataMaxCardinality**, and **DataExactCardinality** contain those individuals that are connected by a data property expression to at least, at most, and exactly a given number of literals in the specified data range, respectively.

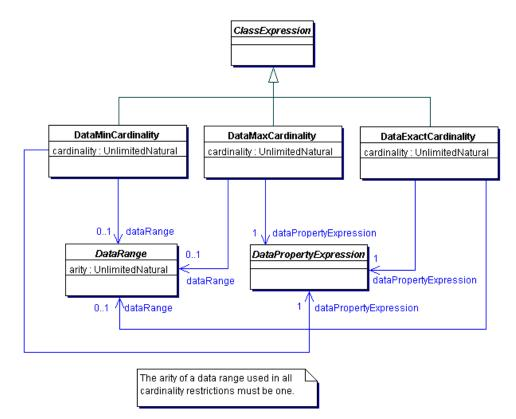


Figure 11. Restricting the Cardinality of Data Property Expressions in OWL 2

8.5.1 Minimum Cardinality

A minimum cardinality expression DataMinCardinality(n DPE DR)consists of a nonnegative integer n, a data property expression DPE, and a unary data range DR, and it contains all those individuals that are connected by DPE to at least n different literals in DR. If DR is not present, it is taken to be *rdfs:Literal*.

```
DataMinCardinality := 'DataMinCardinality' '(' nonNegativeInteger
DataPropertyExpression [ DataRange ] ')'
Example:
```

Consider the ontology consisting of the following axioms.

```
DataPropertyAssertion(
  a:hasName a:Meg "Meg Griffin"
)
DataPropertyAssertion(
  a:hasName a:Meg "Megan
Griffin" )
```

Meg's name is "Meg Griffin".

Meg's name is "Megan Griffin".

The following minimum cardinality expression contains those individuals that are connected by *a:hasName* to at least two different literals:

```
DataMinCardinality( 2 a:hasName )
```

Different string literals are distinct, so "Meg Griffin" and "Megan Griffin" are different; thus, the individual *a:Meg* is classified as an instance of the mentioned class expression.

Note that some datatypes from the OWL 2 datatype map distinguish between equal and identical data values, and that the semantics of cardinality restrictions in OWL 2 is defined with respect to the latter. For an example demonstrating the effects such such a definition, please refer to <u>Section 9.3.6</u>.

8.5.2 Maximum Cardinality

A maximum cardinality expression <code>DataMaxCardinality(n DPE DR)</code> consists of a nonnegative integer n, a data property expression <code>DPE</code>, and a unary data range DR, and it contains all those individuals that are connected by <code>DPE</code> to at most n different literals in DR. If DR is not present, it is taken to be *rdfs:Literal*.

DataMaxCardinality := 'DataMaxCardinality' '(' nonNegativeInteger DataPropertyExpression [DataRange] ')'

Example:

Consider the ontology consisting of the following axiom.

FunctionalDataProperty(
 a:hasName)

Each object can have at most one name.

The following maximum cardinality expression contains those individuals that are connected by *a:hasName* to at most two different literals:

DataMaxCardinality(2 a:hasName)

Since the ontology axiom restricts *a:hasName* to be functional, all individuals in the ontology are instances of this class expression.

Note that some datatypes from the OWL 2 datatype map distinguish between equal and identical data values, and that the semantics of cardinality restrictions in OWL 2 is defined with respect to the latter. For an example demonstrating the effects such such a definition, please refer to <u>Section 9.3.6</u>.

8.5.3 Exact Cardinality

An exact cardinality expression <code>DataExactCardinality(n DPE DR)</code> consists of a nonnegative integer n, a data property expression <code>DPE</code>, and a unary data range <code>DR</code>, and it contains all those individuals that are connected by <code>DPE</code> to exactly n different literals in <code>DR</code>. If <code>DR</code> is not present, it is taken to be *rdfs:Literal*.

```
_____
```

```
DataExactCardinality := 'DataExactCardinality' '('
nonNegativeInteger DataPropertyExpression [ DataRange ] ')'
```

Example:

Consider the ontology consisting of the following axioms.

```
DataPropertyAssertion(
  a:hasName a:Brian "Brian
  Griffin")
FunctionalDataProperty(
  a:hasName)
```

Brian's name is "Brian Griffin".

Each object can have at most one name.

The following exact cardinality expression contains those individuals that are connected by *a:hasName* to exactly one literal:

DataExactCardinality(1 a:hasName)

Since the ontology axiom restricts *a:hasName* to be functional and *a:Brian* is connected by *a:hasName* to "Brian Griffin", it is classified as an instance of this class expression.

Note that some datatypes from the OWL 2 datatype map distinguish between equal and identical data values, and that the semantics of cardinality restrictions in OWL

2 is defined with respect to the latter. For an example demonstrating the effects such such a definition, please refer to <u>Section 9.3.6</u>.

9 Axioms

The main component of an OWL 2 ontology is a set of *axioms* — statements that say what is true in the domain. OWL 2 provides an extensive set of axioms, all of which extend the **Axiom** class in the structural specification. As shown in Figure 12, axioms in OWL 2 can be declarations, axioms about classes, axioms about object or data properties, datatype definitions, keys, assertions (sometimes also called *facts*), and axioms about annotations.

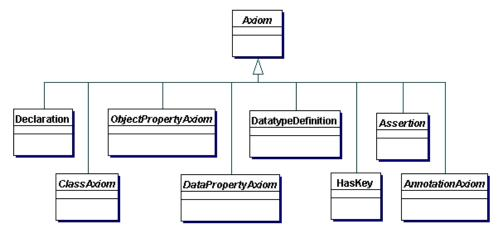


Figure 12. The Axioms of OWL 2

```
Axiom := Declaration | ClassAxiom | ObjectPropertyAxiom |
DataPropertyAxiom | DatatypeDefinition | HasKey | Assertion |
AnnotationAxiom
```

axiomAnnotations := { Annotation }

As shown in Figure 1, OWL 2 axioms can contain axiom annotations, the structure of which is defined in <u>Section 10</u>. Axiom annotations have no effect on the semantics of axioms — that is, they do not affect the logical consequences of OWL 2 ontologies. In contrast, axiom annotations do affect structural equivalence: axioms will not be structurally equivalent if their axiom annotations are not structurally equivalent.

Example:

The following axiom contains a comment that explains the purpose of the axiom.

```
SubClassOf( Annotation( rdfs:comment "Male people are
people." ) a:Man a:Person )
```

Since annotations affect structural equivalence between axioms, the previous axiom is not structurally equivalent with the following axiom, even though these two axioms are semantically equivalent.

```
SubClassOf( a:Man a:Person )
```

9.1 Class Expression Axioms

OWL 2 provides axioms that allow relationships to be established between class expressions, as shown in Figure 13. The **SubClassOf** axiom allows one to state that each instance of one class expression is also an instance of another class expression, and thus to construct a hierarchy of classes. The **EquivalentClasses** axiom allows one to state that several class expressions are equivalent to each other. The **DisjointClasses** axiom allows one to state that several class expressions are pairwise disjoint — that is, that they have no instances in common. Finally, the **DisjointUnion** class expressions and thus to express covering constraints.

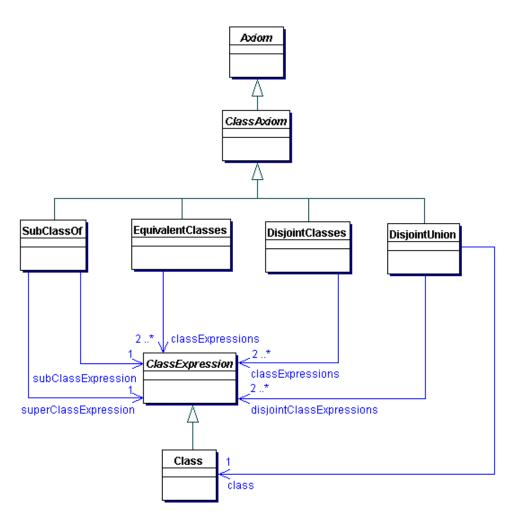


Figure 13. The Class Axioms of OWL 2

ClassAxiom := SubClassOf | EquivalentClasses | DisjointClasses | DisjointUnion

9.1.1 Subclass Axioms

A subclass axiom <code>SubClassOf(CE1 CE2)</code> states that the class expression <code>CE1</code> is a subclass of the class expression <code>CE2</code>. Roughly speaking, this states that <code>CE1</code> is more specific than <code>CE2</code>. Subclass axioms are a fundamental type of axioms in OWL 2 and can be used to construct a class hierarchy. Other kinds of class expression axiom can be seen as syntactic shortcuts for one or more subclass axioms.

SubClassOf := 'SubClassOf' '(' axiomAnnotations subClassExpression superClassExpression ')' subClassExpression := ClassExpression superClassExpression := ClassExpression

Example:

Consider the ontology consisting of the following axioms.

```
SubClassOf( a:Baby a:Child )
SubClassOf( a:Child a:Person )
ClassAssertion( a:Baby
a:Stewie )
```

Each baby is a child. Each child is a person. Stewie is a baby.

Since *a:Stewie* is an instance of *a:Baby*, by the first subclass axiom *a:Stewie* is classified as an instance of *a:Child* as well. Similarly, by the second subclass axiom *a:Stewie* is classified as an instance of *a:Person*. This style of reasoning can be applied to any instance of *a:Baby* and not just *a:Stewie*; therefore, one can conclude that *a:Baby* is a subclass of *a:Person*. In other words, this ontology entails the following axiom:

SubClassOf(a:Baby a:Person)

Example:

Consider the ontology consisting of the following axioms.

```
SubClassOf( a:PersonWithChild
    ObjectSomeValuesFrom(
                                      A person that has a child has
a:hasChild ObjectUnionOf(
                                      either at least one boy or a girl.
a:Boy a:Girl ) )
)
SubClassOf( a:Boy a:Child )
                                      Each boy is a child.
SubClassOf( a:Girl a:Child )
                                      Each girl is a child.
SubClassOf(
ObjectSomeValuesFrom(
                                      If some object has a child, then
a:hasChild a:Child ) a:Parent
                                      this object is a parent.
)
```

The first axiom states that each instance of *a:PersonWithChild* is connected to an individual that is an instance of either *a:Boy* or *a:Girl*. (Because of the open-world semantics of OWL 2, this does not mean that there must be only one such individual or that all such individuals must be instances of either *a:Boy* or of *a:Girl*.) Furthermore, each instance of *a:Boy* or *a:Girl* is an instance of *a:Child*.

Finally, the last axiom says that all individuals that are connected by *a:hasChild* to an instance of *a:Child* are instances of *a:Parent*. Since this reasoning holds for each instance of *a:PersonWithChild*, each such instance is also an instance of *a:Parent*. In other words, this ontology entails the following axiom:

```
SubClassOf( a:PersonWithChild a:Parent )
```

9.1.2 Equivalent Classes

An equivalent classes axiom <code>EquivalentClasses(CE1...CEn)</code> states that all of the class expressions CE_i , $1 \le i \le n$, are semantically equivalent to each other. This axiom allows one to use each CE_i as a synonym for each CE_j — that is, in any expression in the ontology containing such an axiom, CE_i can be replaced with CE_j without affecting the meaning of the ontology. An axiom EquivalentClasses(CE1 CE2) is equivalent to the following two axioms:

```
SubClassOf( CE_1 CE_2 )
SubClassOf( CE_2 CE_1 )
```

Axioms of the form <code>EquivalentClasses(CCE)</code>, where <code>C</code> is a class and <code>CE</code> is a class expression, are often called *definitions*, because they define the class <code>C</code> in terms of the class expression <code>CE</code>.

EquivalentClasses := 'EquivalentClasses' '(' axiomAnnotations
ClassExpression ClassExpression { ClassExpression } ')'

Example:

Consider the ontology consisting of the following axioms.

```
EquivalentClasses( a:Boy

ObjectIntersectionOf( a:Child

a:Man ) )

ClassAssertion( a:Child

a:Chris )

ClassAssertion( a:Man a:Chris

)

ClassAssertion( a:Boy a:Stewie

)

Stewie is a boy.
```

The first axiom defines the class *a:Boy* as an intersection of the classes *a:Child* and *a:Man*; thus, the instances of *a:Boy* are exactly those instances that are both

an instance of *a:Child* and an instance of *a:Man*. Such a definition consists of two directions. The first direction implies that each instance of *a:Child* and *a:Man* is an instance of *a:Boy*; since *a:Chris* satisfies these two conditions, it is classified as an instance of *a:Boy*. The second direction implies that each *a:Boy* is an instance of *a:Child* and of *a:Man*; thus, *a:Stewie* is classified as an instance of *a:Boy*.

Example:

Consider the ontology consisting of the following axioms.

```
EquivalentClasses (
                                     A mongrel owner has a pet that
a:MongrelOwner
ObjectSomeValuesFrom( a:hasPet
                                     is a mongrel.
a:Mongrel ) )
EquivalentClasses( a:DogOwner
                                     A dog owner has a pet that is a
ObjectSomeValuesFrom( a:hasPet
                                     dog.
a:Dog ) )
SubClassOf( a:Mongrel a:Dog )
                                     Each mongrel is a dog.
ClassAssertion( a:MongrelOwner
                                     Peter is a mongrel owner.
a:Peter )
```

By the first axiom, each instance x of *a:MongrelOwner* must be connected via *a:hasPet* to an instance of *a:Mongrel*; by the third axiom, this individual is an instance of *a:Dog*; thus, by the second axiom, x is an instance of *a:DogOwner*. In other words, this ontology entails the following axiom:

```
SubClassOf( a:MongrelOwner a:DogOwner )
```

By the fourth axiom, *a:Peter* is then classified as an instance of *a:DogOwner*.

9.1.3 Disjoint Classes

A disjoint classes axiom <code>DisjointClasses(CE1...CEn)</code> states that all of the class expressions <code>CEi</code>, $1 \le i \le n$, are pairwise disjoint; that is, no individual can be at the same time an instance of both <code>CEi</code> and <code>CEj</code> for $i \ne j$. An axiom <code>DisjointClasses(CE1 CE2)</code> is equivalent to the following axiom:

```
SubClassOf( \mbox{CE}_1 ObjectComplementOf( \mbox{CE}_2 ) )
```

DisjointClasses := 'DisjointClasses' '(' axiomAnnotations
ClassExpression ClassExpression { ClassExpression } ')'

Example:

Consider the ontology consisting of the following axioms.

```
DisjointClasses( a:Boy a:Girl
)
ClassAssertion( a:Boy a:Stewie
)
Nothing can be both a boy and
a girl.
Stewie is a boy.
```

The axioms in this ontology imply that *a:Stewie* can be classified as an instance of the following class expression:

```
ObjectComplementOf( a:Girl )
```

Furthermore, if the ontology were extended with the following assertion, the ontology would become inconsistent:

```
ClassAssertion( a:Girl a:Stewie )
```

9.1.4 Disjoint Union of Class Expressions

A disjoint union axiom DisjointUnion (C CE₁ ... CE_n) states that a class C is a disjoint union of the class expressions CE_i, $1 \le i \le n$, all of which are pairwise disjoint. Such axioms are sometimes referred to as *covering* axioms, as they state that the extensions of all CE_i exactly cover the extension of C. Thus, each instance of C is an instance of exactly one CE_i, and each instance of CE_i is an instance of C. Each such axiom can be seen as a syntactic shortcut for the following two axioms:

```
EquivalentClasses( C ObjectUnionOf( \text{CE}_1 ... \text{CE}_n ) ) 
 DisjointClasses( \text{CE}_1 ... \text{CE}_n )
```

```
DisjointUnion := 'DisjointUnion' '(' axiomAnnotations Class
disjointClassExpressions ')'
disjointClassExpressions := ClassExpression ClassExpression {
ClassExpression }
```

Example:

Consider the ontology consisting of the following axioms.

```
DisjointUnion( a:Child a:Boy
a:Girl )
```

```
ClassAssertion( a:Child
a:Stewie )
ClassAssertion(
ObjectComplementOf( a:Girl )
a:Stewie )
```

Each child is either a boy or a girl, each boy is a child, each girl is a child, and nothing can be both a boy and a girl.

Stewie is a child.

Stewie is not a girl.

By the first two axioms, a:Stewie is either an instance of a:Boy or a:Girl. The last assertion eliminates the second possibility, so a:Stewie is classified as an instance of *a:Boy*.

9.2 Object Property Axioms

OWL 2 provides axioms that can be used to characterize and establish relationships between object property expressions. For clarity, the structure of these axioms is shown in two separate figures, Figure 14 and Figure 15. The SubObjectPropertyOf axiom allows one to state that the extension of one object property expression is included in the extension of another object property expression. The EquivalentObjectProperties axiom allows one to state that the extensions of several object property expressions are the same. The DisjointObjectProperties axiom allows one to state that the extensions of several object property expressions are pairwise disjoint — that is, that they do not share pairs of connected individuals. The InverseObjectProperties axiom can be used to state that two object property expressions are the inverse of each other. The ObjectPropertyDomain and ObjectPropertyRange axioms can be used to restrict the first and the second individual, respectively, connected by an object property expression to be instances of the specified class expression.

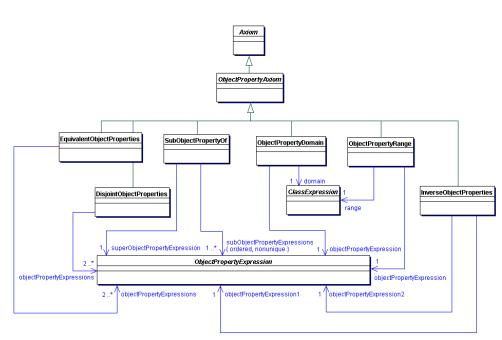


Figure 14. Object Property Axioms in OWL 2, Part I

The **FunctionalObjectProperty** axiom allows one to state that an object property expression is functional — that is, that each individual can have at most one outgoing connection of the specified object property expression. The **InverseFunctionalObjectProperty** axiom allows one to state that an object property expression is inverse-functional — that is, that each individual can have at most one incoming connection of the specified object property expression. Finally, the **ReflexiveObjectProperty**, **IrreflexiveObjectProperty**, **SymmetricObjectProperty**, **AsymmetricObjectProperty**, and **TransitiveObjectProperty** axioms allow one to state that an object property expression is reflexive, irreflexive, symmetric, asymmetric, or transitive, respectively.

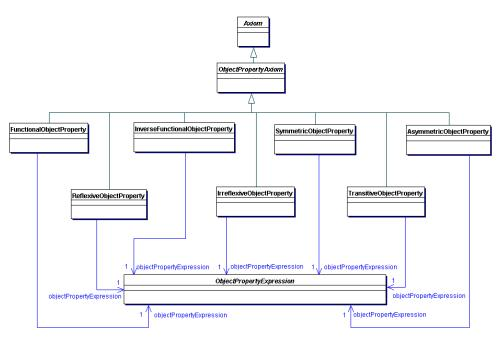


Figure 15. Axioms Defining Characteristics of Object Properties in OWL 2, Part II

ObjectPropertyAxiom :=
SubObjectPropertyOf EquivalentObjectProperties
DisjointObjectProperties InverseObjectProperties
ObjectPropertyDomain ObjectPropertyRange
FunctionalObjectProperty InverseFunctionalObjectProperty
ReflexiveObjectProperty IrreflexiveObjectProperty
SymmetricObjectProperty AsymmetricObjectProperty
TransitiveObjectProperty

9.2.1 Object Subproperties

Object subproperty axioms are analogous to subclass axioms, and they come in two forms.

The basic form is <code>SubObjectPropertyOf(OPE1OPE2)</code>. This axiom states that the object property expression <code>OPE1</code> is a subproperty of the object property expression <code>OPE2</code> — that is, if an individual x is connected by <code>OPE1</code> to an individual y, then x is also connected by <code>OPE2</code> to y.

The more complex form is SubObjectPropertyOf (<code>ObjectPropertyChain(OPE1 ... OPEn)</code> OPE). This axiom states that, if an individual x is connected by a sequence of object property expressions OPE_1 , ..., OPE_n with an individual y,

then x is also connected with y by the object property expression OPE. Such axioms are also known as *complex role inclusions* [SRO/Q].

```
SubObjectPropertyOf := 'SubObjectPropertyOf' '('
axiomAnnotations subObjectPropertyExpression
superObjectPropertyExpression ')'
subObjectPropertyExpression := ObjectPropertyExpression |
propertyExpressionChain := 'ObjectPropertyChain' '('
ObjectPropertyExpression ObjectPropertyExpression {
    ObjectPropertyExpression } ')'
superObjectPropertyExpression := ObjectPropertyExpression
```

Example:

Consider the ontology consisting of the following axioms.

SubObjectPropertyOf(a:hasDog	Having a dog implies having a
a:hasPet)	pet.
ObjectPropertyAssertion(Brian is a dog of Peter.
a:hasDog a:Peter a:Brian)	bhan is a dog of reter.

Since *a:hasDog* is a subproperty of *a:hasPet*, each tuple of individuals connected by the former property expression is also connected by the latter property expression. Therefore, this ontology entails that *a:Peter* is connected to *a:Brian* by *a:hasPet*; that is, the ontology entails the following assertion:

```
ObjectPropertyAssertion( a:hasPet a:Peter a:Brian )
```

Example:

Consider the ontology consisting of the following axioms.

```
SubObjectPropertyOf(ObjectPropertyChain(The sister of someone's mothera:hasMother a:hasSister)is that person's aunt.a:hasAunt)ObjectPropertyAssertion(a:hasMother a:Stewie a:Lois)Lois is the mother of Stewie.ObjectPropertyAssertion(Carol is a sister of Lois.
```

The axioms in this ontology imply that *a:Stewie* is connected by *a:hasAunt* with *a:Carol*; that is, the ontology entails the following assertion:

ObjectPropertyAssertion(*a:hasAunt a:Stewie a:Carol*)

9.2.2 Equivalent Object Properties

An equivalent object properties axiom <code>EquivalentObjectProperties(OPE1...OPEn)</code> states that all of the object property expressions <code>OPEi, 1 \leq i \leq n</code>, are semantically equivalent to each other. This axiom allows one to use each <code>OPEi</code> as a synonym for each <code>OPEj</code> — that is, in any expression in the ontology containing such an axiom, <code>OPEi</code> can be replaced with <code>OPEj</code> without affecting the meaning of the ontology. The axiom <code>EquivalentObjectProperties(OPE1)</code> is equivalent to the following two axioms:

```
SubObjectPropertyOf( \mbox{OPE}_1\ \mbox{OPE}_2 ) SubObjectPropertyOf( \mbox{OPE}_2\ \mbox{OPE}_1 )
```

EquivalentObjectProperties := 'EquivalentObjectProperties' '('
axiomAnnotations ObjectPropertyExpression ObjectPropertyExpression {
 ObjectPropertyExpression } ')'

Example:

Consider the ontology consisting of the following axioms.

```
EquivalentObjectProperties(
 a:hasBrother a:hasMaleSibling
)
ObjectPropertyAssertion(
 a:hasBrother a:Chris a:Stewie
)
ObjectPropertyAssertion(
 a:hasMaleSibling a:Stewie
 a:Chris )
Having a brother is the same as
having a male sibling.
Stewie is a brother of Chris.
Chris is a male sibling of
Stewie.
```

Since *a:hasBrother* and *a:hasMaleSibling* are equivalent properties, this ontology entails that *a:Chris* is connected by *a:hasMaleSibling* with *a:Stewie* — that is, it entails the following assertion:

```
ObjectPropertyAssertion( a:hasMaleSibling a:Chris
a:Stewie )
```

Furthermore, the ontology also entails that that *a:Stewie* is connected by *a:hasBrother* with *a:Chris* — that is, it entails the following assertion:

ObjectPropertyAssertion(a:hasBrother	a:Stewie	a:Chris	

9.2.3 Disjoint Object Properties

A disjoint object properties axiom DisjointObjectProperties ($OPE_1 \dots OPE_n$) states that all of the object property expressions OPE_i , $1 \le i \le n$, are pairwise disjoint; that is, no individual x can be connected to an individual y by both OPE_i and OPE_j for $i \ne j$.

DisjointObjectProperties := 'DisjointObjectProperties' '('
axiomAnnotations ObjectPropertyExpression ObjectPropertyExpression {
 ObjectPropertyExpression } ')'

Example:

Consider the ontology consisting of the following axioms.

```
DisjointObjectProperties(

a:hasFather a:hasMother)

ObjectPropertyAssertion(

a:hasFather a:Stewie a:Peter)

ObjectPropertyAssertion(

a:hasMother a:Stewie a:Lois)
```

```
Fatherhood is disjoint with motherhood.
Peter is Stewie's father.
```

Lois is the mother of Stewie.

In this ontology, the disjointness axiom is satisfied. If, however, one were to add the following assertion, the disjointness axiom would be invalidated and the ontology would become inconsistent:

```
ObjectPropertyAssertion( a:hasMother a:Stewie a:Peter
)
```

9.2.4 Inverse Object Properties

An inverse object properties axiom <code>InverseObjectProperties(OPE1 OPE2)</code>) states that the object property expression <code>OPE1</code> is an inverse of the object property expression <code>OPE2</code>. Thus, if an individual x is connected by <code>OPE1</code> to an individual y, then y is also connected by <code>OPE2</code> to x, and vice versa. Each such axiom can be seen as a syntactic shortcut for the following axiom:

EquivalentObjectProperties ($OPE_1 ObjectInverseOf(OPE_2)$)

InverseObjectProperties := 'InverseObjectProperties' '('
axiomAnnotations ObjectPropertyExpression ObjectPropertyExpression
')'

Example:

Consider the ontology consisting of the following axioms.

```
InverseObjectProperties(

a:hasFather a:fatherOf)

ObjectPropertyAssertion(

a:hasFather a:Stewie a:Peter)

ObjectPropertyAssertion(

a:fatherOf a:Peter a:Chris)

Having a father is the opposite

of being a father of someone.

Peter is Stewie's father.

Peter is Chris's father.
```

This ontology entails that *a:Peter* is connected by *a:fatherOf* with *a:Stewie* — that is, it entails the following assertion:

```
ObjectPropertyAssertion( a:fatherOf a:Peter a:Stewie )
```

Furthermore, the ontology also entails that *a:Chris* is connected by *a:hasFather* with *a:Peter* — that is, it entails the following assertion:

ObjectPropertyAssertion(a:hasFather a:Chris a:Peter)

9.2.5 Object Property Domain

An object property domain axiom <code>ObjectPropertyDomain(OPE CE)</code> states that the domain of the object property expression <code>OPE</code> is the class expression <code>CE</code>—that is, if an individual <code>x</code> is connected by <code>OPE</code> with some other individual, then <code>x</code> is an instance of <code>CE</code>. Each such axiom can be seen as a syntactic shortcut for the following axiom:

SubClassOf(ObjectSomeValuesFrom(OPE owl:Thing) CE)

```
ObjectPropertyDomain := 'ObjectPropertyDomain' '('
axiomAnnotations ObjectPropertyExpression ClassExpression ')'
```

Example:

ObjectPropertyDomain(a:hasDog a:Person) ObjectPropertyAssertion(a:hasDog a:Peter a:Brian)

Only people can own dogs.

Brian is a dog of Peter.

By the first axiom, each individual that has an outgoing *a:hasDog* connection must be an instance of *a:Person*. Therefore, *a:Peter* can be classified as an instance of *a:Person*; that is, this ontology entails the following assertion:

ClassAssertion(a:Person a:Peter)

Domain axioms in OWL 2 have a standard first-order semantics that is somewhat different from the semantics of such axioms in databases and objectoriented systems, where such axioms are interpreted as checks. The domain axiom from the example ontology would in such systems be interpreted as a *constraint* saying that *a:hasDog* can point only from individuals that are known to be instances of *a:Person*; furthermore, since the example ontology does not explicitly state that *a:Peter* is an instance of *a:Person*, one might expect the domain constraint to be invalidated. This, however, is not the case in OWL 2: as shown in the previous paragraph, the missing type is *inferred* from the domain constraint.

9.2.6 Object Property Range

An object property range axiom <code>ObjectPropertyRange(OPE CE)</code> states that the range of the object property expression <code>OPE</code> is the class expression <code>CE</code> — that is, if some individual is connected by <code>OPE</code> with an individual x, then x is an instance of <code>CE</code>. Each such axiom can be seen as a syntactic shortcut for the following axiom:

```
SubClassOf( owl:Thing ObjectAllValuesFrom( OPE CE ) )
```

ObjectPropertyRange := 'ObjectPropertyRange' '('
axiomAnnotations ObjectPropertyExpression ClassExpression ')'

Example:

ObjectPropertyRange(The range of the <i>a:hasDog</i> property is the class <i>a:Dog</i> .
ObjectPropertyAssertion(a:hasDog a:Peter a:Brian)	Brian is a dog of Peter.

By the first axiom, each individual that has an incoming *a:hasDog* connection must be an instance of a:Dog. Therefore, a:Brian can be classified as an instance of a:Dog; that is, this ontology entails the following assertion:

```
ClassAssertion( a:Dog a:Brian )
```

Range axioms in OWL 2 have a standard first-order semantics that is somewhat different from the semantics of such axioms in databases and object-oriented systems, where such axioms are interpreted as checks. The range axiom from the example ontology would in such systems be interpreted as a constraint saying that a:hasDog can point only to individuals that are known to be instances of a:Dog; furthermore, since the example ontology does not explicitly state that a:Brian is an instance of a:Dog, one might expect the range constraint to be invalidated. This, however, is not the case in OWL 2: as shown in the previous paragraph, the missing type is *inferred* from the range constraint.

9.2.7 Functional Object Properties

An object property functionality axiom FunctionalObjectProperty (OPE) states that the object property expression OPE is functional — that is, for each individual x, there can be at most one distinct individual y such that x is connected by OPE to y. Each such axiom can be seen as a syntactic shortcut for the following axiom:

SubClassOf(owl:Thing ObjectMaxCardinality(1 OPE))

```
FunctionalObjectProperty := 'FunctionalObjectProperty' '('
axiomAnnotations ObjectPropertyExpression ') '
```

Example:

```
FunctionalObjectProperty(
                                Each object can have at most
a:hasFather )
                                one father.
ObjectPropertyAssertion(
                                Peter is Stewie's father.
a:hasFather a:Stewie a:Peter )
ObjectPropertyAssertion(
a:hasFather a:Stewie
                                Peter Griffin is Stewie's father.
a:Peter Griffin )
                 _____
```

By the first axiom, *a:hasFather* can point from *a:Stewie* to at most one distinct individual, so *a:Peter* and *a:Peter_Griffin* must be equal; that is, this ontology entails the following assertion:

```
SameIndividual( a:Peter a:Peter_Griffin )
```

One might expect the previous ontology to be inconsistent, since the *a:hasFather* property points to two different values for *a:Stewie*. OWL 2, however, does not make the unique name assumption, so *a:Peter* and *a:Peter_Griffin* are not necessarily distinct individuals. If the ontology were extended with the following assertion, then it would indeed become inconsistent:

DifferentIndividuals(a:Peter a:Peter_Griffin)

9.2.8 Inverse-Functional Object Properties

```
An object property inverse functionality axiom
```

InverseFunctionalObjectProperty (<code>OPE</code>) states that the object property expression <code>OPE</code> is inverse-functional — that is, for each individual x, there can be at most one individual y such that y is connected by <code>OPE</code> with x. Each such axiom can be seen as a syntactic shortcut for the following axiom:

```
SubClassOf( owl:Thing ObjectMaxCardinality( 1
ObjectInverseOf( OPE ) ) )
```

```
InverseFunctionalObjectProperty :=
'InverseFunctionalObjectProperty' '(' axiomAnnotations
ObjectPropertyExpression ')'
```

Example:

```
InverseFunctionalObjectProperty(

a:fatherOf)

ObjectPropertyAssertion(

a:fatherOf a:Peter a:Stewie)

ObjectPropertyAssertion(

a:fatherOf a:Peter_Griffin

a:Stewie)

Each object can have at most

one father.

Peter is Stewie's father.

Peter Griffin is Stewie's

father.
```

By the first axiom, at most one distinct individual can point by *a:fatherOf* to *a:Stewie*, so *a:Peter* and *a:Peter_Griffin* must be equal; that is, this ontology entails the following assertion:

```
SameIndividual( a:Peter a:Peter Griffin )
```

One might expect the previous ontology to be inconsistent, since there are two individuals that *a:Stewie* is connected to by *a:fatherOf*. OWL 2, however, does not make the unique name assumption, so *a:Peter* and *a:Peter_Griffin* are not necessarily distinct individuals. If the ontology were extended with the following assertion, then it would indeed become inconsistent:

```
DifferentIndividuals( a:Peter a:Peter_Griffin )
```

9.2.9 Reflexive Object Properties

An object property reflexivity axiom <code>ReflexiveObjectProperty(OPE)</code> states that the object property expression <code>OPE</code> is reflexive — that is, each individual is connected by <code>OPE</code> to itself. Each such axiom can be seen as a syntactic shortcut for the following axiom:

```
SubClassOf( owl:Thing ObjectHasSelf( OPE ) )
```

```
ReflexiveObjectProperty := 'ReflexiveObjectProperty' '('
axiomAnnotations ObjectPropertyExpression ')'
```

Example:

Consider the ontology consisting of the following axioms.

```
ReflexiveObjectProperty(
  a:knows )
ClassAssertion( a:Person
  a:Peter )
```

Everybody knows themselves.

Peter is a person.

By the first axiom, *a:Peter* must be connected by *a:knows* to itself; that is, this ontology entails the following assertion:

```
ObjectPropertyAssertion( a:knows a:Peter a:Peter )
```

9.2.10 Irreflexive Object Properties

An object property irreflexivity axiom IrreflexiveObjectProperty (OPE) states that the object property expression OPE is irreflexive — that is, no individual is connected by OPE to itself. Each such axiom can be seen as a syntactic shortcut for the following axiom:

```
SubClassOf( ObjectHasSelf( OPE ) owl:Nothing )
```

```
IrreflexiveObjectProperty := 'IrreflexiveObjectProperty' '('
axiomAnnotations ObjectPropertyExpression ') '
```

Example:

Consider the ontology consisting of the following axioms.

```
IrreflexiveObjectProperty( Nobody can be married to
a:marriedTo )
```

themselves.

If this ontology were extended with the following assertion, the irreflexivity axiom would be contradicted and the ontology would become inconsistent:

ObjectPropertyAssertion(a:marriedTo a:Peter a:Peter)

9.2.11 Symmetric Object Properties

An object property symmetry axiom SymmetricObjectProperty (OPE) states that the object property expression OPE is symmetric — that is, if an individual x is connected by OPE to an individual y, then y is also connected by OPE to x. Each such axiom can be seen as a syntactic shortcut for the following axiom:

```
SubObjectPropertyOf( OPE ObjectInverseOf( OPE ) )
```

```
SymmetricObjectProperty := 'SymmetricObjectProperty' '('
axiomAnnotations ObjectPropertyExpression ') '
```

Example:

```
_____
SymmetricObjectProperty(
a:friend )
                       friend of x.
ObjectPropertyAssertion(
a:friend a:Peter a:Brian )
```

If x is a friend of y, then y is a

Brian is a friend of Peter.

Since *a:friend* is symmetric, *a:Peter* must be connected by *a:friend* to *a:Brian*; that is, this ontology entails the following assertion:

```
ObjectPropertyAssertion( a:friend a:Brian a:Peter )
```

9.2.12 Asymmetric Object Properties

An object property asymmetry axiom AsymmetricObjectProperty (OPE) states that the object property expression OPE is asymmetric - that is, if an individual x is connected by OPE to an individual y, then y cannot be connected by OPE to x.

AsymmetricObjectProperty := 'AsymmetricObjectProperty' '(' axiomAnnotations ObjectPropertyExpression ') '

Example:

Consider the ontology consisting of the following axioms.

```
AsymmetricObjectProperty ( If x is a parent of y, then y is not
a:parentOf )
ObjectPropertyAssertion(
a:parentOf a:Peter a:Stewie )
```

a parent of x.

Peter is a parent of Stewie.

If this ontology were extended with the following assertion, the asymmetry axiom would be invalidated and the ontology would become inconsistent:

ObjectPropertyAssertion(*a:parentOf a:Stewie a:Peter*)

9.2.13 Transitive Object Properties

An object property transitivity axiom TransitiveObjectProperty (OPE) states that the object property expression OPE is transitive — that is, if an individual x is connected by OPE to an individual y that is connected by OPE to an individual z, then x is also connected by OPE to z. Each such axiom can be seen as a syntactic shortcut for the following axiom:

SubObjectPropertyOf(ObjectPropertyChain(OPE OPE)OPE) TransitiveObjectProperty := 'TransitiveObjectProperty' '(' axiomAnnotations ObjectPropertyExpression ')' Example: Consider the ontology consisting of the following axioms. TransitiveObjectProperty(a:ancestorOf) ObjectPropertyAssertion(

a:ancestorOf a:Carter a:Lois) Carter is an ancestor of Lois.

Lois is an ancestor of Meg.

Since *a:ancestorOf* is transitive, *a:Carter* must be connected by *a:ancestorOf* to *a:Meg* &mdsah; that is, this ontology entails the following assertion:

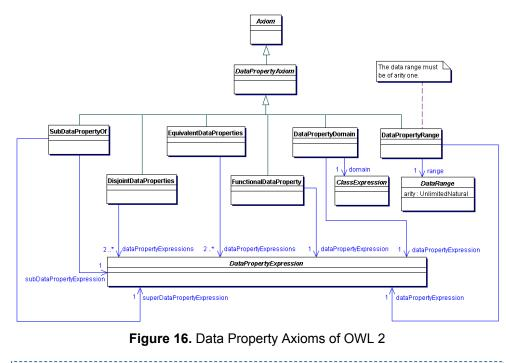
ObjectPropertyAssertion(a:ancestorOf a:Carter a:Meg)

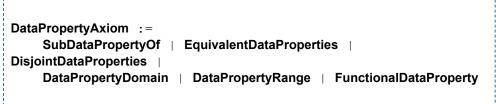
9.3 Data Property Axioms

ObjectPropertyAssertion(

a:ancestorOf a:Lois a:Meg)

OWL 2 also provides for data property axioms. Their structure is similar to object property axioms, as shown in Figure 16. The **SubDataPropertyOf** axiom allows one to state that the extension of one data property expression is included in the extension of another data property expression. The **EquivalentDataProperties** allows one to state that several data property expressions have the same extension. The **DisjointDataProperties** axiom allows one to state that the extensions of several data property expressions are disjoint with each other — that is, they do not share individual–literal pairs. The **DataPropertyDomain** axiom can be used to restrict individuals connected by a property expression to be instances of the specified class; similarly, the **DataPropertyRange** axiom can be used to restrict the literals pointed to by a property expression to be in the specified unary data range. Finally, the **FunctionalDataProperty** axiom allows one to state that a data property expression is functional — that is, that each individual can have at most one outgoing connection of the specified data property expression.





9.3.1 Data Subproperties

A data subproperty axiom <code>SubDataPropertyOf(DPE1DPE2)</code> states that the data property expression <code>DPE1</code> is a subproperty of the data property expression <code>DPE2</code>—that is, if an individual x is connected by <code>DPE1</code> to a literal y, then x is connected by <code>DPE2</code> to y as well.

SubDataPropertyOf := 'SubDataPropertyOf' '(' axiomAnnotations subDataPropertyExpression superDataPropertyExpression ')' subDataPropertyExpression := DataPropertyExpression superDataPropertyExpression := DataPropertyExpression Example:

Consider the ontology consisting of the following axioms.

```
SubDataPropertyOf (
a:hasLastName a:hasName )
DataPropertyAssertion(
a:hasLastName a:Peter
"Griffin" )
```

A last name of someone is his/ her name as well.

Peter's last name is "Griffin".

Since a:hasLastName is a subproperty of a:hasName, each individual connected by the former property to a literal is also connected by the latter property to the same literal. Therefore, this ontology entails that a:Peter is connected to "Griffin" through a:hasName; that is, the ontology entails the following assertion:

DataPropertyAssertion(a:hasName a:Peter "Griffin")

9.3.2 Equivalent Data Properties

An equivalent data properties axiom EquivalentDataProperties (DPE1 ... DPE_n) states that all the data property expressions DPE_i, $1 \le i \le n$, are semantically equivalent to each other. This axiom allows one to use each DPEi as a synonym for each DPE1 — that is, in any expression in the ontology containing such an axiom, DPE_i can be replaced with DPE_i without affecting the meaning of the ontology. The axiom EquivalentDataProperties ($DPE_1 DPE_2$) can be seen as a syntactic shortcut for the following axiom:

```
SubDataPropertyOf( DPE1 DPE2 )
\texttt{SubDataPropertyOf}(\ \texttt{DPE}_2\ \texttt{DPE}_1 )
```

EquivalentDataProperties := 'EquivalentDataProperties' '(' axiomAnnotations DataPropertyExpression DataPropertyExpression { DataPropertyExpression } ')'

Example:

Consider the ontology consisting of the following axioms.

```
EquivalentDataProperties ( a:hasName and a:seLlama (in
a:hasName a:seLlama )
DataPropertyAssertion(
a:hasName a:Meg "Meg Griffin"
)
```

Spanish) are synonyms.

Meg's name is "Meg Griffin".

DataPropertyAssertion(
 a:seLlama a:Meg "Megan
 Griffin")

Meg's name is "Megan Griffin".

Since *a:hasName* and *a:seLlama* are equivalent properties, this ontology entails that *a:Meg* is connected by *a:seLlama* with "Meg Griffin" — that is, it entails the following assertion:

```
DataPropertyAssertion( a:seLlama a:Meg "Meg Griffin" )
```

Furthermore, the ontology also entails that *a:Meg* is also connected by *a:hasName* with "Megan Griffin" — that is, it entails the following assertion:

```
DataPropertyAssertion( a:hasName a:Meg "Megan Griffin"
)
```

9.3.3 Disjoint Data Properties

A disjoint data properties axiom <code>DisjointDataProperties(DPE1...DPEn)</code>) states that all of the data property expressions <code>DPEi</code>, $1 \le i \le n$, are pairwise disjoint; that is, no individual x can be connected to a literal y by both <code>DPEi</code> and <code>DPEj</code> for $i \ne j$.

DisjointDataProperties := 'DisjointDataProperties' '('
axiomAnnotations DataPropertyExpression DataPropertyExpression {
 DataPropertyExpression } ')'

Example:

Consider the ontology consisting of the following axioms.

DisjointDataProperties(
 a:hasName a:hasAddress)
DataPropertyAssertion(
 a:hasName a:Peter "Peter
Griffin")
DataPropertyAssertion(
 a:hasAddress a:Peter "Quahog,
Rhode Island")

Someone's name must be different from his address.

Peter's name is "Peter Griffin".

Peter's address is "Quahog, Rhode Island".

In this ontology, the disjointness axiom is satisfied. If, however, one were to add the following assertion, the disjointness axiom would be invalidated and the ontology would become inconsistent:

```
DataPropertyAssertion( a:hasAddress a:Peter "Peter Griffin" )
```

9.3.4 Data Property Domain

A data property domain axiom DataPropertyDomain (DPE CE) states that the domain of the data property expression DPE is the class expression CE — that is, if an individual x is connected by DPE with some literal, then x is an instance of CE. Each such axiom can be seen as a syntactic shortcut for the following axiom:

```
SubClassOf( DataSomeValuesFrom( DPE rdfs:Literal) CE )
```

DataPropertyDomain := 'DataPropertyDomain' '(' axiomAnnotations
DataPropertyExpression ClassExpression ')'

Example:

Consider the ontology consisting of the following axioms.

```
DataPropertyDomain( a:hasName
a:Person )
DataPropertyAssertion(
a:hasName a:Peter "Peter
Griffin" )
```

Only people can have names.

Peter's name is "Peter Griffin".

By the first axiom, each individual that has an outgoing *a:hasName* connection must be an instance of *a:Person*. Therefore, *a:Peter* can be classified as an instance of *a:Person* — that is, this ontology entails the following assertion:

```
ClassAssertion( a:Person a:Peter )
```

Domain axioms in OWL 2 have a standard first-order semantics that is somewhat different from the semantics of such axioms in databases and objectoriented systems, where such axioms are interpreted as checks. Thus, the domain axiom from the example ontology would in such systems be interpreted as a *constraint* saying that *a:hasName* can point only from individuals that are known to be instances of *a:Person*; furthermore, since the example ontology does not explicitly state that *a:Peter* is an instance of *a:Person*, one might expect the domain constraint to be invalidated. This, however, is not the case in OWL 2: as shown in the previous paragraph, the missing type is *inferred* from the domain constraint.

9.3.5 Data Property Range

A data property range axiom <code>DataPropertyRange(DPE DR)</code> states that the range of the data property expression <code>DPE</code> is the data range <code>DR</code>— that is, if some individual is connected by <code>DPE</code> with a literal x, then x is in <code>DR</code>. The arity of <code>DR</code> must be one. Each such axiom can be seen as a syntactic shortcut for the following axiom:

```
SubClassOf( owl:Thing DataAllValuesFrom( DPE DR ) )
```

DataPropertyRange := 'DataPropertyRange' '(' axiomAnnotations
DataPropertyExpression DataRange ')'

Example:

Consider the ontology consisting of the following axioms.

```
DataPropertyRange( a:hasName
xsd:string )
DataPropertyAssertion(
a:hasName a:Peter "Peter
Griffin" )
```

The range of the *a:hasName* property is *xsd:string*.

Peter's name is "Peter Griffin".

By the first axiom, each literal that has an incoming *a:hasName* link must be in *xsd:string*. In the example ontology, this axiom is satisfied. If, however, the ontology were extended with the following assertion, then the range axiom would imply that the literal "42"^^*xsd:integer* is in *xsd:string*, which is a contradiction and the ontology would become inconsistent:

```
DataPropertyAssertion( a:hasName a:Peter
"42"^^xsd:integer )
```

9.3.6 Functional Data Properties

A data property functionality axiom <code>FunctionalDataProperty(DPE)</code> states that the data property expression <code>DPE</code> is functional — that is, for each individual x, there can be at most one distinct literal y such that x is connected by <code>DPE</code> with y. Each such axiom can be seen as a syntactic shortcut for the following axiom:

```
SubClassOf( owl:Thing DataMaxCardinality( 1 DPE ) )
```

FunctionalDataProperty := 'FunctionalDataProperty' '('
axiomAnnotations DataPropertyExpression ')'

Example:

Consider the ontology consisting of the following axioms.

```
FunctionalDataProperty(
a:hasAge )
DataPropertyAssertion(
a:hasAge a:Meg
"17"^^xsd:integer )
```

Each object can have at most one age.

Meg is seventeen years old.

By the first axiom, *a:hasAge* can point from *a:Meg* to at most one distinct literal. In this example ontology, this axiom is satisfied. If, however, the ontology were extended with the following assertion, the semantics of functionality axioms would imply that "15"^xsd:integer is equal to "17"^xsd:integer, which is a contradiction and the ontology would become inconsistent:

```
DataPropertyAssertion( a:hasAge a:Meg
"15"^^xsd:integer )
```

Example:

Note that some datatypes from the OWL 2 datatype map distinguish between equal and identical data values, and that the semantics of cardinality restrictions and functional data properties in OWL 2 is defined with respect to the latter. Consider the following example:

```
FunctionalDataProperty(
                                       Each object can have at most
   a:hasAge )
                                       one age.
   DataPropertyAssertion(
   a:hasAge a:Meg
                                       Meg is seventeen years old.
   "17"^^xsd:integer )
   DataPropertyAssertion(
   a:hasAge a:Meg
                                       Meg is seventeen years old.
   "17.0"^^xsd:decimal)
   DataPropertyAssertion(
   a:hasAge a:Meg "+17"^^xsd:int
                                       Meg is seventeen years old.
   )
Literals "17"^^xsd:integer, "17.0"^^xsd:decimal, and
```

"+17"^^xsd:int are all mapped to the identical data value — the integer 17.

Therefore, the individual *a:Meg* is connected by the *a:hasAge* property to one distinct data value, so this ontology is satisfiable.

In contrast, consider the following ontology:

```
FunctionalDataProperty(
a:numberOfChildren )
```

```
DataPropertyAssertion(
    a:numberOfChildren a:Meg
"+0"^^xsd:float )
DataPropertyAssertion(
    a:numberOfChildren a:Meg
```

"-0"^^xsd:float)

An individual can have at most one value for *a:numberOfChildren*. The value of *a:numberOfChildren* for *a:Meg* is +0. The value of *a:numberOfChildren* for *a:Meg* is -0.

Literals "+0"^^xsd:float and "-0"^^xsd:float are mapped to distinct data values +0 and -0 in the value space of *xsf:float*; these data values are equal, but not identical. Therefore, the individual *a:Meg* is connected by the *a:numberOfChildren* property to two distinct data values, which violates the functionality restriction on *a:numberOfChildren* and makes the ontology unsatisfiable.

9.4 Datatype Definitions

A datatype definition <code>DatatypeDefinition(DT DR)</code> defines a new datatype <code>DT</code> as being semantically equivalent to the data range <code>DR</code>; the latter *must* be a unary data range. This axiom allows one to use the *defined* datatype <code>DT</code> as a synonym for <code>DR</code> — that is, in any expression in the ontology containing such an axiom, <code>DT</code> can be replaced with <code>DR</code> without affecting the meaning of the ontology. The structure of such axiom is shown in Figure 17.

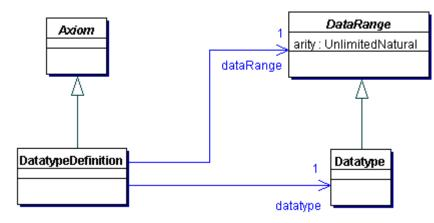


Figure 17. Datatype Definitions in OWL 2

DatatypeDefinition := 'DatatypeDefinition' '(' axiomAnnotations
Datatype DataRange ')'

The datatypes defined by datatype definition axioms support no facets so they *must not* occur in datatype restrictions. Furthermore, datatype definitions are not substitutes for declarations: if an OWL 2 ontology is to satisfy the typing constraints of OWL 2 DL from <u>Section 5.8.1</u>, it *must* explicitly declare all datatypes that occur in datatype definitions.

Evennela		
Example:		
Consider the ontology consisting of the following axioms.		
Declaration(Datatype(<i>a:SSN</i>)) DatatypeDefinition(a:SSN is a datatype.	
a:SSN DatatypeRestriction(xsd:string xsd:pattern "[0-9]{3}-[0-9]{2}-[0-9]{4}")	A social security number is a string that matches the given regular expression.	
, DataPropertyRange(The range of the <i>a:hasSSN</i> property is <i>a:SSN</i> .	
The second axiom defines <i>a</i> :SSN as an abbreviation for a datatype restriction on		

The second axiom defines a:SSN as an abbreviation for a datatype restriction on *xsd:string*. In order to satisfy the typing restrictions from <u>Section 5.8.1</u>, the first axiom explicitly declares a:SSN to be a datatype. The datatype a:SSN can be used just like any other datatype; for example, it is used in the third axiom to

define the range of the *a:hasSSN* property. The only restriction is that *a:SSN* supports no facets and therefore cannot be used in datatype restrictions.

9.5 Keys

A key axiom $HasKey(CE(OPE_1 \ldots OPE_m) (DPE_1 \ldots DPE_n))$ states that each (named) instance of the class expression CE is uniquely identified by the object property expressions OPE_i and/or the data property experssions DPE_j — that is, no two distinct (named) instances of CE can coincide on the values of all object property expressions OPE_i and all data property expressions DPE_j . In each such axiom in an OWL ontology, m or n (or both) *must* be larger than zero. A key axiom of the form HasKey(owl:Thing (OPE) ()) is similar to the axiom InverseFunctionalObjectProperty(OPE), the main differences being that the former axiom is applicable only to individuals that are explicitly named in an ontology, while the latter axiom is also applicable to individuals whose existence is implied by existential quantification. The structure of such axiom is shown in Figure 18.

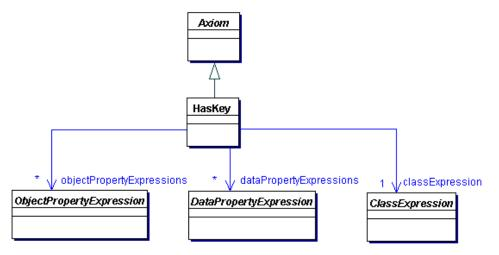


Figure 18. Key Axioms in OWL 2

HasKey := 'HasKey' '(' axiomAnnotations ClassExpression '(' { ObjectPropertyExpression } ')' '(' { DataPropertyExpression } ')' ')'	
Example:	

Consider the ontology consisting of the following axioms.

```
HasKey( owl:Thing () (<br/>a:hasSSN ) )Each object is uniquely<br/>identified by its social security<br/>number.DataPropertyAssertion(<br/>a:hasSSN a:Peter "123-45-6789"Peter's social security number<br/>is "123-45-6789".DataPropertyAssertion(<br/>a:hasSSN a:Peter_Griffin<br/>"123-45-6789" )Peter Griffin's social security<br/>number is "123-45-6789".
```

The first axiom makes *a:hasSSN* the key for instances of the *owl:Thing* class; thus, only one individual can have a particular value for *a:hasSSN*. Since the values of *a:hasSSN* are the same for the individuals *a:Peter* and *a:Peter_Griffin*, these two individuals are equal — that is, this ontology entails the following assertion:

```
SameIndividual( a:Peter a:Peter Griffin )
```

One might expect the previous ontology to be inconsistent, since the *a:hasSSN* has the same value for two individuals *a:Peter* and *a:Peter_Griffin*. However, OWL 2 does not make the unique name assumption, so *a:Peter* and *a:Peter_Griffin* are not necessarily distinct individuals. If the ontology were extended with the following assertion, then it would indeed become inconsistent:

DifferentIndividuals(a:Peter a:Peter_Griffin)

Example:

The effect of a key axiom can be "localized" to instances of a particular class expression. Consider the following example:

<pre>HasKey(a:GriffinFamilyMember () (a:hasName))</pre>	Each member of the Griffin family is uniquely identified by its name.
<pre>DataPropertyAssertion(a:hasName a:Peter "Peter")</pre>	Peter's name is "Peter".
ClassAssertion(<i>a:GriffinFamilyMember a:Peter</i>)	Peter is a member of the Griffin family.
<pre>DataPropertyAssertion(a:hasName a:Peter_Griffin "Peter")</pre>	Peter Griffin's name is "Peter".

ClassAssertion(a:GriffinFamilyMember a:Peter Griffin)	Peter Griffin is a member of the Griffin family.
DataPropertyAssertion(a:hasName a:StPeter "Peter")	St. Peter's name is "Peter".

The effects of the first key axiom are "localized" to the class a:GriffinFamilyMember — that is, the data property a:hasName uniquely identifies only instances of that class. The individuals a:Peter and a:Peter_Griffin are instances of a:GriffinFamilyMember, so the key axiom implies that a:Peter and a:Peter_Griffin are the same individuals — that is, the ontology implies the following assertion:

```
SameIndividual( a:Peter a:Peter_Griffin )
```

The individual *a:StPeter*, however, is not an instance of *a:GriffinFamilyMember*, so the key axiom is not applicable to it. Therefore, the ontology implies neither that *a:Peter* and *a:StPeter* are the same individuals, nor does it imply that *a:Peter_Griffin* and *a:StPeter* are the same. Keys can be made global by "localizing" them to the *owl:Thing* class, as shown in the previous example.

Example:

A key axiom does not make all the properties used in it functional. Consider the following example:

```
HasKey( a:GriffinFamilyMember
() ( a:hasName ) )
```

```
DataPropertyAssertion(
 a:hasName a:Peter "Peter" )
DataPropertyAssertion(
 a:hasName a:Peter "Kichwa-
Tembo" )
ClassAssertion(
 a:GriffinFamilyMember a:Peter
)
```

Each member of the Griffin family is uniquely identified by its name.

Peter's name is "Peter".

Peter's name is "Kichwa-Tembo".

Peter is a member of the Griffin family.

This ontology is consistent — that is, the fact that the individual *a:Peter* has two distinct values for *a:hasName* does not cause an inconsistency since the *a:hasName* data property is not necessarily functional.

If desired, the properties used in a key axiom can always be made functional explicitly. Thus, if the example ontology were extended with the following axiom, it would become inconsistent.

FunctionalDataProperty(a:hasName)

The semantics of key axioms is specific in that these axioms apply only to individuals explicitly introduced in the ontology by name, and not to unnamed individuals (i.e., the individuals whose existence is implied by existential quantification). This makes key axioms equivalent to a variant of DL-safe rules <u>DL-Safe</u>]. Thus, key axioms will typically not affect class-based inferences such as the computation of the subsumption hierarchy, but they will play a role in answering queries about individuals.

Example:

Consider the ontology consisting of the following axioms.

```
Each person is uniquely
HasKey( a: Person () ( a: hasSSN
                                        identified by their social security
))
                                        number.
DataPropertyAssertion(
                                        Peter's social security number
a:hasSSN a:Peter "123-45-6789"
                                        is "123-45-6789".
)
ClassAssertion( a:Person
                                        Peter is a person.
a:Peter )
ClassAssertion(
    ObjectSomeValuesFrom(
        a:marriedTo
ObjectIntersectionOf(Lois is married to some mana:Man DataHasValue(a:hasSSNwhose social security numbe
                                      whose social security number is
"123-45-6789"))
                                        "123-45-6789".
    )
     a:Lois
)
SubClassOf( a:Man a:Person )
                                        Each man is a person.
```

The fourth axiom implies existence of some individual x that is an instance of *a:Man* and whose value for the *a:hasSSN* data property is "123-45-6789"; by the fifth axiom, x is an instance of *a:Person* as well. Furthermore, the second and the third axiom say that *a:Peter* is an instance of *a:Person* and that the value of *a:hasSSN* for *a:Peter* is "123-45-6789". Finally, the first axiom says that *a:hasSSN* is a key property for instances of *a:Person*. Thus, one might expect x to be equal to *a:Peter*, and for the ontology to entail the following assertion:

ClassAssertion(a:Man a:Peter)

The inferences in the previous paragraph, however, cannot be drawn because of the DL-safe semantics of key axioms: x is an individual that has not been explicitly named in the ontology; therefore, the semantics of key axioms does not

apply to x. Therefore, this OWL 2 ontology does not entail the mentioned assertion.

9.6 Assertions

OWL 2 supports a rich set of axioms for stating assertions — axioms about individuals that are often also called *facts*. For clarity, different types of assertions are shown in three separate figures, Figure 19, 20, and 21. The SameIndividual assertion allows one to state that several individuals are all equal to each other, while the **DifferentIndividuals** assertion allows for the opposite — that is, to state that several individuals are all different from each other. (More precisely, that the several different individuals in the syntax are also semantically different.) The ClassAssertion axiom allows one to state that an individual is an instance of a particular class.

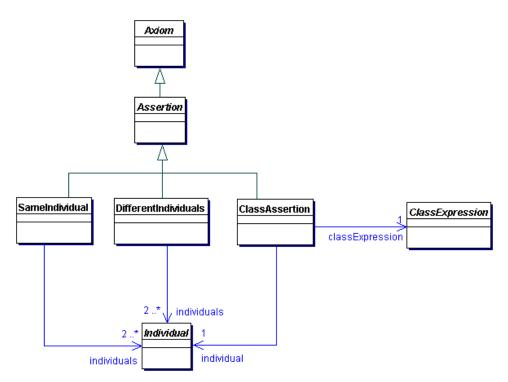


Figure 19. Class and Individual (In)Equality Assertions in OWL 2

The ObjectPropertyAssertion axiom allows one to state that an individual is connected by an object property expression to an individual, while **NegativeObjectPropertyAssertion** allows for the opposite — that is, to state that an individual is not connected by an object property expression to an individual.

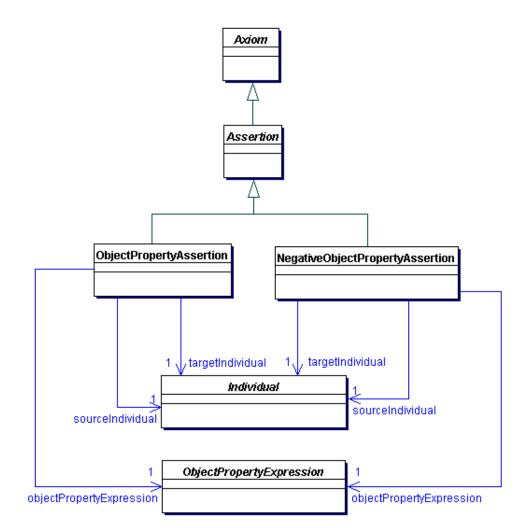


Figure 20. Object Property Assertions in OWL 2

The **DataPropertyAssertion** axiom allows one to state that an individual is connected by a data property expression to a literal, while

NegativeDataPropertyAssertion allows for the opposite — that is, to state that an individual is not connected by a data property expression to a literal.

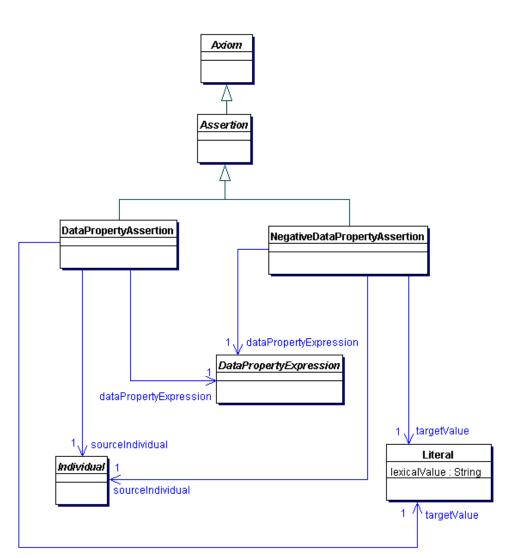


Figure 21. Data Property Assertions in OWL 2

Assertion := SameIndividual | DifferentIndividuals | ClassAssertion | ObjectPropertyAssertion | NegativeObjectPropertyAssertion | DataPropertyAssertion | NegativeDataPropertyAssertion sourceIndividual := Individual targetIndividual := Individual targetValue := Literal

9.6.1 Individual Equality

Individual { Individual } ')'

An individual equality axiom <code>SameIndividual(a1 ... an)</code> states that all of the individuals a_i , $1 \le i \le n$, are equal to each other. This axiom allows one to use each a_i as a synonym for each a_j — that is, in any expression in the ontology containing such an axiom, a_i can be replaced with a_j without affecting the meaning of the ontology.

SameIndividual := 'SameIndividual' '(' axiomAnnotations Individual

Example:

Consider the ontology consisting of the following axioms.

SameIndividual(<i>a:Meg a:Megan</i>)	Meg and Megan are the same objects.
ObjectPropertyAssertion(a:hasBrother a:Meg a:Stewie)	Meg has a brother Stewie.

Since *a:Meg* and *a:Megan* are equal, one individual can always be replaced with the other one. Therefore, this ontology entails that *a:Megan* is connected by *a:hasBrother* with *a:Stewie* — that is, the ontology entails the following assertion:

```
ObjectPropertyAssertion( a:hasBrother a:Megan a:Stewie
)
```

9.6.2 Individual Inequality

An individual inequality axiom DifferentIndividuals ($a_1 \ldots a_n$) states that all of the individuals a_i , $1 \le i \le n$, are different from each other; that is, no individuals a_i and a_j with $i \ne j$ can be derived to be equal. This axiom can be used to axiomatize the *unique name assumption* — the assumption that all different individual names denote different individuals.

DifferentIndividuals := 'DifferentIndividuals' '(' axiomAnnotations Individual Individual { Individual } ')' Example:

Consider the ontology consisting of the following axioms.ObjectPropertyAssertion(
a:fatherOf a:Peter a:Meg)Peter is Meg's father.ObjectPropertyAssertion(
a:fatherOf a:Peter a:Chris)Peter is Chris's father.ObjectPropertyAssertion(
c:fatherOf a:Peter a:Chris)Peter is Stewie's father.

DifferentIndividuals(a:Peter
a:Meg a:Chris a:Stewie)

a:fatherOf a:Peter a:Stewie)

Peter, Meg, Chris, and Stewie are all different from each other.

The last axiom in this example ontology axiomatizes the unique name assumption (but only for the four names in the axiom). If the ontology were extended with the following axiom stating that *a:fatherOf* is functional, then this axiom would imply that *a:Meg*, *a:Chris*, and *a:Stewie* are all equal, thus invalidating the unique name assumption and making the ontology inconsistent.

FunctionalObjectProperty(a:fatherOf)

9.6.3 Class Assertions

A class assertion <code>ClassAssertion(CE a)</code> states that the individual <code>a</code> is an instance of the class expression <code>CE</code>.

```
ClassAssertion := 'ClassAssertion' '(' axiomAnnotations
ClassExpression Individual ')'
```

Example:

Consider the ontology consisting of the following axioms.

ClassAssertion(a:Dog a:Brian
)
SubClassOf(a:Dog a:Mammal)

Brian is a dog.

Mammal) Each dog is a mammal.

The first axiom states that *a:Brian* is an instance of the class *a:Dog*. By the second axiom, each instance of *a:Dog* is an instance of *a:Mammal*. Therefore, this ontology entails that *a:Brian* is an instance of *a:Mammal* — that is, the ontology entails the following assertion:

ClassAssertion(a:Mammal a:Brian)

9.6.4 Positive Object Property Assertions

A positive object property assertion ObjectPropertyAssertion (OPE a1 a2) states that the individual a_1 is connected by the object property expression OPE to the individual a₂.

```
ObjectPropertyAssertion := 'ObjectPropertyAssertion' '('
axiomAnnotations ObjectPropertyExpression sourceIndividual
targetIndividual ') '
```

Example:

Consider the ontology consisting of the following axioms.

```
ObjectPropertyAssertion(
                                  Brian is a dog of Peter.
a:hasDog a:Peter a:Brian )
SubClassOf(
ObjectSomeValuesFrom( a:hasDog
owl:Thing ) a:DogOwner )
```

```
Objects that have a dog are
dog owners.
```

The first axiom states that *a:Peter* is connected by *a:hasDog* to *a:Brian*. By the second axiom, each individual connected by a:hasDog to an individual is an instance of a:DogOwner. Therefore, this ontology entails that a:Peter is an instance of *a:DogOwner* — that is, the ontology entails the following assertion:

```
ClassAssertion( a:DogOwner a:Peter )
```

9.6.5 Negative Object Property Assertions

A negative object property assertion NegativeObjectPropertyAssertion (OPE $a_1 a_2$) states that the individual a_1 is not connected by the object property expression OPE to the individual a₂.

NegativeObjectPropertyAssertion := 'NegativeObjectPropertyAssertion' '(' axiomAnnotations ObjectPropertyExpression sourceIndividual targetIndividual ') ' Example: Consider the ontology consisting of the following axiom.

NegativeObjectPropertyAssertion(a:hasSon a:Peter a:Meg) Meg is not a son of Peter.
The ontology would become inconsistent if it were extended with the following assertion:
ObjectPropertyAssertion(a:hasSon a:Peter a:Meg)

9.6.6 Positive Data Property Assertions

A positive data property assertion <code>DataPropertyAssertion(DPE a lt)</code> states that the individual <code>a</code> is connected by the data property expression <code>DPE</code> to the literal <code>lt</code>.

```
DataPropertyAssertion := 'DataPropertyAssertion' '('
axiomAnnotations DataPropertyExpression sourceIndividual targetValue
')'
```

Example:

```
DataPropertyAssertion(
   a:hasAge a:Meg
                                            Meg is seventeen years old.
   "17"^^xsd:integer )
   SubClassOf(
        DataSomeValuesFrom(
   a:hasAge
           DatatypeRestriction(
   xsd:integer
               xsd:minInclusiveObjects that are older that:integerand younger than 19 (both inclusive) are teenagers.
                                            Objects that are older than 13
               xsd:minInclusive
   "13"^^xsd:integer
                                            and younger than 19 (both
   "19"^^xsd:integer
           )
        )
        a:Teenager
   )
The first axiom states that a:Meg is connected by a:hasAge to the literal
"17"^^xsd:integer. By the second axiom, each individual connected by
a:hasAge to an integer between 13 and 19 is an instance of a:Teenager.
```

Therefore, this ontology entails that *a:Meg* is an instance of *a:Teenager* — that is, the ontology entails the following assertion:

```
ClassAssertion( a:Teenager a:Meg )
```

9.6.7 Negative Data Property Assertions

A negative data property assertion <code>NegativeDataPropertyAssertion</code> (<code>DPE a lt</code>) states that the individual <code>a</code> is not connected by the data property expression <code>DPE</code> to the literal <code>lt</code>.

NegativeDataPropertyAssertion := 'NegativeDataPropertyAssertion'
'(' axiomAnnotations DataPropertyExpression sourceIndividual
targetValue ')'

Example:

Consider the ontology consisting of the following axiom.

```
NegativeDataPropertyAssertion(
    a:hasAge a:Meg
    "5"^^xsd:integer )
```

Meg is not five years old.

The ontology would become inconsistent if it were extended with the following assertion:

```
DataPropertyAssertion( a:hasAge a:Meg "5"^^xsd:integer
)
```

10 Annotations

OWL 2 applications often need ways to associate additional information with ontologies, entities, and axioms. To this end, OWL 2 provides for *annotations* on ontologies, axioms, and entities.

Example:

One might want to associate human-readable labels with IRIs and use them when visualizing an ontology. To this end, one might use the *rdfs:label* annotation property to associate such labels with ontology IRIs.

Various OWL 2 syntaxes, such as the functional-style syntax, provide a mechanism for embedding comments into ontology documents. The structure of such comments is, however, dependent on the syntax, so these are simply discarded during parsing. In contrast, annotations are "first-class citizens" in the structural specification of OWL 2, and their structure is independent of the underlying syntax.

Example:

Since it is based on XML, the OWL 2 XML Syntax [<u>OWL 2 XML Serialization</u>] allows the embedding of the standard XML comments into ontology documents. Such comments are not represented in the structural specification of OWL 2 and, consequently, they should be ignored during document parsing.

10.1 Annotations of Ontologies, Axioms, and other Annotations

Ontologies, axioms, and annotations themselves can be annotated using annotations shown in Figure 22. As shown in the figure, such annotations consist of an annotation property and an annotation value, where the latter can be anonymous individuals, IRIs, and literals.

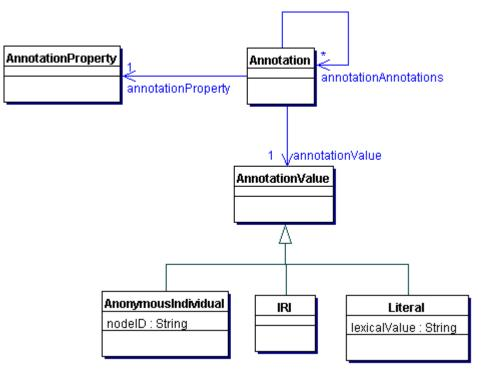


Figure 22. Annotations of Ontologies and Axioms in OWL 2

Annotation := 'Annotation' '(' annotationAnnotations AnnotationProperty AnnotationValue ')' annotationAnnotations := { Annotation } AnnotationValue := AnonymousIndividual | IRI | Literal

10.2 Annotation Axioms

OWL 2 provides means to state several types of axioms about annotation properties, as shown in Figure 23. These statements are treated as axioms only in order to simplify the structural specification of OWL 2.

.....

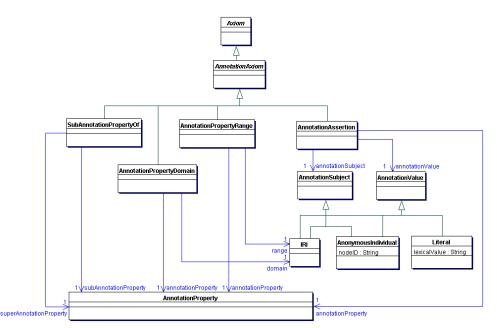


Figure 23. Annotations of IRIs and Anonymous Individuals in OWL 2

AnnotationAxiom := AnnotationAssertion | SubAnnotationPropertyOf | AnnotationPropertyDomain | AnnotationPropertyRange

10.2.1 Annotation Assertion

An annotation assertion <code>AnnotationAssertion(AP as av)</code> states that the annotation subject <code>as — an IRI</code> or an anonymous individual — is annotated with the annotation property <code>AP</code> and the annotation value <code>av</code>.

AnnotationAssertion := 'AnnotationAssertion' '(' axiomAnnotations AnnotationProperty AnnotationSubject AnnotationValue ')' AnnotationSubject := IRI | AnonymousIndividual

Example:

The following axiom assigns a human-readable comment to the IRI *a:Person*.

```
AnnotationAssertion( rdfs:label a:Person "Represents the set of all people." )
```

Since the annotation is assigned to an IRI, it applies to all entities with the given IRI. Thus, if an ontology contains both a class and an individual *a:Person*, the above comment applies to both entities.

10.2.2 Annotation Subproperties

An annotation subproperty axiom <code>SubAnnotationPropertyOf(AP1 AP2)</code> states that the annotation property <code>AP1</code> is a subproperty of the annotation property <code>AP2</code>.

```
SubAnnotationPropertyOf := 'SubAnnotationPropertyOf' '('
axiomAnnotations subAnnotationProperty superAnnotationProperty ')'
subAnnotationProperty := AnnotationProperty
superAnnotationProperty := AnnotationProperty
```

10.2.3 Annotation Property Domain

An annotation property domain axiom <code>AnnotationPropertyDomain(AP U)</code> states that the domain of the annotation property <code>AP</code> is the IRI <code>U</code>.

```
AnnotationPropertyDomain := 'AnnotationPropertyDomain' '(' axiomAnnotations AnnotationProperty IRI ')'
```

10.2.4 Annotation Property Range

An annotation property range axiom AnnotationPropertyRange (AP U) states that the range of the annotation property AP is the IRI U.

AnnotationPropertyRange := 'AnnotationPropertyRange' '('
axiomAnnotations AnnotationProperty IRI ')'

11 Global Restrictions on Axioms in OWL 2 DL

The axiom closure Ax (with anonymous individuals standardized apart as explained in <u>Section 5.6.2</u>) of each OWL 2 DL ontology *O must* satisfy the *global restrictions* defined in this section. As explained in the literature [<u>SROIQ</u>], this restriction is necessary in order to obtain a decidable language. The formal definition of these conditions is rather technical, so it is split into two parts. <u>Section 11.1</u> first introduces the notions of a property hierarchy and of *simple* object property expressions. These notions are then used in <u>Section 11.2</u> to define the actual conditions on Ax.

11.1 Property Hierarchy and Simple Object Property Expressions

For an object property expression OPE, the *inverse property expression* INV (OPE) is defined as follows:

- If OPE is an object property OP, then INV(OPE) = ObjectInverseOf(OP).
- if OPE is of the form ObjectInverseOf (OP) for OP an object property, then INV(OPE) = OP.

The set AllOPE(Ax) of all object property expressions w.r.t. Ax is the smallest set containing OP and INV(OP) for each object property OP occurring in Ax.

An object property expression OPE is composite in the set of axioms Ax if

- OPE is equal to owl:topObjectProperty or owl:bottomObjectProperty, or
- Ax contains an axiom of the form
 - SubObjectPropertyOf(ObjectPropertyChain(OPE1
 OPEn) OPE) with n > 1, or
 - SubObjectPropertyOf(ObjectPropertyChain(OPE1
 ... OPEn) INV(OPE)) with n > 1, or
 - \dots OPEn) INV(OPE)) WIIIII > I, O
 - TransitiveObjectProperty(OPE), Or
 TransitiveObjectProperty(INV(OPE)).
- http

Page 113 of 134

The relation \rightarrow is the smallest relation on *AllOPE(Ax)* for which the following conditions hold ($A \rightarrow B$ means that \rightarrow holds for A and B):

- if Ax contains an axiom <code>SubObjectPropertyOf(OPE1OPE2)</code>, then ${\rm OPE}_1 \to {\rm OPE}_2$ holds; and
- if Ax contains an axiom <code>EquivalentObjectProperties(OPE1 OPE2)</code>), then <code>OPE1 \rightarrow OPE2 and <code>OPE2 \rightarrow OPE1 hold; and</code></code>
- if Ax contains an axiom InverseObjectProperties ($OPE_1 OPE_2$), then $OPE_1 \rightarrow INV(OPE_2)$ and $INV(OPE_2) \rightarrow OPE_1$ hold; and
- if Ax contains an axiom SymmetricObjectProperty(OPE), then OPE
 → INV(OPE) holds; and
- if $OPE_1 \rightarrow OPE_2$ holds, then $INV(OPE_1) \rightarrow INV(OPE_2)$ holds as well.

The property hierarchy relation \rightarrow^* is the reflexive-transitive closure of \rightarrow .

An object property expression OPE is *simple* in Ax if, for each object property expression OPE' such that OPE' \rightarrow^* OPE holds, OPE' is not composite.

Example:

Roughly speaking, a simple object property expression has no direct or indirect subproperties that are either transitive or are defined by means of property chains, where the notion of indirect subproperties is captured by the property hierarchy. Consider the following axioms:

```
SubObjectPropertyOf(
ObjectPropertyChain(
a:hasFather a:hasBrother)
a:hasUncle)
SubObjectPropertyOf(
a:hasUncle a:hasRelative)
SubObjectPropertyOf(
a:hasBiologicalFather
a:hasFather)
```

The brother of someone's father is that person's uncle.

Having an uncle implies having a relative.

Having a biological father implies having a father.

The object property *a:hasUncle* occurs in an object subproperty axiom involving a property chain, so it is not simple. Consequently, the object property *a:hasRelative* is not simple either, because *a:hasUncle* is a subproperty of *a:hasRelative* and *a:hasUncle* is not simple. In contrast, the object property *a:hasBiologicalFather* is simple, and so is *a:hasFather*.

11.2 The Restrictions on the Axiom Closure

The set of axioms *Ax* satisfies the *global restrictions* of OWL 2 DL if all of the following conditions hold.

Restriction on owl:topDataProperty. The owl:topDataProperty property occurs in *Ax* only in the **superDataPropertyExpression** part of **SubDataPropertyOf** axioms.

Without this restriction, *owl:topDataProperty* could be used to write axioms about datatypes, which would invalidate Theorem DS1 from the OWL 2 Direct Semantics [*OWL 2 Direct Semantics*]. That is, the consequences of an ontology would then not necessarily depend only on the datatypes used in the ontology, but would also depend on the datatypes selected in the OWL 2 datatype map. Thus, if an implementation or a future revision of OWL decided to extend the set of supported datatypes, it would run the risk of possibly changing the consequences of certain ontologies.

Restrictions on Datatypes.

- Each datatype occurring in *Ax* satisfies exactly one of the following conditions: it is *rdfs:Literal*, or it is contained in the OWL 2 datatype map, or it is defined by a single datatype definition axiom in *Ax*.
- A strict partial order (i.e., an irreflexive and transitive relation) < on the set of all datatypes in Ax exists such that, for each axiom of the form DatatypeDefinition (DT DR) and each datatype DT₁ occurring in DR, we have DT₁ < DT.

Example:

The first condition ensures that all datatypes in Ax are given a well-defined interpretation and that datatype definitions do not redefine the datatypes from the OWL 2 datatype map. The second condition ensures that datatype definitions are acyclic — that is, if a datatype DT₁ is used in a definition of DT, then DT is not allowed to be used in the definition of DT₁ — and it is illustrated by the following example:

```
Declaration( Datatype( a:SSN )
                                   a:SSN is a datatype.
)
Declaration( Datatype( a:TIN )
                                   a:TIN is a datatype.
)
Declaration ( Datatype (
                                   a:TaxNumber is a datatype.
a:TaxNumber ) )
DatatypeDefinition(
    a:SSN
                                   A social security number is a
    DatatypeRestriction(
                                   string that matches the given
xsd:string xsd:pattern
                                   regular expression.
"[0-9]{3}-[0-9]{2}-[0-9]{4}"
)
DatatypeDefinition(
                                   A TIN — a tax identification
    a:TIN
                                   number used in Germany — is
    DatatypeRestriction(
                                   a string consisting of 11 digits.
xsd:string xsd:pattern
                       _____
```

"[0-9]{11}")) DatatypeDefinition(<i>a:TaxNumber</i> DataUnionOf(<i>a:SSN</i> <i>a:TIN</i>))	A tax number is either a social security number of a TIN.

These datatype definitions are acyclic: *a:SSN* and *a:TIN* are defined in terms of *xsd:string*, and *a:TaxNumber* is defined in terms of *a:SSN* and *a:TIN*. To verify this condition formally, it suffices to find one strict partial order < on these datatypes such that each datatype is defined only in terms of the datatypes that are smaller w.r.t. <. For example, it can be readily verified that the order < given below fulfills the above conditions.

xsd:string < a:SSN < a:TIN < a:TaxNumber

This restriction is necessary to ensure validity of Theorem DS1 from the OWL 2 Direct Semantics [<u>OWL 2 Direct Semantics</u>]. Furthermore, it is natural given that data ranges describe the set of values exactly; for example, it is unlikely that, in addition to the above axioms, one would want to add an axiom that defines *a:SSN* in terms of *a:TIN* and *a:TaxNumber'*.

Restriction on Simple Roles. Each class expression and each axiom in *Ax* of type from the following two lists contains only simple object properties.

- ObjectMinCardinality, ObjectMaxCardinality, ObjectExactCardinality, and ObjectHasSelf .
- FunctionalObjectProperty, InverseFunctionalObjectProperty, IrreflexiveObjectProperty, AsymmetricObjectProperty, and DisjointObjectProperties.

This restriction is necessary in order to guarantee decidability of the basic reasoning problems for OWL 2 DL [*Description Logics*].

Restriction on the Property Hierarchy. A strict partial order (i.e., an irreflexive and transitive relation) < on *AllOPE(Ax)* exists that fulfills the following conditions:

- OP₁ < OP₂ if and only if INV (OP₁) < OP₂ for all object properties OP₁ and OP₂ occurring in *AllOPE(Ax)*.
- If $OPE_1 < OPE_2$ holds, then $OPE_2 \rightarrow^* OPE_1$ does not hold;
- Each axiom in Ax of the form <code>SubObjectPropertyOf(ObjectPropertyChain(OPE1...OPEn)</code> OPE) with $n \ge 2$ fulfills the following conditions:
 - OPE is equal to owl:topObjectProperty, or
 - n = 2 and $OPE_1 = OPE_2 = OPE$, or
 - OPEi < OPE for each 1 ≤ i ≤ n, or
 - OPE₁ = OPE and OPE_i < OPE for each $2 \le i \le n$, or
 - $OPE_n = OPE$ and $OPE_i < OPE$ for each $1 \le i \le n-1$.

This restriction is necessary in order to guarantee decidability of the basic reasoning problems for OWL 2 DL [*Description Logics*].

Example:

The main goal of this restriction is to prevent cyclic definitions involving object subproperty axioms with property chains. Consider the following ontology:

```
SubObjectPropertyOf(
ObjectPropertyChain(
    a:hasFather a:hasBrother)
    a:hasUncle)
SubObjectPropertyOf(
ObjectPropertyChain(
    a:hasUncle a:hasWife)
    a:hasAuntInLaw)
```

The brother of someone's father is that person's uncle.

The wife of someone's uncle is that person's aunt-in-law.

The first axiom defines *a:hasUncle* in terms of *a:hasFather* and *a:hasBrother*, and the second axiom defines *a:hasAuntInLaw* in terms of *a:hasUncle* and *a:hasWife*. The second axiom depends on the first one, but not vice versa; hence, these axioms are not cyclic and can occur together in the axiom closure of an OWL 2 DL ontology. To verify this condition formally, it suffices to find one strict partial order < on object properties such that each property is defined only in terms of the properties that are smaller w.r.t. <. For example, it can be readily verified that the order < given below fulfills the above conditions.

```
a:hasFather < a:hasBrother < a:hasUncle < a:hasWife < a:hasAuntInLaw
```

Example:

In contrast to the previous example, the following axioms are cyclic and do not satisfy the restriction on the property hierarchy.

```
SubObjectPropertyOf(
ObjectPropertyChain(
a:hasFather a:hasBrother)
a:hasUncle)
SubObjectPropertyOf(
ObjectPropertyChain(
a:hasChild a:hasUncle)
a:hasBrother)
```

The brother of someone's father is that person's uncle.

The uncle of someone's child is that person's brother.

The first axiom defines *a:hasUncle* in terms of *a:hasBrother*, while the second axiom defines *a:hasBrother* in terms of *a:hasUncle*; these two definitions are thus cyclic and cannot occur together in the axiom closure of an OWL 2 DL

ontology. To verify this condition formally, note that, for < to satisfy the third subcondition of the third condition, we need *a:hasUncle* < *a:hasBrother* and *a:hasBrother* < *a:hasUncle*; by transitivity of < we then have *a:hasUncle* < *a:hasUncle* and *a:hasBrother* < *a:hasBrother*; however, this contradicts the requirement that < is irreflexive. Thus, an order < satisfying all the required conditions does not exist.

Example:

A particular kind of cyclic definitions is known not to lead to decidability problems. Consider the following ontology:

```
SubObjectPropertyOf(
ObjectPropertyChain(
a:hasChild a:hasSibling)
a:hasChild)
```

The sibling of someone's child is that person's child.

The above definition is cyclic, since the object property *a:hasChild* occurs in both the subproperty chain and as a superproperty. As per the fourth and the fifth subcondition of the third condition, however, axioms of this form do not violate the restriction on the property hierarchy.

Restrictions on the Usage of Anonymous Individuals.

- No axiom in Ax of the following form contains anonymous individuals:
 - SameIndividual, DifferentIndividuals, NegativeObjectPropertyAssertion, and NegativeDataPropertyAssertion.
- A forest F over the anonymous individuals in Ax exists such that the following conditions are satisfied:
 - for each assertion in Ax of the form
 ObjectPropertyAssertion (OPE _:x _:y), either _:x is a child of _:y or _:y is a child of _:x in F;
 - for each pair of anonymous individuals _:x and _:y such that _:y is a child of _:x in F, the set Ax contains at most one assertion of the form ObjectPropertyAssertion (OPE _:x
 - _:y) OF ObjectPropertyAssertion(OPE _:y _:x); and for each energy individual _____that is a rest in **C** the set Av
 - for each anonymous individual _:x that is a root in *F*, the set *Ax* contains at most one assertion of the form
 ObjectPropertyAssertion(OPE :x a) or

```
ObjectPropertyAssertion(OPE a :x).
```

```
Example:
```

These restrictions ensure that each OWL 2 DL ontology with anonymous individuals can be transformed to an equivalent ontology without anonymous individuals. Roughly speaking, this is possible if property assertions connect anonymous individuals in a tree-like way. Consider the following ontology:

ObjectPropertyAssertion(a:hasChild a:Francis _:al)	Francis has some (unknown) child.
ObjectPropertyAssertion(<i>a:hasChild</i> _:a1 <i>a:Meg</i>)	This unknown child has Meg
ObjectPropertyAssertion(<i>a:hasChild</i> _:a1 <i>a:Chris</i>)	Chris
ObjectPropertyAssertion(a:hasChild _:a1 a:Stewie)	and Stewie as children.

The connections between individuals *a:Francis*, *a:Meg*, *a:Chris*, and *a:Stewie* can be understood as a tree that contains _:a1 as its root. Because of that, the anonymous individuals can be "rolled up"; that is, these four assertions can be replaced by the following equivalent assertion:

```
ClassAssertion(

ObjectSomeValuesFrom( a:hasChild

ObjectIntersectionOf(

ObjectHasValue( a:hasChild a:Meg )

ObjectHasValue( a:hasChild a:Chris )

ObjectHasValue( a:hasChild a:Stewie )

)

)

a:Francis
```

Example:

Unlike in the previous example, the following ontology does not satisfy the restrictions on the usage of anonymous individuals:

```
ObjectPropertyAssertion( a:hasSibling _:b1 _:b2 )
ObjectPropertyAssertion( a:hasSibling _:b2 _:b3 )
ObjectPropertyAssertion( a:hasSibling _:b3 _:b1 )
```

The following ontology does not satisfy these restrictions either:

```
ObjectPropertyAssertion( a:hasChild _:b1 _:b2 )
ObjectPropertyAssertion( a:hasDaughter _:b1 _:b2 )
```

In both of these examples, the anonymous individuals are connected by property assertions in a non-tree-like way. These assertions can therefore not be replaced with class expressions, which can lead to the undecidability of the basic reasoning problems.

12 Appendix: Internet Media Type, File Extension, and Macintosh File Type

Contact

Ivan Herman / Sandro Hawke

See also

How to Register a Media Type for a W3C Specification [*Register MIME*] and Internet Media Type registration, consistency of use [*MIME Consistency*].

The Internet Media Type / MIME Type for the OWL functional-style Syntax is text/owl-functional.

It is recommended that OWL functional-style Syntax files have the extension .ofn (all lowercase) on all platforms.

It is recommended that OWL functional-style Syntax files stored on Macintosh HFS file systems be given a file type of TEXT.

The information that follows will be submitted to the IESG for review, approval, and registration with IANA.

Type name

text

Subtype name

owl-functional Required parameters

None

Optional parameters

charset This parameter may be required when transfering non-ASCII data across some protocols. If present, the value of charset should be UTF-8.

Encoding considerations

The syntax of the OWL functional-style Syntax is expressed over code points in Unicode [<u>UNICODE</u>]. The encoding should be UTF-8 [<u>RFC 3629</u>], but other encodings are allowed.

Security considerations

The OWL functional-style Syntax uses IRIs as term identifiers. Applications interpreting data expressed in the OWL functional-style Syntax should address the security issues of Internationalized Resource Identifiers (IRIs) [*RFC3987*] Section 8, as well as Uniform Resource Identifiers (URI): Generic Syntax [*RFC 3986*] Section 7. Multiple IRIs may have the same appearance. Characters in different scripts may look similar (a Cyrillic "o" may appear

similar to a Latin "o"). A character followed by combining characters may have the same visual representation as another character (LATIN SMALL LETTER E followed by COMBINING ACUTE ACCENT has the same visual representation as LATIN SMALL LETTER E WITH ACUTE). Any person or application that is writing or interpreting data in the OWL functional-style Syntax must take care to use the IRI that matches the intended semantics, and avoid IRIs that may look similar. Further information about matching of similar characters can be found in Unicode Security Considerations [UNISEC] and Internationalized Resource Identifiers (IRIs) [*RFC3987*] Section 8.

Interoperability considerations

There are no known interoperability issues.

Published specification

This specification.

Applications which use this media type

No widely deployed applications are known to currently use this media type. It is expected that OWL tools will use this media type in the future.

Additional information

None.

Magic number(s)

OWL functional-style Syntax documents may have the strings "Prefix" or "Ontology" (case dependent) near the beginning of the document.

File extension(s)

".ofn"

Base IRI

There are no constructs in the OWL functional-style Syntax to change the Base IRI.

Macintosh file type code(s)

"TEXT"

Person & email address to contact for further information

Ivan Herman, ivan@w3.org / Sandro Hawke, sandro@w3.org. Please send technical comments and questions about OWL to public-owl-

comments@w3.org, a mailing list with a public archive at <u>http://lists.w3.org/</u> <u>Archives/Public/public-owl-comments/</u>

Intended usage

COMMON

Restrictions on usage

None

Author/Change controller

The OWL functional-style Syntax is the product of the W3C OWL Working Group; W3C reserves change control over this specification.

13 Appendix: Complete Grammar (Normative)

This section contains the complete grammar of the functional-style syntax defined in this specification document. For easier reference, the grammar has been split into two parts.

13.1 General Definitions

```
nonNegativeInteger := a nonempty finite sequence of digits
between 0 and 9
quotedString := a finite sequence of characters in which "
(U+22) and \setminus (U+5C) occur only in pairs of the form \setminus"
(U+5C, U+22) and \setminus (U+5C, U+5C), enclosed in a pair of "
(U+22) characters
languageTag := \mathcal{Q} (U+40) followed a nonempty sequence of
characters matching the langtag production from [BCP 47]
nodelD := a finite sequence of characters matching the
BLANK NODE LABEL production of [SPARQL]
fullIRI := an IRI as defined in [RFC3987], enclosed in a pair
of \langle (U+3C) \rangle and \rangle (U+3E) \rangle characters
prefixName := a finite sequence of characters matching the as
PNAME NS production of [SPARQL]
abbreviatedIRI := a finite sequence of characters matching the
PNAME LN production of [SPARQL]
IRI := fullIRI | abbreviatedIRI
ontologyDocument := { prefixDeclaration } Ontology
prefixDeclaration := 'Prefix' '(' prefixName '=' fullIRI ')'
Ontology :=
    'Ontology' '(' [ ontologyIRI [ versionIRI ] ]
        directlyImportsDocuments
        ontologyAnnotations
        axioms
    ')'
ontologyIRI := IRI
versionIRI := IRI
directlyImportsDocuments := { 'Import' '(' IRI ')' }
ontologyAnnotations := { Annotation }
axioms := { Axiom }
Declaration := 'Declaration' '(' axiomAnnotations Entity ')'
Entity :=
    'Class' '(' Class ')' |
    'Datatype' '(' Datatype ')' |
```

```
'ObjectProperty' '(' ObjectProperty ')' |
    'DataProperty' '(' DataProperty ')' |
    'AnnotationProperty' '(' AnnotationProperty ')'
    'NamedIndividual' '(' NamedIndividual ')'
AnnotationSubject := IRI | AnonymousIndividual
AnnotationValue := AnonymousIndividual | IRI | Literal
axiomAnnotations := { Annotation }
Annotation := 'Annotation' '(' annotationAnnotations
AnnotationProperty AnnotationValue ')'
annotationAnnotations := { Annotation }
AnnotationAxiom := AnnotationAssertion | SubAnnotationPropertyOf |
AnnotationPropertyDomain | AnnotationPropertyRange
AnnotationAssertion := 'AnnotationAssertion' '(' axiomAnnotations
AnnotationProperty AnnotationSubject AnnotationValue ') '
SubAnnotationPropertyOf := 'SubAnnotationPropertyOf' '('
axiomAnnotations subAnnotationProperty superAnnotationProperty ') '
subAnnotationProperty := AnnotationProperty
superAnnotationProperty := AnnotationProperty
AnnotationPropertyDomain := 'AnnotationPropertyDomain' '('
axiomAnnotations AnnotationProperty IRI ') '
AnnotationPropertyRange := 'AnnotationPropertyRange' '('
axiomAnnotations AnnotationProperty IRI ')'
```

13.2 Definitions of OWL 2 Constructs

```
Class := IRI
Datatype := IRI
ObjectProperty := IRI
DataProperty := IRI
AnnotationProperty := IRI
```

```
Individual := NamedIndividual | AnonymousIndividual
NamedIndividual := IRI
AnonymousIndividual := nodeID
Literal := typedLiteral | stringLiteralNoLanguage |
stringLiteralWithLanguage
typedLiteral := lexicalForm '^^' Datatype
lexicalForm := quotedString
stringLiteralNoLanguage := quotedString
stringLiteralWithLanguage := quotedString languageTag
ObjectPropertyExpression := ObjectProperty | InverseObjectProperty
InverseObjectProperty := 'ObjectInverseOf' '(' ObjectProperty ')'
DataPropertyExpression := DataProperty
DataRange :=
    Datatype
    DataIntersectionOf
    DataUnionOf
    DataComplementOf
    DataOneOf
    DatatypeRestriction
DataIntersectionOf := 'DataIntersectionOf' '(' DataRange
DataRange { DataRange } ')'
DataUnionOf := 'DataUnionOf' '(' DataRange DataRange {
DataRange } ')'
DataComplementOf := 'DataComplementOf' '(' DataRange ')'
DataOneOf := 'DataOneOf' '(' Literal { Literal } ')'
DatatypeRestriction := 'DatatypeRestriction' '(' Datatype
constrainingFacet restrictionValue { constrainingFacet restrictionValue }
')'
constrainingFacet := IRI
```

.....

```
restrictionValue := Literal
ClassExpression :=
    Class |
    ObjectIntersectionOf | ObjectUnionOf | ObjectComplementOf |
ObjectOneOf
    ObjectSomeValuesFrom | ObjectAllValuesFrom | ObjectHasValue |
ObjectHasSelf
    ObjectMinCardinality | ObjectMaxCardinality | ObjectExactCardinality
DataSomeValuesFrom | DataAllValuesFrom | DataHasValue
    DataMinCardinality | DataMaxCardinality | DataExactCardinality
ObjectIntersectionOf := 'ObjectIntersectionOf' '(' ClassExpression
ClassExpression { ClassExpression } ')'
ObjectUnionOf := 'ObjectUnionOf' '(' ClassExpression
ClassExpression { ClassExpression } ')'
ObjectComplementOf := 'ObjectComplementOf' '(' ClassExpression
')'
ObjectOneOf := 'ObjectOneOf' '(' Individual { Individual } ') '
ObjectSomeValuesFrom := 'ObjectSomeValuesFrom' '('
ObjectPropertyExpression ClassExpression ') '
ObjectAllValuesFrom := 'ObjectAllValuesFrom' '('
ObjectPropertyExpression ClassExpression ') '
ObjectHasValue := 'ObjectHasValue' '(' ObjectPropertyExpression
Individual ')'
ObjectHasSelf := 'ObjectHasSelf' '(' ObjectPropertyExpression ')'
ObjectMinCardinality := 'ObjectMinCardinality' '('
nonNegativeInteger ObjectPropertyExpression [ ClassExpression ] ') '
ObjectMaxCardinality := 'ObjectMaxCardinality' '('
nonNegativeInteger ObjectPropertyExpression [ ClassExpression ] ') '
ObjectExactCardinality := 'ObjectExactCardinality' '('
nonNegativeInteger ObjectPropertyExpression [ ClassExpression ] ') '
```

```
DataSomeValuesFrom := 'DataSomeValuesFrom' '('
DataPropertyExpression { DataPropertyExpression } DataRange ') '
DataAllValuesFrom := 'DataAllValuesFrom' '('
DataPropertyExpression { DataPropertyExpression } DataRange ') '
DataHasValue := 'DataHasValue' '(' DataPropertyExpression Literal
')'
DataMinCardinality := 'DataMinCardinality' '(' nonNegativeInteger
DataPropertyExpression [ DataRange ] ')'
DataMaxCardinality := 'DataMaxCardinality' '(' nonNegativeInteger
DataPropertyExpression [ DataRange ] ')'
DataExactCardinality := 'DataExactCardinality' '('
nonNegativeInteger DataPropertyExpression [ DataRange ] ') '
Axiom := Declaration | ClassAxiom | ObjectPropertyAxiom |
DataPropertyAxiom | DatatypeDefinition | HasKey | Assertion |
AnnotationAxiom
ClassAxiom := SubClassOf | EquivalentClasses | DisjointClasses |
DisjointUnion
SubClassOf := 'SubClassOf' '(' axiomAnnotations
subClassExpression superClassExpression ') '
subClassExpression := ClassExpression
superClassExpression := ClassExpression
EquivalentClasses := 'EquivalentClasses' '(' axiomAnnotations
ClassExpression ClassExpression { ClassExpression } ')'
DisjointClasses := 'DisjointClasses' '(' axiomAnnotations
ClassExpression ClassExpression { ClassExpression } ')'
DisjointUnion := 'DisjointUnion' '(' axiomAnnotations Class
disjointClassExpressions ') '
disjointClassExpressions := ClassExpression ClassExpression {
ClassExpression }
```

ObjectPropertyAxiom := SubObjectPropertyOf EquivalentObjectProperties DisjointObjectProperties InverseObjectProperties ObjectPropertyDomain ObjectPropertyRange FunctionalObjectProperty InverseFunctionalObjectProperty ReflexiveObjectProperty IrreflexiveObjectProperty SymmetricObjectProperty AsymmetricObjectProperty TransitiveObjectProperty
<pre>SubObjectPropertyOf := 'SubObjectPropertyOf' '(' axiomAnnotations subObjectPropertyExpression superObjectPropertyExpression ')' subObjectPropertyExpression := ObjectPropertyExpression propertyExpressionChain propertyExpressionChain := 'ObjectPropertyChain' '(' ObjectPropertyExpression ObjectPropertyExpression { ObjectPropertyExpression } ')' superObjectPropertyExpression := ObjectPropertyExpression</pre>
<pre>EquivalentObjectProperties := 'EquivalentObjectProperties' '(' axiomAnnotations ObjectPropertyExpression ObjectPropertyExpression { ObjectPropertyExpression } ')'</pre>
<pre>DisjointObjectProperties := 'DisjointObjectProperties' '(' axiomAnnotations ObjectPropertyExpression ObjectPropertyExpression { ObjectPropertyExpression } ')'</pre>
<pre>ObjectPropertyDomain := 'ObjectPropertyDomain' '(' axiomAnnotations ObjectPropertyExpression ClassExpression ')'</pre>
<pre>ObjectPropertyRange := 'ObjectPropertyRange' '(' axiomAnnotations ObjectPropertyExpression ClassExpression ')'</pre>
<pre>InverseObjectProperties := 'InverseObjectProperties' '(' axiomAnnotations ObjectPropertyExpression ObjectPropertyExpression ')'</pre>
<pre>FunctionalObjectProperty := 'FunctionalObjectProperty' '(' axiomAnnotations ObjectPropertyExpression ')'</pre>
<pre>InverseFunctionalObjectProperty := 'InverseFunctionalObjectProperty' '(' axiomAnnotations ObjectPropertyExpression ')'</pre>
ReflexiveObjectProperty := ' ReflexiveObjectProperty' '('

.....

```
axiomAnnotations ObjectPropertyExpression ') '
IrreflexiveObjectProperty := 'IrreflexiveObjectProperty' '('
axiomAnnotations ObjectPropertyExpression ') '
SymmetricObjectProperty := 'SymmetricObjectProperty' '('
axiomAnnotations ObjectPropertyExpression ') '
AsymmetricObjectProperty := 'AsymmetricObjectProperty' '('
axiomAnnotations ObjectPropertyExpression ') '
TransitiveObjectProperty := 'TransitiveObjectProperty' '('
axiomAnnotations ObjectPropertyExpression ') '
DataPropertyAxiom :=
    SubDataPropertyOf | EquivalentDataProperties |
DisjointDataProperties
    DataPropertyDomain | DataPropertyRange | FunctionalDataProperty
SubDataPropertyOf := 'SubDataPropertyOf' '(' axiomAnnotations
subDataPropertyExpression superDataPropertyExpression ') '
subDataPropertyExpression := DataPropertyExpression
superDataPropertyExpression := DataPropertyExpression
EquivalentDataProperties := 'EquivalentDataProperties' '('
axiomAnnotations DataPropertyExpression DataPropertyExpression {
DataPropertyExpression } ')'
DisjointDataProperties := 'DisjointDataProperties' '('
axiomAnnotations DataPropertyExpression DataPropertyExpression {
DataPropertyExpression } ')'
DataPropertyDomain := 'DataPropertyDomain' '(' axiomAnnotations
DataPropertyExpression ClassExpression ') '
DataPropertyRange := 'DataPropertyRange' '(' axiomAnnotations
DataPropertyExpression DataRange ') '
FunctionalDataProperty := 'FunctionalDataProperty' '('
axiomAnnotations DataPropertyExpression ') '
DatatypeDefinition := 'DatatypeDefinition' '(' axiomAnnotations
```

```
_____
Datatype DataRange ') '
HasKey := 'HasKey' '(' axiomAnnotations ClassExpression '(' {
ObjectPropertyExpression } ') ' ' (' { DataPropertyExpression } ') '
')'
Assertion :=
    SameIndividual | DifferentIndividuals | ClassAssertion |
    ObjectPropertyAssertion | NegativeObjectPropertyAssertion |
    DataPropertyAssertion | NegativeDataPropertyAssertion
sourceIndividual := Individual
targetIndividual := Individual
targetValue := Literal
SameIndividual := 'SameIndividual' '(' axiomAnnotations Individual
Individual { Individual } ')'
DifferentIndividuals := 'DifferentIndividuals' '(' axiomAnnotations
Individual Individual { Individual } ')'
ClassAssertion := 'ClassAssertion' '(' axiomAnnotations
ClassExpression Individual ') '
ObjectPropertyAssertion := 'ObjectPropertyAssertion' '('
axiomAnnotations ObjectPropertyExpression sourceIndividual
targetIndividual ') '
NegativeObjectPropertyAssertion :=
'NegativeObjectPropertyAssertion' '(' axiomAnnotations
ObjectPropertyExpression sourceIndividual targetIndividual ') '
DataPropertyAssertion := 'DataPropertyAssertion' '('
axiomAnnotations DataPropertyExpression sourceIndividual targetValue
')'
NegativeDataPropertyAssertion := 'NegativeDataPropertyAssertion'
'(' axiomAnnotations DataPropertyExpression sourceIndividual
targetValue ') '
```

14 Appendix: Change Log (Informative)

14.1 Changes Since Proposed Recommendation

This section summarizes the changes to this document since the <u>Proposed</u> <u>Recommendation of 22 September, 2009</u>.

• Some minor editorial changes were made.

14.2 Changes Since Candidate Recommendation

This section summarizes the changes to this document since the <u>Candidate</u> <u>Recommendation of 11 June, 2009</u>.

- The "Feature At Risk" warnings w.r.t. the owl:rational and rdf:XMLLiteral datatypes were removed: implementation support has been adequately demonstrated, and the features are no longer considered at risk (see <u>Resolution 5</u> and <u>Resolution 6</u>, 05 August 2009).
- The definition of the OWL 2 datatype map was strengthened so as to make it clear that OWL 2 DL ontologies can include only the specified datatypes, facets and values.
- The definition of **HasKey** axioms was fixed to make it clear that each such axiom must involve at least one property.
- The restrictions in <u>Section 5.2</u> on the usage of datatypes in an OWL 2 DL ontology were clarified.
- The restrictions in <u>Section 5.7</u> on the allowed lexical forms of literals were weakened to apply to OWL 2 DL ontologies only.
- The restrictions in <u>Section 7.5</u> on the allowed facets in facet restrictions were weakened to apply to OWL 2 DL ontologies only.
- The restrictions in <u>Section 11.2</u> on the usage of datatypes were rephrased for clarity.
- The restrictions in <u>Section 11.2</u> on the usage of anonymous individuals were rephrased for clarity.
- Sundry small editorial changes were made.

14.3 Changes Since Last Call

This section summarizes the changes to this document since the <u>Last Call Working</u> <u>Draft of 21 April, 2009</u>.

- Per the warning in an "at-risk" comment, the name of *owl:dateTime* was changed to *xsd:dateTime* to conform to the name that will be part of XML Schema.
- The name of rdf:text was changed to rdf:PlainLiteral.
- Two of the examples were fixed.
- Some minor editorial changes were made.

15 Acknowledgments

The starting point for the development of OWL 2 was the <u>OWL1.1 member</u> <u>submission</u>, itself a result of user and developer feedback, and in particular of information gathered during the <u>OWL Experiences and Directions (OWLED)</u> <u>Workshop series</u>. The working group also considered <u>postponed issues</u> from the <u>WebOnt Working Group</u>.

This document has been produced by the OWL Working Group (see below), and its contents reflect extensive discussions within the Working Group as a whole. The editors extend special thanks to Bernardo Cuenca Grau (Oxford University Computing Laboratory), Ivan Herman (W3C/ERCIM), Mike Smith (Clark & Parsia) and Vojtech Svatek (K-Space) for their thorough reviews.

The regular attendees at meetings of the OWL Working Group at the time of publication of this document were: Jie Bao (RPI), Diego Calvanese (Free University of Bozen-Bolzano), Bernardo Cuenca Grau (Oxford University Computing Laboratory), Martin Dzbor (Open University), Achille Fokoue (IBM Corporation), Christine Golbreich (Université de Versailles St-Quentin and LIRMM), Sandro Hawke (W3C/MIT), Ivan Herman (W3C/ERCIM), Rinke Hoekstra (University of Amsterdam), Ian Horrocks (Oxford University Computing Laboratory), Elisa Kendall (Sandpiper Software), Markus Krötzsch (FZI), Carsten Lutz (Universität Bremen), Deborah L. McGuinness (RPI), Boris Motik (Oxford University Computing Laboratory), Jeff Pan (University of Aberdeen), Bijan Parsia (University of Manchester), Peter F. Patel-Schneider (Bell Labs Research, Alcatel-Lucent), Sebastian Rudolph (FZI), Alan Ruttenberg (Science Commons), Uli Sattler (University of Manchester), Michael Schneider (FZI), Mike Smith (Clark & Parsia), Evan Wallace (NIST), Zhe Wu (Oracle Corporation), and Antoine Zimmermann (DERI Galway). We would also like to thank past members of the working group: Jeremy Carroll, Jim Hendler, Vipul Kashyap.

16 References

16.1 Normative References

[BCP 47]

<u>BCP 47 - Tags for Identifying Languages</u>. A. Phillips and M. Davis, eds. IETF, September 2006. http://www.rfc-editor.org/rfc/bcp/bcp47.txt

[ISO 8601:2004]

ISO 8601:2004. Representations of dates and times. ISO (International Organization for Standardization).

[ISO/IEC 10646]

ISO/IEC 10646-1:2000. Information technology — Universal Multiple-Octet Coded Character Set (UCS) — Part 1: Architecture and Basic Multilingual Plane and ISO/IEC 10646-2:2001. Information technology — Universal Multiple-Octet Coded Character Set (UCS) — Part 2: Supplementary Planes, as, from time to time, amended, replaced by a new edition or expanded by the addition of new parts. [Geneva]: International Organization for Standardization. ISO (International Organization for Standardization).

[RFC 2119]

<u>RFC 2119: Key words for use in RFCs to Indicate Requirement Levels.</u>

Network Working Group, S. Bradner. IETF, March 1997, http://www.ietf.org/ rfc/rfc2119.txt

[<u>RFC 3629</u>]

<u>RFC 3629: UTF-8, a transformation format of ISO 10646</u>. F. Yergeau. IETF, November 2003, http://www.ietf.org/rfc/rfc3629.txt

[RFC 3987]

<u>RFC 3987: Internationalized Resource Identifiers (IRIs)</u>. M. Duerst and M. Suignard. IETF, January 2005, http://www.ietf.org/rfc/rfc3987.txt

[RDF Concepts]

<u>Resource Description Framework (RDF): Concepts and Abstract Syntax</u>. Graham Klyne and Jeremy J. Carroll, eds. W3C Recommendation, 10 February 2004, http://www.w3.org/TR/2004/REC-rdf-concepts-20040210/. Latest version available as http://www.w3.org/TR/rdf-concepts/.

[RDF Test Cases]

<u>RDF Test Cases</u>. Jan Grant and Dave Beckett, eds. W3C Recommendation, 10 February 2004, http://www.w3.org/TR/2004/REC-rdf-testcases-20040210/. Latest version available as http://www.w3.org/TR/rdf-testcases/.

[RDF:PLAINLITERAL]

<u>rdf:PlainLiteral: A Datatype for RDF Plain Literals</u> Jie Bao, Sandro Hawke, Boris Motik, Peter F. Patel-Schneider, Axel Polleres, eds. W3C Recommendation, 27 October 2009, <u>http://www.w3.org/TR/2009/REC-rdf-plain-literal-20091027/</u>. Latest version available at <u>http://www.w3.org/TR/rdf-plain-literal-1/</u>.

[SPARQL]

<u>SPARQL Query Language for RDF</u>. Eric Prud'hommeaux and Andy Seaborne, eds. W3C Recommendation, 15 January 2008, http://www.w3.org/ TR/2008/REC-rdf-sparql-query-20080115/. Latest version available as http://www.w3.org/TR/rdf-sparql-query/.

[UML]

<u>OMG Unified Modeling Language (OMG UML), Infrastructure, V2.1.2</u>. Object Management Group, OMG Available Specification, November 2007, http://www.omg.org/spec/UML/2.1.2/Infrastructure/PDF/.

[UNICODE]

<u>The Unicode Standard</u>. The Unicode Consortium, Version 5.1.0, ISBN 0-321-48091-0, as updated from time to time by the publication of new versions. (See <u>http://www.unicode.org/unicode/standard/versions/</u> for the latest version and additional information on versions of the standard and of the Unicode Character Database).

[XML]

Extensible Markup Language (XML) 1.0 (Fifth Edition). Tim Bray, Jean Paoli, C. M. Sperberg-McQueen, Eve Maler, and François Yergeau, eds. W3C Recommendation, 26 November 2008, http://www.w3.org/TR/2008/REC-xml-20081126/. Latest version available as http://www.w3.org/TR/xml/.

[XML Schema Datatypes]

XML Schema Part 2: Datatypes Second Edition. Paul V. Biron, and Ashok Malhotra, eds. W3C Recommendation 28 October 2004, http://www.w3.org/

TR/2004/REC-xmlschema-2-20041028/. Latest version available as http://www.w3.org/TR/xmlschema-2/. This reference is to be considered a reference to XML Schema Definition Language (XSD) 1.1 Part 2: Datatypes upon its expected publication as a W3C Recommendation (see Section 2.3 in OWL 2 Conformance). The (non-normative) version of the XSD 1.1 document available at publication time is the <u>30 April 2009 Candidate Recommendation</u>.

16.2 Nonnormative References

[Description Logics]

The Description Logic Handbook: Theory, Implementation, and Applications, second edition. Franz Baader, Diego Calvanese, Deborah L. McGuinness, Daniele Nardi, and Peter F. Patel-Schneider, eds. Cambridge University Press, 2007. Also see the *Description Logics Home Page*.

[DL-Safe]

<u>Query Answering for OWL-DL with Rules</u>. Boris Motik, Ulrike Sattler and Rudi Studer. Journal of Web Semantics: Science, Services and Agents on the World Wide Web, 3(1):41–60, 2005.

[MIME Consistency]

Internet Media Type registration, consistency of use. Tim Bray, ed. W3C TAG Finding, 30 April 2004.

[MOF]

<u>Meta Object Facility (MOF) Core Specification, version 2.0</u>. Object Management Group, OMG Available Specification January 2006, http://www.omg.org/spec/MOF/2.0/PDF/.

[OWL 2 RDF Mapping]

<u>OWL 2 Web Ontology Language: Mapping to RDF Graphs</u> Peter F. Patel-Schneider, Boris Motik, eds. W3C Recommendation, 27 October 2009, <u>http://www.w3.org/TR/2009/REC-owl2-mapping-to-rdf-20091027/</u>. Latest version available at <u>http://www.w3.org/TR/owl2-mapping-to-rdf/</u>.

[OWL 2 Direct Semantics]

<u>OWL 2 Web Ontology Language: Direct Semantics</u> Boris Motik, Peter F. Patel-Schneider, Bernardo Cuenca Grau, eds. W3C Recommendation, 27 October 2009, <u>http://www.w3.org/TR/2009/REC-owl2-direct-semantics-20091027/</u>. Latest version available at <u>http://www.w3.org/TR/owl2-direct-semantics/</u>.

[OWL 2 RDF-Based Semantics]

<u>OWL 2 Web Ontology Language: RDF-Based Semantics</u> Michael Schneider, editor. W3C Recommendation, 27 October 2009, <u>http://www.w3.org/TR/2009/</u> <u>REC-owl2-rdf-based-semantics-20091027/</u>. Latest version available at <u>http://www.w3.org/TR/owl2-rdf-based-semantics/</u>.

[OWL 2 Conformance]

<u>OWL 2 Web Ontology Language: Conformance</u> Michael Smith, Ian Horrocks, Markus Krötzsch, Birte Glimm, eds. W3C Recommendation, 27 October 2009, <u>http://www.w3.org/TR/2009/REC-owl2-conformance-20091027/</u>. Latest version available at <u>http://www.w3.org/TR/owl2-conformance/</u>.

[OWL 2 XML Serialization]

<u>OWL 2 Web Ontology Language: XML Serialization</u> Boris Motik, Bijan Parsia, Peter F. Patel-Schneider, eds. W3C Recommendation, 27 October 2009,

<u>http://www.w3.org/TR/2009/REC-owl2-xml-serialization-20091027/</u>. Latest version available at <u>http://www.w3.org/TR/owl2-xml-serialization/</u>.

[RDF Syntax]

<u>RDF/XML Syntax Specification (Revised)</u>. Dave Beckett, ed. W3C Recommendation, 10 February 2004, http://www.w3.org/TR/2004/REC-rdfsyntax-grammar-20040210/. Latest version available as http://www.w3.org/ TR/rdf-syntax-grammar/.

[Register MIME]

Register an Internet Media Type for a W3C Spec. Philippe Le Hégaret, ed. W3C Guidebook.

[RFC 3986]

<u>RFC 3986: Uniform Resource Identifier (URI): Generic Syntax</u>. T. Berners-Lee, R. Fielding, and L. Masinter. IETF, January 2005, http://www.ietf.org/rfc/ rfc3986.txt

[SROIQ]

<u>The Even More Irresistible SROIQ</u>. Ian Horrocks, Oliver Kutz, and Uli Sattler. In Proc. of the 10th Int. Conf. on Principles of Knowledge Representation and Reasoning (KR 2006). AAAI Press, 2006.

[UNISEC]

<u>Unicode Security Considerations</u>. Mark Davis and Michel Suignard. Unicode technical report 36, 23 July 2008, http://www.unicode.org/reports/tr36/tr36-7.html. Latest version available as http://www.unicode.org/reports/tr36/.

[XML Namespaces]

<u>Namespaces in XML 1.0 (Second Edition)</u>. Tim Bray, Dave Hollander, Andrew Layman, and Richard Tobin, eds. W3C Recommendation, 16 August 2006, http://www.w3.org/TR/2006/REC-xml-names-20060816/. Latest version available as http://www.w3.org/TR/REC-xml-names/.